Honeywell

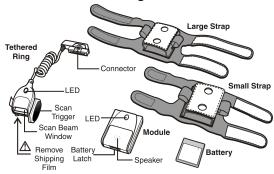
Bluetooth Ring Scanner

Wearable Module

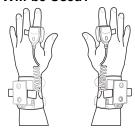
Quick Start Guide



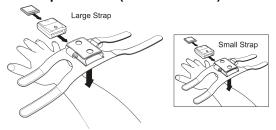
Parts Included in Package



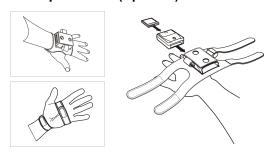
Which Hand Will be Used?



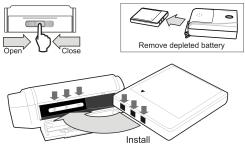
Wear Strap on Wrist (Recommended)



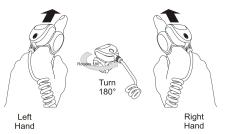
Wear Strap on Hand (Optional)



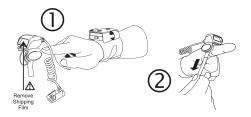
Remove or Install Battery



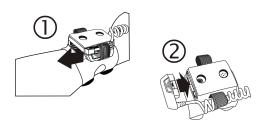
Trigger Rotation



Secure Ring on Finger

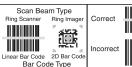


Connect Ring to Module



How to Scan a Barcode





Important

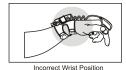
To pair the Bluetooth Ring Scanner module with the host device, look for the linear bar code label on the host device that starts with LnkB. Scan the LnkB bar code with the ring scanner or ring imager.





Wrist Position When Scanning







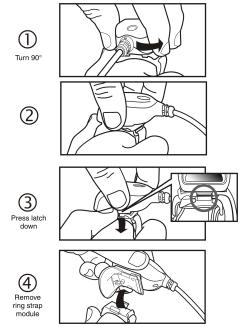
Battery Multi-Charger



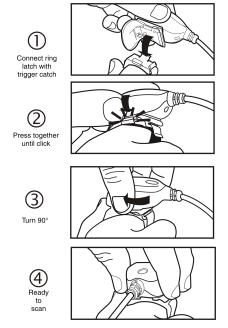
Battery Single Charger



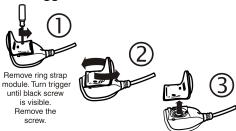
Remove Ring Strap Module



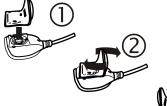
Replace Ring Strap Module



Remove Trigger



Replace Trigger



Insert and tighten the screw. Replace ring strap module.



Disclaimer

Honeywell International Inc. ("HII") reserves the right to make changes in specifications and other information contained in this document without prior notice, and the reader should in all cases consult HII to determine whether any such changes have been made. The information in this publication does not represent a commitment on the part of HII.

HII shall not be liable for technical or editorial errors or omissions contained herein; nor for incidental or consequential damages resulting from the furnishing, performance, or use of this material.

This document contains proprietary information that is protected by copyright. All rights are reserved.

© 2008-2012 Honeywell International Inc. All rights reserved.

Other product names or marks mentioned in this document may be trademarks or registered trademarks of other companies and are the property of their respective owners.

Web Address: www.honeywellaidc.com

Patents

For patent information, please refer to www.honeywellaidc.com/patents.

Technical Assistance

Contact information for technical support, product service, and repair can be found at www.honeywellaidc.com.

Limited Warranty

Refer to www.honeywellaidc.com/warranty_information for your product's warranty information.

User Documentation

To download the Bluetooth Ring Scanner user documentation go to www.honeywellaidc.com.