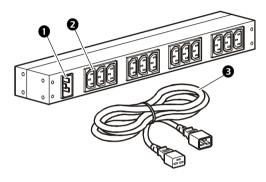


## Rack Power Distribution Unit—AP9565

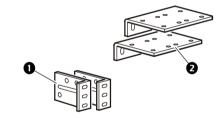
#### Description

APC's AP9565 is a 16-amp Rack Power Distribution Unit (PDU) that provides 100- to 240-volt power to rack-mounted equipment.



- IEC 320 C20 power inlet
- **2** 12 IEC 320 C13 outlets
- **3** IEC 320 C19 to IEC 320 C20 power cord

Mounting brackets



- Brackets for horizontal mounting
- **2** Brackets for vertical mounting



Each PDU is packaged with two different sets of mounting brackets (for horizontal and vertical mounting). Choose your mounting orientation and attach the appropriate brackets to the PDU. Read the following information before installing or operating your APC Rack Power Distribution Unit (PDU):

- This PDU is intended for indoor use only.
- Do not install this PDU where excessive moisture or heat is present.
- Never install any wiring, equipment, or PDUs during a lightning storm.
- Plug this PDU into a three-wire, grounded power outlet only. The power outlet must be connected to appropriate branch circuit/ mains protection (fuse or circuit breaker). Connection to any other type of power outlet may result in a shock hazard.
- Use only the supplied brackets for mounting.
- Do not work alone under hazardous conditions.
- Check that the power cord, plug, and socket are in good condition.
- Disconnect the PDU from the power outlet before you install or connect equipment to reduce the risk of electric shock when you cannot verify grounding. Reconnect the PDU to the power outlet only after you make all connections.
- Use a protective earth connector with equipment. This type of connector carries the leakage current from the load devices (computer equipment). Do not exceed a total leakage current of 3.5 mA.



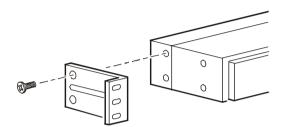
Risk of electrical shock. Use only the supplied hardware to attach the mounting brackets.

### Installation

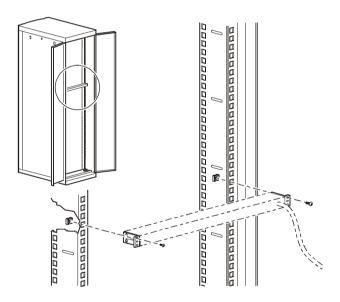
Horizontal mounting

To mount the Rack PDU horizontally in any standard 19-inch EIA-310 rack or enclosure:

1. Attach the horizontal-mounting brackets to the PDU.



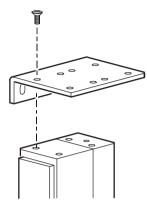
2. Install the PDU using hardware included with your rack or enclosure. The PDU will occupy one U-space.



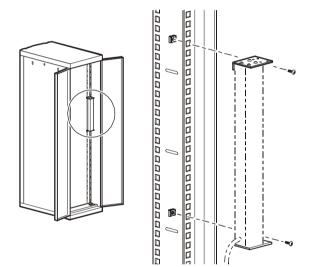
### Vertical mounting

To mount the Rack PDU vertically in any standard EIA-310 rack or enclosure:

1. Attach the vertical-mounting brackets to the PDU.



2. Install the PDU on a vertical mounting rail in your rack or enclosure.



# Specifications

#### AP9565

| Electrical                                    |   |  |
|---|---|--|
| Nominal input voltage                         | 100–240 V   |  |
| Input frequency                               | 50/60 Hz  |  |
| Input connector                               | IEC 320 C20 inlet   |  |
| Output connectors                             | 12 IEC 320 C13 outlets  |  |
| Maximum total current draw                    | 16 A @ 100–240 V (UL)<br>12 A @ 100–240 V (cUL)<br>16 A @ 220–240 V (VDE) |  |
| Physical                                      |   |  |
| Size [h×w×d]                                  | 1.75×17.60×2.25 in<br>(4.45×44.70×5.72 cm)                                |  |
| Shipping size [h×w×d]                         | 2.75 ×18.25 × 9.00 in<br>(7.00 × 46.35 × 22.86 cm)                        |  |
| Weight  | 4.5 lb (2.0 kg)   |  |
| Shipping weight                               | 8.0 lb (3.6 kg)   |  |
| Environmental                                 |   |  |
| Elevation (above MSL)<br>Operating<br>Storage | 0-10 000 ft (0-3000 m)<br>0-50 000 ft (0-15 000 m)                        |  |
| Temperature<br>Operating<br>Storage           | 0 to 45° C (32 to 115° F)<br>-25 to 65° C (-13 to 149° F)                 |  |
| Humidity<br>Operating<br>Storage              | 0–95% RH Non-condensing<br>0–95% RH Non-condensing                        |  |
| Approvals                                     |   |  |
| Safety verification                           | UL, cUL , VDE, CE   |  |

# Warranty and Service

| Limited warranty     | APC warrants the PDU to be free from defects in materials and<br>workmanship for a period of two years from the date of purchase. Its<br>obligation under this warranty is limited to repairing or replacing, at its<br>own sole option, any such defective products. This warranty does not<br>apply to equipment that has been damaged by accident, negligence, or<br>misapplication or has been altered or modified in any way. This<br>warranty applies only to the original purchaser. |  |
|----------------------|---|--|
| Warranty limitations | <b>Except as provided herein, APC makes no warranties, express of implied, including warranties of merchantability and fitness for particular purpose.</b> Some jurisdictions do not permit limitation or exclusion of implied warranties; therefore, the aforesaid limitation(s exclusion(s) may not apply to the purchaser.   |  |
|                      | Except as provided above, in no event will APC be liable for direct,<br>indirect, special, incidental, or consequential damages arising out of<br>the use of this product, even if advised of the possibility of such<br>damage.  |  |
|                      | Specifically, APC is not liable for any costs, such as lost profits or<br>revenue, loss of equipment, loss of use of equipment, loss of software,<br>loss of data, costs of substitutes, claims by third parties, or otherwise.<br>This warranty gives you specific legal rights and you may also have<br>other rights, which vary according to jurisdiction.   |  |
| Obtaining service    | To obtain support for problems with your PDU:   |  |
|                      | 1. Note the serial number and date of purchase. The serial number is located on the bottom of the PDU.  |  |
|                      | 2. Contact Customer Support at a phone number located on the back cover of this manual. A technician will try to help you solve the problem by phone.   |  |
|                      | 3. If you must return the product, the technician will give you a return material authorization (RMA) number. If the warranty expired, you will be charged for repair or replacement.   |  |
|                      | <ol> <li>Pack the unit carefully. The warranty does not cover damage<br/>sustained in transit. Enclose a letter with your name, address, RMA<br/>number and daytime phone number; a copy of the sales receipt;<br/>and a check as payment, if applicable.</li> </ol>  |  |
|                      | 5. Mark the RMA number clearly on the outside of the shipping carton.   |  |
|                      | 6. Ship by insured, prepaid carrier to the address provided by the Customer Support technician.   |  |

## **Life-Support Policy**

| General policy                      | <ul> <li>American Power Conversion (APC) does not recommend the use of any of its products in the following situations:</li> <li>In life-support applications where failure or malfunction of the APC product can be reasonably expected to cause failure of the</li> </ul>  |
|-------------------------------------|--|
|                                     | <ul><li>In direct patient care.</li></ul>  |
|                                     | APC will not knowingly sell its products for use in such applications<br>unless it receives in writing assurances satisfactory to APC that (a) the<br>risks of injury or damage have been minimized, (b) the customer<br>assumes all such risks, and (c) the liability of American Power<br>Conversion is adequately protected under the circumstances.  |
| Examples of life-support<br>devices | The term <i>life-support device</i> includes but is not limited to neonatal oxygen analyzers, nerve stimulators (whether used for anesthesia, pain relief, or other purposes), autotransfusion devices, blood pumps, defibrillators, arrhythmia detectors and alarms, pacemakers, hemodialysis systems, peritoneal dialysis systems, neonatal ventilator incubators, ventilators (for adults and infants), anesthesia ventilators, infusion pumps, and any other devices designated as "critical" by the U.S. FDA. |
|                                     | Hospital-grade wiring devices and leakage current protection may be<br>ordered as options on many APC UPS systems. APC does not claim that<br>units with these modifications are certified or listed as hospital-grade by<br>APC or any other organization. Therefore these units do not meet the<br>requirements for use in direct patient care.  |



### **APC Worldwide Customer Support**

Customer support for this or any other APC product is available at no charge in any of the following ways:

- Visit the APC Web site to access documents in the APC Knowledge Base and to submit customer support requests.
  - www.apc.com (Corporate Headquarters)
    - Connect to localized APC Web sites for specific countries, each of which provides customer support information.
  - www.apc.com/support/
    - Global support searching APC Knowledge Base and using e-support.
- Contact an APC Customer Support center by telephone or e-mail.
  - Regional centers:

| Direct InfraStruXure Customer Support<br>Line | (1)(877)537-0607 (toll free)   |
|---|--------------------------------|
| APC headquarters U.S., Canada                 | (1)(800)800-4272 (toll free)   |
| Latin America                                 | (1)(401)789-5735 (USA)         |
| Europe, Middle East, Africa                   | (353)(91)702000 (Ireland)      |
| Japan   | (0) 3 5 4 3 4 - 20 2 1         |
| Australia, New Zealand, South Pacific area    | (61) (2) 9955 9366 (Australia) |

- Local, country-specific centers: go to www.apc.com/support/contact for contact information.

Contact the APC representative or other distributor from whom you purchased your APC product for information on how to obtain local customer support.

Entire contents copyright © 2004 American Power Conversion. All rights reserved. Reproduction in whole or in part without permission is prohibited. APC, the APC logo, InfraStruXure, and NetShelter are trademarks of American Power Conversion Corporation and may be registered in some jurisdictions. All other trademarks, product names, and corporate names are the property of their respective owners and are used for informational purposes only.

990-1536B-001



02/2004