SAMSUNG Galaxy Buds+

Quick Start Guide

What's in the box


- · Earbuds (L/R)
- · Charging case
- Wingtips (S/M/L)
- · Ear tips (S/M/L)
- · USB cable
- · Quick Start Guide

Charge your device





port



The earbuds and the charging case are charged simultaneously





You can also charge the earbuds and charging case simultaneously using a wireless charger.

Use only Samsung-approved charging devices and accessories. Using other accessories may void your warranty and may cause damage.

Samsung Electronics America, Inc.

85 Challenger Road Ridaefield Park, New

Ridgefield Park, New Jersey 07660 Phone: 1-800-SAMSUNG (726-7864) Internet: www.samsung.com

©2020 Samsung Electronics America, Inc.

Samsung, Samsung Galaxy, Samsung Health, and Galaxy Wearable are all trademarks of Samsung Electronics Co., Ltd.

Other marks are the property of their respective owners.

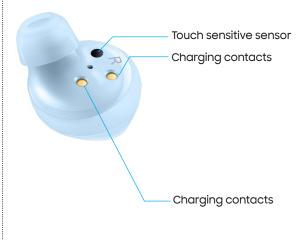
Screen images are simulated. Appearance of device may vary.

Charger case Indicators

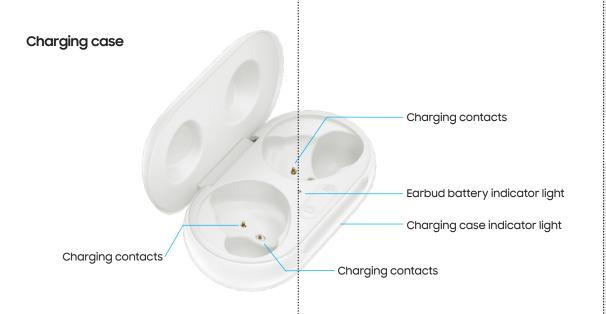
- Green Fully charged or above 60% battery
- Yellow Between 30% and 60% battery
- Red Charging or below 30% battery
- Flashing Red Charging disabled or error due to abnormal temperatures or low battery











Gestures





Double Tap

Answer/End a call Switch between



Triple Tap Music



Touch & Hold Digital assistant Launch Bixby or Google

Music

Launch supported music apps

Calls Reject a call Mute/Unmute End a 3-way call

Download

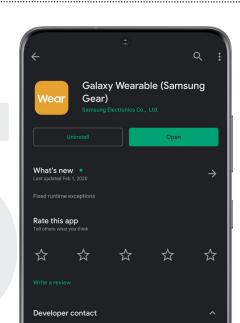
Galaxy Wearable app

To connect your earbuds and smartphone, install the Galaxy Wearable (Android devices) or Galaxy Buds+ (iOS devices) app 🚾.

Download the Galaxy Wearable app from the Galaxy Store, Playstore or the App store.

Use the app to view the connection status, and various setting options.

Compatible with smartphones and tablet running Android 5.0 or higher and with more than 1.5GB of RAM. Also compatible with iPhone7 or later models running iOS 10 or higher.



Connect

Connect to your Samsung device

Open the charging case to enter Bluetooth pairing mode.

Note: Press the left and right touchpads at the same time to manually enter Bluetooth pairing mode.

A pop-up window displays on your mobile device > tap Connect and follow the prompts.

You can download the Galaxy Wearable app only on mobile devices running Android operating system 5.0 (API 21), or later, and with 1.5 GB of RAM or more.



