SAMSUNG Galaxy S20 FE 5G

Samsung Care

Samsung Premium Care

Pick the time and place and a team member will meet you to set up, troubleshoot, repair, or replace your product.

Visit Samsung.com/us/support/premium-care to enroll.

Get to know your product

Visit Samsung.com/us/support or download the Samsung Members app





Contact us

Questions?

Visit us.community.samsung.com

Get Support

Call 1.800.SAMSUNG

Service locations

Find a service location near you at Samsung.com/us/support/service/locations

Learn more







About your phone



U.S. Cellular Customer Care 1.888.944.9400

©2020 Samsung Electronics America, Inc.Samsung and Galaxy S are both trademarks of Samsung Electronics Co., Ltd. Other company and product names mentioned herein may be trademarks of their respective owners. Screen images simulated. Appearance of phone may vary. Images shown are for reference only.

Quick Reference Guide



Samsung account

Get the most out of your phone, by setting up your Samsung account.

You can sign in to an existing Samsung account, create an account, or sign up with an existing Google account.

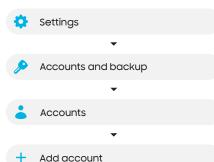
Once your account is set up, you can

- Use Samsung Pay
- Schedule repairs
- Back up your phone
- Restore your phone and more

Samsung account

Samsung.com/us/support/account

For more information



Switching made simple

Whether you are coming from an iOS or Android platform, you can easily transfer your data with Smart Switch.

Back up your old phone

Back up your old phone using your favorite back-up app.

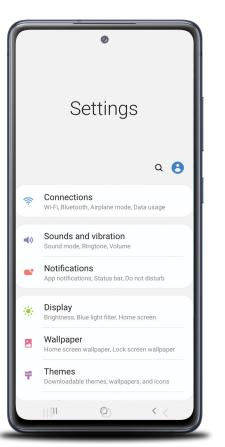
Samsung Smart Switch

- From your new Galaxy device, tap Settings > Accounts and backup > Smart Switch.
- 2. Tap Receive data.
- 3. Select your old device type.
- Tap Cable (Android) or Wireless (Android and iOS) and follow the prompts to connect your phones.

For more information Samsung.com/us/smart-switch

Customize


 $\label{thm:condition} \mbox{Tap {\bf Settings}} \mbox{ to personalize your phone}.$



Essential apps



Introducing a better way to pay.



Say goodbye to forgotten passwords.

Google Duo

Simple, high quality video calling for smartphones, tablets, computers and smart displays.



Store and back up your photos and videos automatically to your Google Account with Google Photos™.

△ Google Drive

Store, share and access your files from any device.

For more information

Google Duo: duo.google.com Google Photos: support.google.com/photos Google Drive: support.google.com/drive



Emergency alerts

As a safety precaution, local government send alerts to phones in case of an emergency situations. You can customize this feature.

- From the home screen, swipe up for apps.
- 2. Tap Messages > Options > Settings > Emergency alert settings.
- 3. Tap **Emergency alerts** to turn alerts on/off.
- 4. You can also customize other features.