# SAMSUNG Galaxy Note20 5G Galaxy Note20 Ultra 5G

# Setting up your phone

Your device SIM card may be pre-installed.

#### Install your SIM card

- Insert the SIM ejector pin into the hole on the card tray.
- 2. Pull out the card tray.
- 3. Insert the Nano SIM card in the tray.

#### Note20 5G



#### Note 20 Ultra 5G



4. Insert the card tray back into the slot.

# About your phone



# Quick Reference Guide

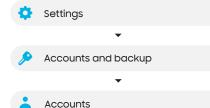
# Samsung account

Get the most out of your phone by setting up your Samsung account.

You can sign in to an existing Samsung account, create an account, or sign up with an existing Google account.

Once your account is setup, you can

- Use Samsung Pay
- Schedule repairs
- Back up your phone
- Restore your phone and more



Add account

Samsung account

# For more information

Samsung.com/us/support/account

# Switching made simple

Whether you are coming from an iOS or Android platform, you can easily transfer vour data with Smart Switch.

#### Back up your old phone

Back up your old phone using your favorite back-up app.

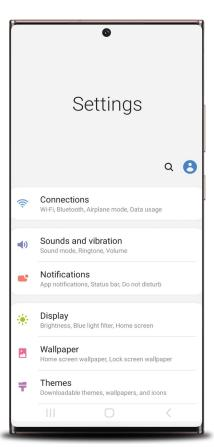
#### Samsung Smart Switch

- From your new Galaxy device, tap Settings > Accounts and backup > Smart Switch
- 2. Tap Receive data.
- 3. Select your old device type.
- 4. Tap Cable (Android) or Wireless (Android and iOS) and follow the prompts to connect your phones.

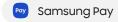
#### For more information Samsung.com/us/smart-switch

### Customize

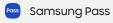
Tap Settings to personalize your phone.



# **Essential apps**



Introducing a better way to pay.



Say goodbye to forgotten passwords.

Google Duo

Simple, high quality video calling for smartphones, tablets, computers and smart displays.

Google Photos

Store and back up your photos and videos automatically to your Google Account with Google Photos™.

Google Drive

Store, share and access your files from any device.

#### For more information

Google Duo: duo.google.com Google Photos: support.google.com/photos Google Drive: support.google.com/drive

# Samsung Care

#### Get to know your product

Visit Samsung.com/us/support or download the Samsung Members app





#### Contact us

Questions?

Visit us.community.samsung.com

Get Support

Call 1.800.SAMSUNG

Service locations

Find a service location near you at Samsung.com/us/support/service/locations

#### Learn more





Tips and help

5G: Devices operating on a nationwide 5G network currently use multiband dual connectivity; and receive service via both 4G LTE network and 5G network to support their connectivity. Dual connectivity could result in instances where the phone's network indicator shows "5G" in a 5G coverage area, but the device is connected to the 4G LTE.

©2020 Samsung Electronics America, Inc.Samsung and Galaxy Note are both trademarks of Samsung Electronics Co., Ltd. Other company and product names mentioned herein may be trademarks of their respective owners. Screen images simulated. Appearance of phone may vary. Images shown are for reference only.