QuickSpecs

Overview

HP ProDesk 600 G5 Desktop Mini Business PC

111							1115
	PRODESK	~ () 55%-	55-5- f	A 🔴 A		U
) (2)	(3)	(4) (5	6 (7	7)

- 1. USB 3.1 Gen 2 Type-C[™] port (charge support up to 5V/3A)
- 2. USB 3.1 Gen 2 port
- 3. USB 3.1 Gen 1 (charge support up to 5V/1.5A)
- 4. Headphone Jack

<u>Not Shown</u>

(3) M.2 (1 as M.2 2230 socket for WLAN/BT and 2 as M.2 2280/2230 socket for storage)

(1) 2.5" internal storage drive bay¹

1. 2.5" SATA storage drive cannot be installed if 2nd M.2 is configured

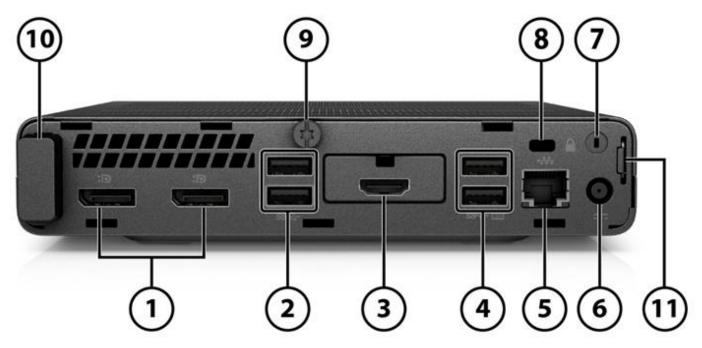
- 5. Universal Audio Jack with CTIA headset support
- 6. Hard drive activity light
- 7. Dual-state power button



QuickSpecs

Overview

HP ProDesk 600 G5 Desktop Mini Business PC




- 1. (2) Dual-Mode DisplayPort[™] 1.2 (DP++)
- 2. (2) USB 3.1 Gen 2 port
- Configurable I/O Port (Choice of Serial, DisplayPort[™] 1.2, HDMI[™] 2.0, VGA, USB Type-C[™] with DisplayPort[™] Output, USB Type-C[™] with DisplayPort[™] Output and powered up to 100W via USB Type-C[™] Power Delivery)
- 4. (2) USB 3.1 Gen 1 port (Supporting wake from S4/S5 with keyboard/mouse connected and enabled in BIOS)
- 5. RJ45 network connector
- 1. Must be configured at time of purchase

- 6. Power connector
- 7. External WLAN antenna opening¹
- 8. Standard lock slot (10 mm)
- 9. Cover release thumbscrew
- 10. Internal WLAN antenna cover
- 11. Padlock loop



QuickSpecs



<u>Not Shown</u>

(1) PCI Express x16

(1) PCI Express x4

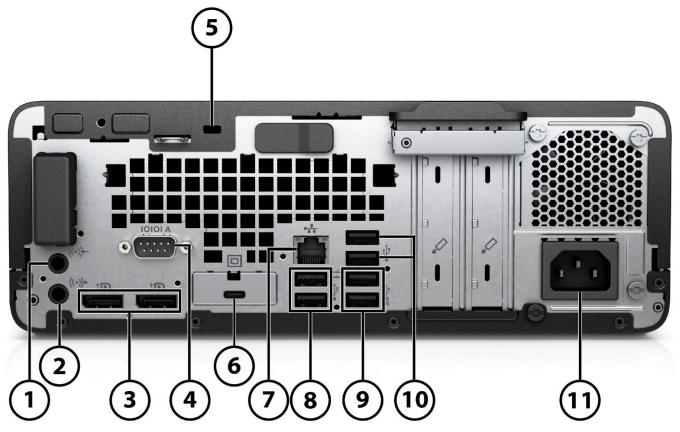
(2) M.2 (1 as M.2 2230 socket for WLAN/BT and 1 as M.2 2280/2230 socket for storage)

h p

QuickSpecs

Overview

HP ProDesk 600 G5 Small Form Factor Business PC



- 1. Audio-in connector
- 2. Audio-out connector
- 3. (2) Dual-Mode DisplayPort[™] 1.2 (DP++)
- 4. (1) Serial port (optional)
- 5. Standard lock slot

<u>Not Shown</u>

Port

Optional PS/2 & serial port card (connected with PCA via flyer cable)

Optional parallel port*

Optional 4 serial port PCIe card*

- 6. (1) Configurable I/O Port (Choice of DisplayPort[™] 1.2, HDMI[™] 2.0, VGA, USB Type-C[™] with DisplayPort[™] Output)
- 7. RJ-45 (network) jack
- 8. (2) USB2.0 ports supporting wakening from S4/S5 with keyboard/mouse connected)
- 9. (2) USB 3.1 Gen 2 port
- 10. (2) USB 3.1 Gen 1 port
- 11. Power cord connector

Bay

(1) 9.5mm internal optical drive bay

(1) 3.5" internal storage drive bay or (2) 2.5"** internal storage drive bays

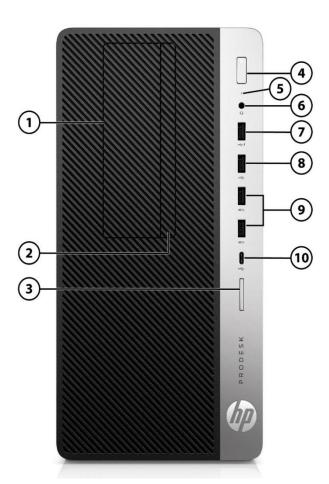
*Each of the legacy port options would occupy one rear slot

**SFF can be configured with either (1) 3.5" or (2) 2.5" internal storage drive (2.5-inch drive needs adapter that can only be purchased when configuring the PC from factory with a 2.5" drive)



QuickSpecs

HP ProDesk 600 G5 Microtower Business PC



- 1. 5.25-inch drive bay (behind bezel)
- 2. Slim optical drive (optional)
- 3. SD card 4.0 reader (optional)
- 4. Dual-state power button
- 5. Hard drive activity light
- 6. Universal Audio Jack with CTIA headset support

<u>Not Shown</u>

(2) PCI Express x16 (one wired as an x4)

(2) PCI Express x1¹


(2) M.2 (1 as M.2 2230 socket for WLAN/BT and 1 as M.2 2280/2230 socket for storage)

1. On certain models, it would be (1) PCI Express x1 and (1) PCI x1

- 7. (1) USB 2.0 port (charge support up to 5V/1.5A)
- 8. (1) USB 2.0 port
- 9. (2) USB 3.1 Gen 2 port
- 10. (1) USB 3.1 Gen 2 Type-C[™] port (charge support up to 5V/3A)



QuickSpecs



HP ProDesk 600 G5 Microtower Business PC

- 1. Audio-out connector
- 2. (2) Dual-Mode DisplayPort[™] 1.2 (DP++)
- (1) Configurable I/O Port (Choice of DisplayPort[™] 1.2, HDMI[™] 2.0, VGA, USB Type-C[™] with DisplayPort[™] Output)
- 4. (2) USB2.0 ports
- 5. (2) USB 3.1 Gen 2 port

<u>Not Shown</u>

Port

Optional PS/2 & serial port card* (connected with PCA via flyer cable) Optional parallel port* Optional 4 serial port PCIe card*

*Each of the legacy port options would occupy one rear slot

- 6. (2) USB 3.1 Gen 1 port, and supporting wakening from S4/S5 with keyboard/mouse connected)
- 7. Standard lock slot
- 8. RJ-45 (network) jack
- 9. (1) Serial port (optional)
- 10. Power cord connector
- 11. Audio-in connector


Bay

(1) 5.25" internal half-height drive bay or (2) 2.5" internal storage drive bays
(1) 3.5" internal storage drive bay

(1) 9.5mm internal optical drive bay



QuickSpecs



HP ProOne 600 G5 21.5" All-in-One Business PC (Touch & Non-Touch)

QuickSpecs

Overview





- 1. Optical disc drive (optional)
- 2. SD media card reader
- USB 2.0 or 3.1 Gen 2 Type-C[™] port¹ (charge support up to 5V/3A)
- 4. USB 3.1 Gen 1 or Gen 2 charging port¹ (charge support up to 5V/1.5A)
- 5. USB 3.1 Gen 1 or Gen 2 port¹

- 6. Universal Audio Jack with CTIA headset support
- 7. (2) USB 3.1 Gen 1 port (Supporting wake from S4/S5 with keyboard/mouse connected and enabled in BIOS)
- 8. Dual-Mode DisplayPort[™] 1.2 (DP++)
- 9. RJ45 network connector
- 10. Power connector
- 11. Configurable I/O Port (Choice of DisplayPort[™] 1.2, HDMI[™] 2.0 or Serial)

1. Upgradeable to USB 3.1 Gen 2 port if configured with additional video port and/or Intel® vPro™



AT A GLANCE

- Choice of four form factors: Microtower, Small Form Factor, Desktop Mini, and All-in-One
- HP developed and engineered UEFI V2.6 BIOS supporting security, manageability and software image stability
- Latest Intel[®] 300 Series chipsets supporting latest Intel[®] 9th Generation Core[™] processors¹, featuring integrated Intel[®] UHD Graphics and optional Intel[®] vPro[™] Technology (vPro[™] is optional and requires factory configuration, available with Core i5, Core i7 and Core i9 processors only)⁵
- Processor support up to 65W for MT/SFF/AiO and up to 35W for Desktop Mini
- Intel[®] Optane memory available as optional feature
- Choice of Windows 10 Professional, Windows 10 Home, and FreeDOS
- Integrated 10/100/1000 Ethernet Controller, with optional 802.11ac Wi-Fi and/or Bluetooth[®] 5.0
- Up to 128 GB of DDR4 Synchronous Dynamic Random Access Memory (SDRAM) on MT and SFF, and up to 64 GB on DM and AiO
- Support for up to three video outputs via two standard video connectors and an optional third video port connector which provides the following choices: DisplayPort[™] 1.2, HDMI[™] 2.0, VGA, or USB Type-C[™] with DisplayPort[™] Output on MT/SFF/DM
- Reduce clutter on DM with single cable connection for power and video through USB-C[™] enabled displays with the optional USB-C[™] with Power Delivery support configurable I/O card; reduce desktop footprint with the DM mounted behind a USB-C[™] enabled display or enable a "All-in-One" experience by docking into HP Mini-in-One 24 Display
- Multiple data drives setup in a RAID array
- Optional Serial port available on all form factors
- Optimized chassis design for SFF enabling dual 2.5" internal storage drives
- Configurable 400W PSU with VR ready² discrete graphics on MT
- Stylish micro-edge display bezel on All-in-One
- Trusted Platform Module (TPM) 2.0³
- HP SureStart Gen5
- HP BIOSphere Gen5
- HP Client Security Manager Gen5
- HP Sure Click
- HP Manageability Integration Kit Gen3
- HP Image Assistant Gen4
- HP Support Assistant
- High efficiency energy saving power supply
- ENERGY STAR[®] certified. EPEAT [®] 2019 registered where applicable. EPEAT [®] registration varies by country. See http://www.epeat.net for registration status by country.⁶
- Optimized for Skype[®] for Business for All-in-One
- Low halogen⁴
- Dust filter available for MT/SFF/DM
- Protected by HP Services, including limited warranties up to 3-3-3 (terms and conditions vary by country; certain
 restrictions and exclusions apply); Care Packs available with up to 5 years Next Business Day Onsite Hardware Support
- Compliance with CE (Class B) / FCC (Class B) / UL (UL609501) / CSA (CSA C22.2 No.60950-1-07) / ICES-003 / CCC / VCCI (Class B) / KCC (Class B)

1. Multi core is designed to improve performance of certain software products. Not all customers or software applications will necessarily benefit from use of this technology. Performance and clock frequency will vary depending on application workload and your hardware and software configurations. Intel's numbering, branding and/or naming is not a measurement of higher performance

2. VR-ready as optional feature, requires specific configuration for support

3. In some scenarios, machines pre-configured with Windows OS might ship with TPM turned off

4 External power supplies, power cords, cables and peripherals are not low halogen. Service parts obtained after purchase may not be low halogen.

Some functionality of vPro technology, such as Intel Active management technology and Intel Virtualization technology, requires additional 3rd party software in order to run. Availability of future "virtual appliances" applications for Intel vPro technology is dependant on 3rd party software providers. Compatibility of this generation of Intel vPro technology-based hardware with with future "virtual appliances" is yet to be determined.
 Based on US EPEAT[®] registration according to IEEE 1680.1-2018 EPEAT[®]. Status varies by country. Visit http://www.epeat.net for more information.



NOTE: See important legal disclosures for all listed specs in their respective features sections.

PRODUCT NAME

HP ProDesk 600 G5 Desktop Mini Business PC HP ProDesk 600 G5 Small Form Factor Business PC HP ProDesk 600 G5 Microtower Business PC HP ProOne 600 G5 21.5-inch All-in-One Business PC

OPERATING SYSTEM

Preinstalled	Windows [®] 10 Pro 64 ⁻ HP recommends Windows 10 Pro ¹ Windows [®] 10 Pro 64 (National Academic License) ^{1,2} Windows [®] 10 Home 64 ¹ Windows [®] 10 Home Single Language 64 ¹ FreeDOS
Web Support	Windows® 10 Enterprise 64 (Web Support) ¹

1. Not all features are available in all editions or versions of Windows. Systems may require upgraded and/or separately purchased hardware, drivers, software or BIOS update to take full advantage of Windows functionality. Windows 10 is automatically updated, which is always enabled. ISP fees may apply and additional requirements may apply over time for updates. See http://www.windows.com/.

2. Some devices for academic use will automatically be updated to Windows 10 Pro Education with the Windows 10 Anniversary Update. Features vary; see https://aka.ms/ProEducation for Windows 10 Pro Education feature information.

NOTE: Your product does not support Windows 8 or Windows 7. In accordance with Microsoft's support policy, HP does not support the Windows[®] 8 or Windows 7 operating system on products configured with Intel and AMD 7th generation and forward processors or provide any Windows[®] 8 or Windows 7 drivers on http://www.support.hp.com

CHIPSET

	<u>DM</u>	<u>SFF</u>	<u>MT</u>	<u>Ai0</u>
Intel® Q370	X	X	X	X



PROCESSORS

Intel® 9 th Generation Core™ Processors	DM	<u>SFF</u>	<u>MT</u>	AiO
Intel® Core™ i9-9900 Processor ¹ 65W 3.1 GHz base frequency Up to 5.0 GHz max. turbo frequency with Intel® Turbo Boost Technology ³ 16 MB cache, 8 cores, 16 threads Intel® UHD Graphics 630 Supports DDR4 memory up to 2666 MT/s data rate Supports Intel® vPro™ Technology and Intel® Stable Image Platform Program (SIPP) ⁴		X	x	X
Intel® Core™ i9-9900T Processor ¹ 35W 2.1 GHz base frequency Up to 4.4 GHz max. turbo frequency with Intel® Turbo Boost Technology ³ 16 MB cache, 8 cores, 16 threads Intel® UHD Graphics 630 Supports DDR4 memory up to 2666 MT/s data rate Supports Intel® vPro™ Technology and Intel® Stable Image Platform Program (SIPP) ⁴	x			x
Intel [®] Core [™] i7-9700 Processor ¹ 65W 3.0 GHz base frequency Up to 4.7 GHz max. turbo frequency with Intel [®] Turbo Boost Technology ³ 12 MB cache, 8 cores, 8 threads Intel [®] UHD Graphics 630 Supports DDR4 memory up to 2666 MT/s data rate Supports Intel [®] vPro [™] Technology and Intel [®] Stable Image Platform Program (SIPP) ⁴		x	x	x
Intel [®] Core [™] i7-9700T Processor ¹ 35W 2.0 GHz base frequency Up to 4.3 GHz max. turbo frequency with Intel [®] Turbo Boost Technology ³ 12 MB cache, 8 cores, 8 threads Intel [®] UHD Graphics 630 Supports DDR4 memory up to 2666 MT/s data rate Supports Intel [®] vPro [™] Technology and Intel [®] Stable Image Platform Program (SIPP) ⁴	x			x

	<u>DM</u>	<u>SFF</u>	<u>MT</u>	<u>Ai0</u>
Intel® Core™ i5-9600 Processor ¹ 65W 3.1 GHz base frequency Up to 4.6 GHz max. turbo frequency with Intel® Turbo Boost Technology ³ 9 MB cache, 6 cores, 6 threads Intel® UHD Graphics 630 Supports DDR4 memory up to 2666 MT/s data rate Supports Intel® vPro™ Technology and Intel® Stable Image Platform Program (SIPP) ⁴		x	x	x
Intel [®] Core [™] i5-9600T Processor ¹ 35W 2.3 GHz base frequency Up to 3.9 GHz max. turbo frequency with Intel [®] Turbo Boost Technology ³ 9 MB cache, 6 cores, 6 threads Intel [®] UHD Graphics 630 Supports DDR4 memory up to 2666 MT/s data rate Supports Intel [®] vPro [™] Technology and Intel [®] Stable Image Platform Program (SIPP) ⁴	x			x
Intel® Core™ i5-9500 Processor ¹ 65W 3.0 GHz base frequency Up to 4.4 GHz max. turbo frequency with Intel® Turbo Boost Technology ³ 9 MB cache, 6 cores, 6 threads Intel® UHD Graphics 630 Supports DDR4 memory up to 2666 MT/s data rate Supports Intel® vPro™ Technology and Intel® Stable Image Platform Program (SIPP) ⁴		x	x	x
Intel® Core™ i5-9500T Processor ¹ 35W 2.2 GHz base frequency Up to 3.7 GHz max. turbo frequency with Intel® Turbo Boost Technology ³ 9 MB cache, 6 cores, 6 threads Intel® UHD Graphics 630 Supports DDR4 memory up to 2666 MT/s data rate Supports Intel® vPro™ Technology and Intel® Stable Image Platform Program (SIPP) ⁴	X			x

Intel® Core™ i5 9400 processor ¹ 65W 2.9 GHz base Frequency Up to 4.1 GHz max. turbo frequency with Intel® Turbo Boost Technology ³ 9 MB cache, 6 cores, 6 threads Intel® UHD Graphics 630 Supports DDR4 memory up to 2666 MT/s data rate		x	x	x
Intel® Core™ i5 9400T processor ¹ 35W 1.8 GHz base Frequency Up to 3.4 GHz max. turbo frequency with Intel® Turbo Boost Technology ³ 9 MB cache, 6 cores, 6 threads Intel® UHD Graphics 630 Supports DDR4 memory up to 2666 MT/s data rate	x			x
Intel [®] Core [™] i3-9300 Processor ¹ 62W 3.7 GHz base frequency Up to 4.3 GHz max. turbo frequency with Intel [®] Turbo Boost Technology ³ 8 MB cache, 4 cores, 4 threads Intel [®] UHD Graphics 630 Supports DDR4 memory up to 2400 MT/s data rate		X	X	x
Intel [®] Core [™] i3-9300T Processor ¹ 35W 3.2 GHz base frequency Up to 3.8 GHz max. turbo frequency with Intel [®] Turbo Boost Technology ³ 8 MB cache, 4 cores, 4 threads Intel [®] UHD Graphics 630 Supports DDR4 memory up to 2400 MT/s data rate	x			x
Intel® Core™ i3-9100 Processor ¹ 65W 3.6 GHz base frequency Up to 4.2 GHz max. turbo frequency with Intel® Turbo Boost Technology ³ 6 MB cache, 4 cores, 4 threads Intel® UHD Graphics 630 Supports DDR4 memory up to 2400 MT/s data rate		X	x	X
Intel® Core™ i3-9100T Processor ¹ 35W 3.1 GHz base frequency Up to 3.7 GHz max. turbo frequency with Intel® Turbo Boost Technology ³ 6 MB cache, 4 cores, 4 threads	x			x



Intel® UHD Graphics 630 Supports DDR4 memory up to 2400 MT/s data rate					
---	--	--	--	--	--

Intel® 8 th Generation Core™ Processors	<u>DM</u>	<u>SFF</u>	<u>MT</u>	<u>Ai0</u>
Intel® Core™ i7-8700 Processor ¹ 65W 3.2 GHz base frequency Up to 4.6 GHz max. turbo frequency with Intel® Turbo Boost Technology ³ 12 MB cache, 6 cores, 12 threads Intel® UHD Graphics 630 Supports DDR4 memory up to 2666 MT/s data rate Supports Intel® vPro™ Technology and Intel® Stable Image Platform Program (SIPP) ⁴		X	X	x
Intel [®] Core [™] i7-8700T Processor ¹ 35W 2.4 GHz base frequency Up to 4.0 GHz max. turbo frequency with Intel [®] Turbo Boost Technology ³ 12 MB cache, 6 cores, 12 threads Intel [®] UHD Graphics 630 Supports DDR4 memory up to 2666 MT/s data rate Supports Intel [®] vPro [™] Technology and Intel [®] Stable Image Platform Program (SIPP) ⁴	x			x
Intel® Core™ i5-8500 Processor ¹ 65W 3.0 GHz base frequency Up to 4.1 GHz max. turbo frequency with Intel® Turbo Boost Technology ³ 9 MB cache, 6 cores, 6 threads Intel® UHD Graphics 630 Supports DDR4 memory up to 2666 MT/s data rate Supports Intel® vPro™ Technology and Intel® Stable Image Platform Program (SIPP) ⁴		x	X	x
Intel® Core™ i5-8500T Processor ¹ 35W 2.1 GHz base frequency Up to 3.5 GHz max. turbo frequency with Intel® Turbo Boost Technology ³ 9 MB cache, 6 cores, 6 threads Intel® UHD Graphics 630 Supports DDR4 memory up to 2666 MT/s data rate Supports Intel® vPro™ Technology and Intel® Stable Image Platform Program (SIPP) ⁴	X			x
Intel® Core™ i5 8400 processor¹ 65W 2.8 GHz base Frequency		x	x	x

Up to 4 GHz max. turbo frequency with Intel® Turbo Boost Technology ³ 9 MB cache, 6 cores, 6 threads Intel® UHD Graphics 630 Supports DDR4 memory up to 2666 MT/s data rate				
Intel [®] Core [™] i5 8400T processor ¹ 35W 1.7 GHz base Frequency Up to 3.3 GHz max. turbo frequency with Intel [®] Turbo Boost Technology ³ Intel [®] UHD Graphics 630 Supports DDR4 memory up to 2666 MT/s data rate	x			x
Intel® Core™ i3-8100 Processor ¹ 65W 3.6 GHz base frequency 6 MB cache, 4 cores, 4 threads Intel® UHD Graphics 630 Supports DDR4 memory up to 2400 MT/s data rate		x	x	x
Intel® Core™ i3-8100T Processor ¹ 35W 3.1 GHz base frequency 6 MB cache, 4 cores, 4 threads Intel® UHD Graphics 630 Supports DDR4 memory up to 2400 MT/s data rate	x			x

Intel® Pentium® Processors	<u>DM</u>	<u>SFF</u>	<u>MT</u>	<u>Ai0</u>
Intel® Pentium® Gold G5620 Processor ¹ 54W 4.0 GHz base frequency 4 MB cache, 2 cores, 4 threads Intel® UHD Graphics 630 Supports DDR4 memory up to 2400 MT/s data rate		x	x	x
Intel® Pentium® Gold G5600 Processor ¹ 54W 3.9 GHz base frequency 4 MB cache, 2 cores, 4 threads Intel® UHD Graphics 630 Supports DDR4 memory up to 2400 MT/s data rate		x	x	x
Intel® Pentium® Gold G5600T Processor ¹ 35W 3.3 GHz base frequency 4 MB cache, 2 cores, 4 threads Intel® UHD Graphics 630 Supports DDR4 memory up to 2400 MT/s data rate	x			x
Intel® Pentium® Gold G5420 Processor ¹ 54W		x	X	x



3.8 GHz base frequency 4 MB cache, 2 cores, 4 threads Intel® UHD Graphics 610 Supports DDR4 memory up to 2400 MT/s data rate			
Intel® Pentium® Gold G5420T Processor ¹ 35W 3.2 GHz base frequency 4 MB cache, 2 cores, 4 threads Intel® UHD Graphics 610 Supports DDR4 memory up to 2400 MT/s data rate	x		x

Intel [®] Celeron™ Processors	DM	<u>SFF</u>	<u>MT</u>	<u>Ai0</u>
Intel® Celeron® G4930 Processor ¹ 54W 3.2 GHz base frequency 2 MB cache, 2 cores, 2 threads Intel® UHD Graphics 610 Supports DDR4 memory up to 2400 MT/s data rate		x	x	x
Intel® Celeron® G4930T Processor ¹ 35W 3.0 GHz base frequency 2 MB cache, 2 cores, 2 threads Intel® UHD Graphics 610 Supports DDR4 memory up to 2400 MT/s data rate	x			x

1: Multi-core is designed to improve performance of certain software products. Not all customers or software applications will necessarily benefit from use of this technology. Performance and clock frequency will vary depending on application workload and your hardware and software configurations. Intel's numbering, branding and/or naming is not a measurement of higher performance.

2. Intel[®] Optane[™] memory system acceleration does not replace or increase the DRAM in your system.

3. Intel[®] Turbo Boost technology requires a PC with a processor with Intel Turbo Boost capability. Intel Turbo Boost performance varies depending on hardware, software and overall system configuration. See www.intel.com/technology/turboboost for more information.

4. Some functionality of vPro technology, such as Intel Active management technology and Intel Virtualization technology, requires additional 3rd party software in order to run. Availability of future "virtual appliances" applications for Intel vPro technology is dependent on 3rd party software providers. Compatibility with future "virtual appliances" is yet to be determined.

NOTE: UDIMM 2666 1DPC & 2DPC, capable when same UDIMM part number is populated within each channel.



GRAPHICS

Integrated Graphics	<u>DM</u>	<u>SFF</u>	<u>MT</u>	<u>Ai0</u>
Intel [®] UHD Graphics 630 (integrated on 9 th gen Core i9/i7/i5/i3 processors and Pentium [®] Gold G5620, G5600, G5600T and 8 th gen Core i7/i3)	х	x	x	x
Intel® UHD Graphics 610 (integrated on Pentium® Gold G5420, G5420T, Celeron® G4930, G4930T)	x	х	x	x
Optional Discrete Graphics Solutions	<u>DM</u>	<u>SFF</u>	<u>MT</u>	<u>Ai0</u>
AMD® Radeon™ RX 550X 4GB FH DP+HDMI		Х	X	
AMD® Radeon™ RX 580 8GB FH 3DP+HDMI			X ¹	
AMD® Radeon™ R7 430 2GB DP+VGA		Х	X ¹	
AMD® Radeon™ R7 430 2GB 2DP		Х	X ¹	
AMD® Radeon™ 520 1GB VGA +DP			Х	
AMD [®] Radeon™ 535 with 2GB GDDR5*				Х
NVIDIA [®] GeForce [®] GT 730 2GB DP+DVI		Х	X ¹	
NVIDIA [®] GeForce [®] RTX 2060 6GB DP+HDMI+DVI-D			X	
*AMD [®] Radeon™ 535 with 2GB GDDR5 must be configured at purchase				
Adapters and Cables	DM	<u>SFF</u>	<u>MT</u>	<u>Ai0</u>
HP DisplayPort™ Cable	Х	Х	X	Х
HP DisplayPort™ to DVI-D Adapter	Х	Х	X	Х
HP DisplayPort™ to HDMI True 4K Adapter	Х	Х	X	Х
HP DisplayPort™ to VGA Adapter	X	X	X	Х
HP USB to Serial Port Adapter	X	X	X	Х
HP Type-C to DisplayPort Adapter	Х	X	X	
1. The MT can support a single graphics card up to 75W. When configured with dual graphi	cs cards supp	oort is limited to	o 35W for each	1.

STORAGE

3.5 inch SATA Hard Disk Drives (HDD) 500 GB 7200RPM 3.5in SATA HDD 1 TB 7200RPM 3.5in SATA HDD 2 TB 7200RPM 3.5in SATA HDD		SFF X X X	MT X X X	<u>AiO</u>
2.5 inch SATA Hard Disk Drives (HDD)	DM	<u>SFF</u>	<u>MT</u>	<u>Ai0</u>
500 GB 7200RPM 2.5in SATA HDD	Х	X	Х	Х
1 TB 7200RPM 2.5in SATA HDD	Х	X	Х	Х
2 TB 5400RPM 2.5in SATA HDD	Х	X	Х	Х
500 GB 7200RPM 2.5in Self Encrypted OPAL2 SATA HDD*	Х	X	Х	Х
500 GB 7200RPM 2.5in Self Encrypted Federal Information Processing Standard SATA HDD*	x	x	x	x

NOTE*: Storage Drivelock does not work with Self Encrypting or Optane based storage.



2.5 inch Solid State Drives (SSD)	<u>DM</u>	<u>SFF</u>	<u>MT</u>	<u>Ai0</u>
256 GB 2.5in SATA Three Layer Cell SSD	Х	Х	X	Х
512 GB 2.5in SATA Three Layer Cell SSD	Х	Х	X	Х
256 GB 2.5in SATA Self Encrypted OPAL2 Three Layer Cell SSD*	Х	Х	X	Х
512 GB 2.5in SATA Self Encrypted OPAL2 Three Layer Cell SSD*	Х	Х	X	Х
256 GB 2.5in SATA Self Encrypted Federal Information Processing Standard SSD*	x	X	x	x
512 GB 2.5in SATA Self Encrypted Federal Information Processing Standard SSD*	x	x	x	X
M.2 PCIe NMVe Solid State Drives (SSD)	<u>DM</u>	<u>SFF</u>	<u>MT</u>	<u>Ai0</u>
256GB M.2 2280 PCIe NVMe SSD	Х	Х	X	Х
512GB M.2 2280 PCIe NVMe SSD	Х	Х	X	Х
128GB M.2 2280 PCIe NVMe Three Layer Cell SSD	X	Х	X	Х
256GB M.2 2280 PCIe NVMe Three Layer Cell SSD	Х	Х	X	Х
512GB M.2 2280 PCIe NVMe Three Layer Cell SSD	Х	Х	X	Х
1TB M.2 2280 PCIe NVMe Three Layer Cell SSD	Х	Х	X	Х
256GB M.2 2280 PCIe NVMe Self Encrypted OPAL2 Three Layer Cell SSD*	Х	Х	X	Х
512GB M.2 2280 PCIe NVMe Self Encrypted OPAL2 Three Layer Cell SSD*	Х	Х	X	Х
256GB Intel® Optane™ Memory H10 with Solid State Storage*	X	Х	X	х
NOTE*: Storage Drivelock does not work with Self Encrypting or Optane based sto	orage.			
Optical Disc Drives	<u>DM</u>	<u>SFF</u>	<u>MT</u>	<u>Ai0</u>
HP 9.5mm Slim DVD-ROM Drive ¹		х	х	х

X	Х	Х
Х	X	X
Х	X	Х
	X X X	X X X X X X

1. HD-DVD disks cannot be played on this drive. No support for DVD-RAM. Actual speeds may vary. Don't copy copyright-protected materials. Double Layer discs can store more data than single layer discs. Discs burned with this drive may not be compatible with many existing single-layer DVD drives and players.

2. Don't copy copyright-protected materials.

3. With Blu-Ray, certain disc, digital connection, compatibility and/or performance issues may arise, and do not constitute defects in the product. Flawless playback on all systems is not guaranteed. In order for some Blu-ray titles to play, they may require a DVI or HDMI digital connection and your display may require HDCP support. HD-DVD movies cannot be played on this Desktop PC.

Removable	DM	<u>SFF</u>	TWR	<u>Ai0</u>
SSD 256GB M.2 PCIe NVMe TLC Removable			Х	
SSD 512GB M.2 PCIe NVMe TLC Removable			X	
SSD 1TB M.2 PCIe NVMe TLC Removable			Х	

Media Card Reader	DM	<u>SFF</u>	<u>MT</u>	<u>Ai0</u>
SD 4.0 with 5-in-1 Interface (Supports SD, SDXC, SDHC, UHS-I, UHS-II)		Х	X	
SD 3.0 with 4-in-1 Interface (Supports SD, SDXC, SDHC, UHS-I)				X

NOTE: For hard drives and solid state drives, GB = 1 billion bytes. TB = 1 trillion bytes. Actual formatted capacity is less. Up to 36 GB (for Windows 10) of system disk is reserved for the system recovery software.



MEMORY

	<u>DM</u>	<u>SFF</u>	<u>MT</u>	<u>Ai0</u>
DDR4-2666 (Transfer rates up to 2666 MT/s), 64 GB, 2 SODIMM	Х			Х
DDR4-2666 (Transfer rates up to 2666 MT/s), 128 GB, 4 DIMM		x	X	
Memory Configuration				
4 GB (4 GB x 1)	Х	X	X	Х
8 GB (4 GB x 2)	х	X	Х	Х
8 GB (8 GB x 1)	х	X	X	Х
16 GB (8 GB x 2)	х	X	X	Х
16 GB (16 GB x 1)	х	X	X	Х
32 GB (32 GB x 1)	х	X	X	Х
32 GB (16 GB x 2)	х	X	X	Х
32 GB (8 GB x 4)		X	X	
64 GB (32 GB x 2)	х	X	X	Х
64 GB (16 GB x 4)		X	X	
128 GB (32 GB x 4)		X	X	

NOTE: For systems configured with more than 3 GB of memory and a 32-bit operating system, all memory may not be available due to system resource requirements. Addressing memory above 4 GB requires a 64-bit operating system.

Memory modules support data transfer rates up to 2666 MT/s; actual data rate is determined by the system's configured processor and memory configuration. See processor specifications for supported memory data rate.

NOTE: All memory slots are customer accessible / upgradeable.

NOTE: UDIMM 2666 1DPC & 2DPC, capable when same UDIMM part number is populated within each channel.

NETWORKING/COMMUNICATIONS¹

Ethernet (RJ-45)	DM	<u>SFF</u>	<u>MT</u>	<u>Ai0</u>
Intel [®] I219-LM Gigabit Network Connection (standard)	Х	Х	Х	X
Intel® I210-T1 PCIe x1 Gigabit Network Interface Card (optional)		Х	Х	
Wireless ¹				
Intel® 9560 802.11ac 2x2 with Bluetooth® M.2 Combo Card vPro™	Х	Х	Х	X
Intel® 9560 802.11ac 2x2 with Bluetooth® M.2 Combo Card non-vPro™	Х	Х	Х	X
Realtek RTL8822BE 802.11ac 2x2 with Bluetooth® M.2 Combo Card	Х	Х	Х	X
Realtek RTL8821CE 802.11ac 1x1 with Bluetooth® M.2 Combo Card	Х	Х	Х	X

1. Wireless access point and Internet service required and not included. Availability of public wireless access points limited.



KEYBOARDS AND POINTING DEVICES

Keyboards	DM	<u>SFF</u>	<u>MT</u>	<u>Ai0</u>
HP PS/2 Business Slim Standalone Wired Keyboard		X	Х	
HP USB Business Slim Standalone Wired Keyboard	Х	Х	Х	Х
HP USB Business Slim Wired SmartCard CCID Keyboard	Х	Х	Х	Х
HP USB & PS/2 Washable Standalone Wired Keyboard	х	X	Х	Х
HP Premium Standalone Wireless Keyboard		X	Х	
HP Collaboration Wireless Keyboard	X	X	X	Х
HP USB Collaboration Wired Keyboard	X	X	X	Х
HP USB Conferencing Wired Keyboard	X	X	X	Х
HP USB Wired Keyboard	X	X	X	Х
HP USB Value Keyboard	X	X	X	X
Keyboard & Mouse Combo	DM	<u>SFF</u>	<u>MT</u>	<u>Ai0</u>
HP Premium Wireless Keyboard and Mouse	X	X	X	Х
HP Premium USB Wired Keyboard and Mouse		X	X	
HP Business Slim Wireless Keyboard and Mouse	X	X	X	Х
HP USB Keyboard and Mouse Healthcare Edition	X	X	X	Х
HP USB Value Keyboard and Mouse Wired	X			Х
HP USB PS/2 Washable Keyboard and Mouse Wired	X	X	X	X
Mouse	DM	<u>SFF</u>	<u>MT</u>	<u>Ai0</u>
HP USB Universal Wired Mouse	X			Х
HP PS/2 Mouse		X	X	
HP USB Optical Mouse	Х	Х	X	Х
HP USB Hardened Mouse	Х	Х	X	Х
HP USB 1000dpi Laser Mouse	Х	Х	X	Х
HP USB & PS/2 Washable Wired Mouse Standalone	Х	Х	X	х
HP USB Premium Wired Mouse	X	Х	X	х
HP USB Fingerprint Reader Wired Mouse	X	X	X	Х

NOTE: Availability may vary by country



SECURITY

	DM	<u>SFF</u>	<u>MT</u>	<u>Ai0</u>
TPM 2.0 (FW: 7.85) endpoint security controller (Infineon SLB9670) shipped with Windows 10. Common Criteria EAL4+ Certified. FIPS 140-2 Level 2 Certified.	x	X	X	x
Solenoid Lock & Intrusion Sensor (Optional)			X	
Intrusion Sensor (Optional)		Х		X
Intrusion Sensor for DM (integrated in the PCA, can be enabled/disabled through BIOS)	X			
Support for chassis cable lock devices	X (10 mm or smaller)	X	x	x
Support for chassis padlocks devices	X	Х	X	
Support for table lock				Х
SATA port disablement (via BIOS)	X	Х	X	X
Serial, USB enable / disable (via BIOS)	X	X	X	X
Intel [®] Identify Protection Technology (IPT) ¹	X	X	X	X
Removable media write/boot control	X	Х	X	X
Power-on password (via BIOS)	X	Х	X	X
Setup password (via BIOS)	X	Х	X	X

1. Models configured with Intel[®] Core[™] processors have the ability to utilize advanced security protection for online transactions. IPT, used in conjunction with participating web sites, provides double identity authentication by adding a hardware component in addition to the usual user name and password. IPT is initialized through an HP Client Security module

PORTS

Internal Slots and Ports	DM	<u>SFF</u>	<u>MT</u>	AiO
M.2 PCIe	(1) M.2 PCIe x1 2230 (for WLAN) (2) M.2 PCIe x4 2280/2230 Combo (for storage)	(for WLAN) (1) M.2 PCle x4	(1) M.2 PCIe x1 2230 (for WLAN) (1) M.2 PCIe x4 2280/2230 Combo (for storage)	(1) M.2 PCle x1 2230 (for WLAN) (1) M.2 PCle x4 2280/2230 Combo (for storage)
PCI Express v3.0 x1			2 ¹	
PCI Express v3.0 x4		1		
PCI Express v3.0 x16 (wired as x4)			1	
PCI Express v3.0 x16		1	1	
PCI x1 ¹			1 ¹	
SATA port		3	4	
DM SATA storage connector	1			
AiO SATA storage connector				1

NOTE: For Desktop Mini with M.2 Storage config, there will be no SATA drive bracket. If you plan to use or upgrade the storage with any 2.5" SATA drive, please select a DM SATA Drive Bracket (available as both factory configured and after market option).



Bays	<u>DM</u>	<u>SFF</u>	<u>MT</u>	<u>Ai0</u>
5.25" Half Height			1 ⁴	
9mm Slim Optical Disc Drive (ODD)		1	14	1 ²
SD Card Reader		1	1	1
2.5" Internal Storage Drive	1 ⁶	2 ³	2 ⁴	1
3.5" Internal Storage Drive		1	1 ⁴	

Accessible Ports	<u>DM</u>	<u>SFF</u>	<u>MT</u>	<u>Ai0</u>
USB 2.0		2 (front) 2 (rear)	2 (front) 2 (rear)	
USB Type-C 2.0 (Charge support up to 15W)				1 (side)⁵
USB 3.1 Gen 1	1 (front) 2 (rear)	2 (rear)	2 (rear)	2 (side)⁵ 2 (rear)
USB 3.1 Gen 2 (15W)	1 (front) 2 (rear)	2 (front) 2 (rear)	2 (front) 2 (rear)	
USB Type-C 3.1 Gen 2 (Charge support up to 15W)	1 (front) 1 (rear) (optional)	1 (front) 1 (rear) (optional)	1 (front) 1 (rear) (optional)	
USB Type-C 3.1 Gen 2 with USB Type-C [™] Power Delivery support (Charge support up to 15W) (Power intake up to 100W via USB Type-C [™] Power Delivery)	1 (rear) (optional)			
Video	2 DisplayPort [™] 1.2 (rear) 1 Optional configurable video port (rear) (Choice of DisplayPort [™] 1.2, HDMI [™] 2.0, VGA, USB Type-C [™] with DisplayPort [™] output or USB Type-C [™] with DisplayPort [™] output and powered up to 100W via USB Type-C [™] power delivery)	2 DisplayPort [™] 1.2 (rear) 1 Optional configurable video port (rear) (Choice of DisplayPort [™] 1.2, HDMI [™] 2.0, VGA, or USB Type-C [™] with DisplayPort [™] output)	2 DisplayPort [™] 1.2 (rear) 1 Optional configurable video port (rear) (Choice of DisplayPort [™] 1.2, HDMI [™] 2.0, VGA, or USB Type-C [™] with DisplayPort [™] output)	1 DisplayPort [™] 1.2 (rear) 1 Optional configurable video port (rear) (Choice of DisplayPort [™] 1.2 or HDMI [™] 2.0)
Audio	1 Headphone (front) 1 Universal Audio Jack with CTIA headset support (front)	Front: 1 Universal Audio Jack with CTIA headset support Rear: 1 Audio-out 1 Audio-in	Front: 1 Universal Audio Jack with CTIA headset support Rear: 1 Audio-out 1 Audio-in	1 Universal Audio Jack with CTIA headset support (side)
Network Interface	RJ45	RJ45	RJ45	RJ45
Serial (RS-232)	1 (rear) (optional)	2 (rear) (optional)	2 (rear) (optional)	1 (rear) (optional)



1. On certain models, it would be (1) PCI Express x1 and (1) PCI x1. Maximum total of 4 PCI/PCIe slots supported on MT.

2. Must be configured at time of purchase

3. SFF can be configured with either (1) 3.5" or (2) 2.5" internal storage drive (2.5-inch drive needs adapter that can only be purchased when configuring the PC from factory with a 2.5" drive.)

4. Configuration options will be (1) 5.25" internal half-height drive bay or (2) 2.5" internal storage drive bays, (1) 3.5" internal storage drive bay, (1) 9.5mm internal optical drive bay

5. Upgradeable to USB 3.1 Gen 2 port 10 Gb/s signaling data rate* if configured with additional video port and/or Intel® vPro™

6. 2.5" SATA storage drive cannot be selected if 2nd M.2 is installed

*Actual throughput may vary.



SOFTWARE COMPONENTS AND APPLICATIONS WITH WINDOWS

Preinstalled Software

BIOS

HP BIOSphere Gen5¹⁷ HP DriveLock & Automatic DriveLock²⁰ BIOS Update via Network Master Boot Record Security Power On Authentication Absolute Persistence Module¹⁹ Pre-boot Authentication

Software

HP Hotkey Support HP JumpStart HP Privacy Settings HP Setup Integrated OOBE HP Support Assistant²¹ HP Noise Cancellation Software Buy Office (sold separately)

Manageability Features

HP Driver Packs²² HP System Software Manager (SSM) HP BIOS Config Utility (BCU) HP Cloud Recovery³⁸

HP Client Catalog

HP Image Assistant Gen4 HP Manageability Integration Kit Gen3²³

Client Security Software

HP Client Security Manager Gen5²⁵ HP Power On Authentication HP Sure Sense Windows Defender²⁷

Security Management

HP Secure Erase¹⁸ RAID configurations³³ USB enable/disable (via BIOS) Power-on password (via BIOS) Setup password (via BIOS) Support for chassis padlocks and cable lock devices HP Sure Click³⁷ HP Sure Start Gen5³⁰

17. HP BIOSphere Gen5 is available on select HP Pro and Elite PCs. See product specifications for details. Features may vary depending on the platform and configurations.

18. Secure Erase for the methods outlined in the National Institute of Standards and Technology Special Publication 800-88. "Clear" sanitation method. HP Secure Erase does not support platforms with Intel® Optane™.

19. Absolute agent is shipped turned off, and will be activated when customers activate a purchased subscription. Subscriptions can be purchased for terms ranging multiple years. Service is limited, check with Absolute for availability outside the U.S. The Absolute Recovery Guarantee is a limited warranty. Certain conditions apply. For full details visit: http://www.absolute.com/company/legal/agreements/computrace-agreement. Data Delete is an optional service provided by Absolute Software. If utilized, the Recovery Guarantee is null and void. In order to use



the Data Delete service, customers must first sign a Pre-Authorization Agreement and either obtain a PIN or purchase one or more RSA SecurID tokens from Absolute Software.

20. Storage Drivelock does not work with Self Encrypting or Optane based storage.

21. HP Support Assistant requires Windows and Internet access.

22. HP Driver Packs not preinstalled, however available for download at http://www.hp.com/go/clientmanagement.

23. HP Manageability Integration Kit can be downloaded from http://www8.hp.com/us/en/ads/clientmanagement/overview.html 24. Ivanti Management Suite subscription required.

25. HP Client Security Manager Gen5 requires Windows and is available on the select HP Pro and Elite PCs. See product specifications for details.

26. HP Sure Sense requires Windows 10. See product specifications for availability

27. Windows Defender Opt In, Windows 10, and internet connection required for updates.

30. HP Sure Start Gen5 is available on select HP PCs with Intel processors. See product specifications for availability.

37. HP Sure Click is available on most HP PCs and supports Microsoft[®] Internet Explorer, Google Chrome, and Chromium[™]. Supported attachments include Microsoft Office (Word, Excel, PowerPoint) and PDF files in read only mode, when Microsoft Office or Adobe Acrobat are installed. 38. HP Cloud Recovery is available for HP Elite and Pro desktops and laptops PCs with Intel[®] or AMD processors and requires an open, wired

network connection. Note: You must back up important files, data, photos, videos, etc. before use to avoid loss of data. Detail please refer to: https://support.hp.com/us-en/document/c05115630.



ENVIRONMENTAL & INDUSTRY

HP Prodesk 600 G5 Desktop Mini Business PC

Eco-Label Certifications & declarations System Configuration	This product has received or is in the process of being certified to the following approvals and may be labeled with one or more of these marks: • IT ECO declaration • US ENERGY STAR® • EPEAT® 2019 registered where applicable. EPEAT® registration varies by country. See http://www.epeat.net for registration status in your country*. Search keyword generator on HP's 3rd party option store for solar generator accessories at http://www.hp.com/go/options. • TCO Certified *Based on US EPEAT® registration according to IEEE 1680.1-2018 EPEAT®. Status varies by country. Visit http://www.epeat.net for more information. The configuration used for the Energy Consumption and Declared Noise Emissions data for the				
Energy Consumption (in accordance with US ENERGY STAR® test method)	Desktop model is based on a Typically Configured Desktop. 115VAC, 60Hz 230VAC, 50Hz 100VAC, 60Hz				
Normal Operation (Short idle)	3.34 W	3.44 W	3.27 W		
Normal Operation (Long idle)	3.01 W	3.11 W	2.87 W		
Sleep	0.83 W	0.88 W	0.82 W		
Off	0.72 W	0.79 W	0.70 W		
Heat Dissipation*	family does not offer ENERGY STAR for a typically configured PC featuri Microsoft Windows [®] operating syst 115VAC, 60Hz	ing a hard disk drive, a high effic			
Normal Operation (Short idle)	11 BTU/hr	11 BTU/hr	11 BTU/hr		
Normal Operation (Long idle)	10 BTU/hr	11 BTU/hr	10 BTU/hr		
Sleep	3 BTU/hr	3 BTU/hr	3 BTU/hr		
Off	2 BTU/hr NOTE: Heat dissipation is calculated attained for one hour.	3 BTU/hr d based on the measured watts,	2 BTU/hr , assuming the service level is		
Declared Noise Emissions (in accordance with ISO 7779 and ISO 9296)	Sound Power (L _{WAd} , bels) Sound Pressure (L _{pAm} , decibels)				
Typically Configured – Idle	2.7 17				
Fixed Disk – Random writes	2.7		17		
Longevity and Upgrading	This product can be upgraded, poss features and/or components contai • 3 USB ports • 1 PC card slot (type I/II) • 1 ExpressCard/54 slot				



QuickSpecs

Γ					
	• 1 IEEE 1394				
	• 2 SODIMM n				
		pansion base docking station			
		Il storage port			
	• Interchangeable HDD				
	Spare parts are available throughout the warranty period and or for up to "5" years after the end of production.				
Batteries	This battery(s) in this product comply with EU Directive 2006/66/EC			
		Batteries used in the product do not contain:			
		ter than 1ppm by weight			
	Cadmium gre	ater than 20ppm by weight			
		CR2032 (coin cell)			
	Battery type:				
Additional Information		t is in compliance with the Restrictions of Hazardous Sub	stances (RoHS) directive –		
	2011/65/EC.	den stande stande de serve de state de state de Electrical au di			
	• This HP pro Directive – 20	duct is designed to comply with the Waste Electrical and l	Electronic Equipment (WEEE)		
			California, Cafo Drinking Water		
		t is in compliance with California Proposition 65 (State of forcement Act of 1986).	California, Sale Drinking Water		
		ts weighing over 25 grams used in the product are marke	d por 15011460 and 1501042		
		t contains 0% post-consumer recycled plastic (by wt.)	u per 1501 1469 and 1501045.		
		t is 95.1% recycle-able when properly disposed of at end	of life		
Packaging Materials	External:	PAPER/Corrugated			
(vary by country)			322 g		
(vary by country)	Internal:	PLASTIC/Polyethylene Expanded - EPE	33 g		
	T 1 1 1 1 1	PLASTIC/Polyethylene low density - LDPE	5 g		
Material Usage		does not contain any of the following substances in exce	ss of regulatory limits (refer to		
		al Specification for the Environment at	J£).		
	• Asbestos	np.com/hpinfo/globalcitizenship/environment/pdf/gse.p	ur):		
		Colorante			
	Certain Azo		tardante in plactice		
	• Cadmium	ninated Flame Retardants – may not be used as flame re			
		Hydrocarbons			
	Chlorinated				
	Formaldehy				
	-	d Diphenyl Methanes			
		nates and sulfates			
		ad compounds			
	Mercuric Ox	•			
		shes must not be used on the external surface designed t	o be frequently handled or		
	carried by the		1		
	Ozone Depleting Substances				
	Polybrominated Biphenyls (PBBs)				
		ated Biphenyl Ethers (PBBEs)			
		Polybrominated Biphenyl Oxides (PBBOs)			
		ated Biphenyl (PCB)			
	 Polychloring 	ated Terphenyls (PCT)			
	 Polyvinyl Ch 	nloride (PVC) – except for wires and cables, and certain re	tail packaging has been		
		moved from most applications.			
	 Radioactive 				
	 Tributyl Tin 	(TBT), Triphenyl Tin (TPT), Tributyl Tin Oxide (TBTO)			



Packaging Usage	HP follows these guidelines to decrease the environmental impact of product packaging:			
	• Eliminate the use of heavy metals such as lead, chromium, mercury and cadmium in packaging			
	materials.			
	• Eliminate the use of ozone-depleting substances (ODS) in packaging materials.			
	Design packaging materials for ease of disassembly.			
	• Maximize the use of post-consumer recycled content materials in packaging materials.			
	• Use readily recyclable packaging materials such as paper and corrugated materials.			
	• Reduce size and weight of packages to improve transportation fuel efficiency.			
	• Plastic packaging materials are marked according to ISO 11469 and DIN 6120 standards.			
End-of-life Management	HP Inc. offers end-of-life HP product return and recycling programs in many geographic areas. To			
and Recycling	recycle your product, please go to: http://www.hp.com/go/reuse-recycle or contact your nearest HP			
5 5	sales office. Products returned to HP will be recycled, recovered or disposed of in a responsible			
	manner.			
	The EU WEEE directive (2002/95/EC) requires manufacturers to provide treatment information for			
	each product type for use by treatment facilities. This information (product disassembly			
	instructions) is posted on the Hewlett Packard web site at: http://www.hp.com/go/recyclers. These			
	instructions may be used by recyclers and other WEEE treatment facilities as well as HP OEM			
	customers who integrate and re-sell HP equipment.			
	Global Citizenship Report			
	http://www.hp.com/hpinfo/globalcitizenship/gcreport/index.html			
	Eco-label certifications			
	http://www8.hp.com/us/en/hp-information/environment/ecolabels.html			
	ISO 14001 certificates:			
	http://www.hp.com/hpinfo/globalcitizenship/environment/pdf/PC_GBU_Product_Design_ISO_14K_			
	Certificate.pdf			
	and			
	http://www.hp.com/hpinfo/globalcitizenship/environment/pdf/cert.pdf			

HP ProDesk 600 G5 Small Form Factor Business PC

Eco-Label Certifications & declarations	This product has received or is in the process of being certified to the following approvals and may be labeled with one or more of these marks: • IT ECO declaration • US ENERGY STAR [®] • EPEAT [®] 2019 registered where applicable. EPEAT [®] registration varies by country. See http://www.epeat.net for registration status in your country*. Search keyword generator on HP's 3rd party option store for solar generator accessories at http://www.hp.com/go/options. • TCO Certified *Based on US EPEAT [®] registration according to IEEE 1680.1-2018 EPEAT [®] . Status varies by country. Visit http://www.epeat.net for more information.				
System Configuration	The configuration used for the En Desktop model is based on a Typi	ergy Consumption and Declared No cally Configured Desktop.	ise Emissions data for the		
Energy Consumption (in accordance with US ENERGY STAR® test method)	115VAC, 60Hz	230VAC, 50Hz	100VAC, 60Hz		
Normal Operation (Short idle)	11.45 W	11.25 W	11.44 W		
Normal Operation (Long idle)	10.46 W 10.26 W 10.45 W				
Sleep	0.88 W	0.88 W	0.89 W		
Off	0.76 W	0.76 W	0.76 W		



	NOTE: Energy efficiency data listed is for an ENERGY STAR [®] compliant product if offered within the model family. HP computers marked with the ENERGY STAR [®] Logo are compliant with the applicable U.S. Environmental Protection Agency (EPA) ENERGY STAR [®] specifications for computers. If a model family does not offer ENERGY STAR [®] compliant configurations, then energy efficiency data listed is for a typically configured PC featuring a hard disk drive, a high efficiency power supply, and a Microsoft Windows [®] operating system.			
Heat Dissipation*	115VAC, 60Hz	230VAC	, 50Hz	100VAC, 60Hz
Normal Operation (Short idle)	39.18 BTU/hr	38.48 B	-	39.15 BTU/hr
Normal Operation (Long idle)	35.79 BTU/hr	35.10 B	TU/hr	35.76 BTU/hr
Sleep	3.04 BTU/hr	3.04 B1	TU/hr	3.05 BTU/hr
Off	2.62 BTU/hr	2.63 B1	ΓU/hr	2.63 BTU/hr
	NOTE: Heat dissipation is calculat attained for one hour.	ed based on the me	easured watts, as	suming the service level is
Declared Noise Emissions (in accordance with ISO 7779 and ISO 9296)	Sound Power (L _{WAd} , bels)			Sound Pressure (L _{pAm} , decibels)
Typically Configured – Idle	3.3			24
Fixed Disk – Random writes Longevity and Upgrading	3.3 This product can be upgraded, pos			24
Pattorios	features and/or components contained in the product may include: • 3 USB ports • 1 PC card slot (type I/II) • 1 ExpressCard/54 slot • 1 IEEE 1394 Port • 2 SODIMM memory slots • Optional expansion base docking station • 1 multi-bay II storage port • Interchangeable HDD Spare parts are available throughout the warranty period and or for up to 5 years after the end of production.			
Batteries	This battery(s) in this product comply with EU Directive 2006/66/EC Batteries used in the product do not contain: Mercury greater than 1ppm by weight Cadmium greater than 20ppm by weight Battery size: CR2032 (coin cell) Battery type: Lithium			
Additional Information	 This product is in compliance with the Restrictions of Hazardous Substances (RoHS) directive - 2011/65/EC. This HP product is designed to comply with the Waste Electrical and Electronic Equipment (WEEE) Directive – 2002/96/EC. This product is in compliance with California Proposition 65 (State of California; Safe Drinking Water and Toxic Enforcement Act of 1986). Plastics parts weighing over 25 grams used in the product are marked per ISO11469 and ISO1043. This product contains 0% post-consumer recycled plastic (by wt.) This product is 95.1% recycle-able when properly disposed of at end of life. 			
				1170 g



Packaging Materials	Internal:	PAPER/Paper	378 g	
(vary by country)		PLASTIC/Polyethylene low density - LDPE	17 g	
		PAPER/Molded Pulp	1170 g	
Material Usage	the HP Generi http://www. • Asbestos • Certain Azo • Certain Bro • Cadmium • Chlorinated • Chlorinated • Formaldeh • Halogenate • Lead carbo • Lead and Lu • Mercuric Os • Nickel – fin carried by th • Ozone Dep • Polybromir • Polybromir • Polybromir • Polybromir • Polychlorin • Polychlorin • Polychlorin • Polyvinyl C	iniated Biphenyl Ethers (PBBS) ninated Biphenyl Ethers (PBBS) ninated Biphenyl Ethers (PBBS) ninated Biphenyl (PCB) rimated Terphenyls (PCT) Collorates number of the external cables, and certain retail packaging has been vere the proved from most applications.		
Packaging Usage	HP follows th • Eliminate t materials. • Eliminate t • Design pac • Maximize t • Use readily • Reduce size	 Tributyl Tin (TBT), Triphenyl Tin (TPT), Tributyl Tin Oxide (TBTO) HP follows these guidelines to decrease the environmental impact of product packaging: Eliminate the use of heavy metals such as lead, chromium, mercury and cadmium in packaging materials. Eliminate the use of ozone-depleting substances (ODS) in packaging materials. Design packaging materials for ease of disassembly. Maximize the use of post-consumer recycled content materials in packaging materials. Use readily recyclable packaging materials such as paper and corrugated materials. Reduce size and weight of packages to improve transportation fuel efficiency. Plastic packaging materials are marked according to ISO 11469 and DIN 6120 standards. 		
End-of-life Management and Recycling	 HP Inc. offers end-of-life HP product return and recycling programs in many geographic areas. To recycle your product, please go to: http://www.hp.com/go/reuse-recycle or contact your nearest sales office. Products returned to HP will be recycled, recovered or disposed of in a responsible manner. The EU WEEE directive (2002/95/EC) requires manufacturers to provide treatment information fo each product type for use by treatment facilities. This information (product disassembly instructions) is posted on the Hewlett Packard web site at: http://www.hp.com/go/recyclers. The instructions may be used by recyclers and other WEEE treatment facilities as well as HP 0EM customers who integrate and re-sell HP equipment. Global Citizenship Report http://www.hp.com/hpinfo/globalcitizenship/gcreport/index.html Eco-label certifications 			



Not all configuration components are available in all regions/countries. c06336904 – DA-16477 – Worldwide — Version 15 — April 14, 2020

http://www8.hp.com/us/en/hp-information/environment/ecolabels.html ISO 14001 certificates: http://www.hp.com/hpinfo/globalcitizenship/environment/pdf/PC_GBU_Product_Design_ISO_14K_ Certificate.pdf
and http://www.hp.com/hpinfo/globalcitizenship/environment/pdf/cert.pdf

HP ProDesk 600 MicroTower G5 series

Eco-Label Certifications & declarations System Configuration	This product has received or is in the process of being certified to the following approvals and may be labeled with one or more of these marks: • IT ECO declaration • US ENERGY STAR® • EPEAT® 2019 registered where applicable. EPEAT® registration varies by country. See http://www.epeat.net for registration status in your country*. Search keyword generator on HP's 3rd party option store for solar generator accessories at http://www.hp.com/go/options. • TCO Certified *Based on US EPEAT® registration according to IEEE 1680.1-2018 EPEAT®. Status varies by country. Visit http://www.epeat.net for more information. The configuration used for the Energy Consumption and Declared Noise Emissions data for the					
Energy Consumption (in accordance with US ENERGY STAR® test method)	115VAC, 60Hz	Desktop model is based on a "Typically Configured Desktop". 115VAC, 60Hz 230VAC, 50Hz 100VAC, 50Hz				
Normal Operation (Short idle)	14.9 W	14.9 W		14.9 W		
Normal Operation (Long idle)	13.1 W	13.1 W 13.1 W 13.1 W				
Sleep	1.23 W	1.23 W		1.25 W		
Off	0.81 W	0.80 W		0.80 W		
	NOTE: Energy efficiency data liste model family. HP computers mark U.S. Environmental Protection Age family does not offer ENERGY STA for a typically configured PC featu Microsoft Windows® operating sys	ed with the ENERGY S ency (EPA) ENERGY ST R® compliant configu ring a hard disk drive, stem.	TAR [®] Logo are c AR [®] specification rations, then ene a high efficiency	ompliant with the applicable ns for computers. If a model ergy efficiency data listed is		
Heat Dissipation*	115VAC, 60Hz	230VAC, 5	DHz	100VAC, 50Hz		
Normal Operation (Short idle)	50 BTU/hr	50 BTU/ł	nr	50 BTU/hr		
Normal Operation (Long idle)	45 BTU/hr	45 BTU/ł		45 BTU/hr		
Sleep	4 BTU/hr	4 BTU/h		4 BTU/hr		
Off		2 BTU/hr 3 BTU/hr 2 BTU/hr NOTE: Heat dissipation is calculated based on the measured watts, assuming the service level is				
Declared Noise Emissions (in accordance with ISO 7779 and ISO 9296) Typically Configured –	Sound Power (L _{wAd} , bels) (L _{pAm} , decibels)			. _{pAm} , decibels)		
Idle Fixed Disk – Random	3.1	3.1 21 3.2 22				
writes						



QuickSpecs

Longevity and Upgrading	g This product can be upgraded, possibly extending its useful life by several years. Upgradeable features and/or components contained in the product may include:			al years. Upgradeable	
	Spare parts are available throughout the warranty period and or for up to "5" years after the end of				
	production.				
Batteries	This battery(s) in this product comply with EU Directive 2006/	66/EC		
	Batteries use	ed in the product do not contain:			
		iter than 1ppm by weight			
	Cadmium gre	eater than 20ppm by weight			
	Battery size:	CR2032 (coin cell)			
	Battery type				
Additional Information	This produce	t is in compliance with the Restrictions of Hazard	dous Substa	ances (RoHS) directive -	
	2011/65/EC.				
		duct is designed to comply with the Waste Electr	ical and Ele	ectronic Equipment (WEEE)	
	Directive – 2		(Chata af C	lifernia: Cafe Drinking Water	
		t is in compliance with California Proposition 65 forcement Act of 1986).	(State of Ca	alifornia; Sare Drinking water	
		ts weighing over 25 grams used in the product a	re marked i	per IS011469 and IS01043	
		ct contains 0% post-consumer recycled plastic (b			
		t is 95.1% recycle-able when properly disposed		f life.	
Packaging Materials	External:	PAPER/Corrugated		1272 g	
(vary by country)	Internal:	PLASTIC/EPE (Expanded Polyethylene)		24 g	
		PLASTIC/Polyethylene low density		500 q	
Material Usage	This product	does not contain any of the following substance	s in excess	<u>,</u>	
_	the HP General Specification for the Environment at				
	http://www.	hp.com/hpinfo/globalcitizenship/environment/p	df/gse.pdf)):	
	Asbestos				
	Certain Azo				
		minated Flame Retardants – may not be used as	flame reta	rdants in plastics	
	Cadmium				
		l Hydrocarbons			
	Chlorinated				
	Formaldehy	de ed Diphenyl Methanes			
		nates and sulfates			
		ead compounds			
		kide Batteries			
		ishes must not be used on the external surface d	esigned to	be frequently handled or	
	carried by th	e user.	2		
	Ozone Depl	eting Substances			
	 Polybrominated Biphenyls (PBBs) Polybrominated Biphenyl Ethers (PBBEs) Polybrominated Biphenyl Oxides (PBBOs) 				
		ated Biphenyl (PCB)			
		ated Terphenyls (PCT)			
	• Polyvinyl Chloride (PVC) – except for wires and cables, and certain retail packaging has been				
	voluntarily removed from most applications.				
	Radioactive Substances Tributed Tip (TDT), Tributed Tip Oxida (TDTO)				
	• Iributyl Iir	ı (TBT), Triphenyl Tin (TPT), Tributyl Tin Oxide (TE	91U)		



Packaging Usage	HP follows these guidelines to decrease the environmental impact of product packaging:			
	• Eliminate the use of heavy metals such as lead, chromium, mercury and cadmium in packaging			
	materials.			
	• Eliminate the use of ozone-depleting substances (ODS) in packaging materials.			
	 Design packaging materials for ease of disassembly. 			
	 Maximize the use of post-consumer recycled content materials in packaging materials. 			
	 Use readily recyclable packaging materials such as paper and corrugated materials. 			
	 Reduce size and weight of packages to improve transportation fuel efficiency. 			
	• Plastic packaging materials are marked according to ISO 11469 and DIN 6120 standards.			
End-of-life Management	HP Inc. offers end-of-life HP product return and recycling programs in many geographic areas. To			
and Recycling	recycle your product, please go to: http://www.hp.com/go/reuse-recycle or contact your nearest HP			
	sales office. Products returned to HP will be recycled, recovered or disposed of in a responsible			
	manner.			
	The EUMEEE directive (2002/05/EC) requires manufacturers to provide treatment information for			
	The EU WEEE directive (2002/95/EC) requires manufacturers to provide treatment information for each product type for use by treatment facilities. This information (product disassembly			
	instructions) is posted on the Hewlett Packard web site at: http://www.hp.com/go/recyclers. These			
	instructions may be used by recyclers and other WEEE treatment facilities as well as HP OEM			
	customers who integrate and re-sell HP equipment.			
	Global Citizenship Report			
	http://www.hp.com/hpinfo/globalcitizenship/gcreport/index.html			
	Eco-label certifications			
	http://www8.hp.com/us/en/hp-information/environment/ecolabels.html			
	ISO 14001 certificates:			
	http://www.hp.com/hpinfo/globalcitizenship/environment/pdf/PC_GBU_Product_Design_ISO_14K_			
	Certificate.pdf			
	and			
	http://www.hp.com/hpinfo/globalcitizenship/environment/pdf/cert.pdf			

HP ProDesk 600 All-in-One G5 series

Eco-Label Certifications & declarations	 This product has received or is in the process of being certified to the following approvals and may be labeled with one or more of these marks: IT ECO declaration US ENERGY STAR[®] EPEAT[®] 2019 registered where applicable. EPEAT[®] registration varies by country. See http://www.epeat.net for registration status in your country*. Search keyword generator on HP's 3rd party option store for solar generator accessories at http://www.hp.com/go/options. TCO Certified *Based on US EPEAT[®] registration according to IEEE 1680.1-2018 EPEAT[®]. Status varies by country. Visit http://www.epeat.net for more information. 				
System Configuration	The configuration used for the En Desktop model is based on a "Typ	ergy Consumption and Declared No ically Configured Desktop".	ise Emissions data for the		
Energy Consumption (in accordance with US ENERGY STAR® test method)	115VAC, 60Hz	230VAC, 50Hz	100VAC, 50Hz		
Normal Operation (Short idle)	22.93 W	23.87 W	23.30 W		
Normal Operation (Long idle)	13.86 W 14.03 W 14.06 W				
Sleep	3.94 W	4.11 W	4.02 W		
Off	0.77 W	0.81 W	0.79 W		



	model family U.S. Environn family does r for a typically	. HP computers mark nental Protection Ag ot offer ENERGY STA	ked with the ENERG ency (EPA) ENERGY AR® compliant confi Iring a hard disk dri	Y STAR [®] Logo are STAR [®] specification gurations, then en	product if offered within the compliant with the applicable ons for computers. If a model lergy efficiency data listed is cy power supply, and a	
Heat Dissipation*		VAC, 60Hz	230VAC	, 50Hz	100VAC, 50Hz	
Normal Operation (Short idle)	78.4206 BTU/hr 81.6354		BTU/hr	79.686 BTU/hr		
Normal Operation (Long idle)	47.4)12 BTU/hr	47.9826 BTU/hr		48.0852 BTU/hr	
Sleep	13.4	748 BTU/hr	14.0562 BTU/hr		13.7484 BTU/hr	
Off	2.6334 BTU/hr 2.7702 BTU/hr 2.7018 BTU/hr			2.7018 BTU/hr		
	NOTE: Heat dissipation is calculated based on the measured watts, assuming the service level is attained for one hour.					
Declared Noise Emissions (in accordance with ISO 7779 and ISO 9296)	Sound Power (L _{WAd} , bels)			Sound Pressure (L _{pAm} , decibels)		
Typically Configured – Idle	2.6			15.4		
Fixed Disk – Random writes Longevity and Upgrading	3.6			25 useful life by several years. Upgradeable		
Batteries	features and/or components contained in the product may include: Spare parts are available throughout the warranty period and or for up to "5" years after the end of production. This battery(s) in this product comply with EU Directive 2006/66/EC					
	Batteries used in the product do not contain: Mercury greater than 1ppm by weight Cadmium greater than 20ppm by weight Battery size: CR2032 (coin cell) Battery type: Lithium					
Additional Information	 This product is in compliance with the Restrictions of Hazardous Substances (RoHS) directive - 2011/65/EC. This HP product is designed to comply with the Waste Electrical and Electronic Equipment (WEEE) Directive – 2002/96/EC. This product is in compliance with California Proposition 65 (State of California; Safe Drinking Water and Toxic Enforcement Act of 1986). Plastics parts weighing over 25 grams used in the product are marked per IS011469 and IS01043. This product contains 0% post-consumer recycled plastic (by wt.) This product is 95.1% recycle-able when properly disposed of at end of life. 					
Packaging Materials	External:	PAPER/Corrugated	1		1307 g	
(vary by country)	Internal:	PLASTIC/EPE (Exp	anded Polyethylene	2)	440 g	
		PLASTIC/Polyethy	lene low density		41 g	
Material Usage	This product does not contain any of the following substances in excess of regulatory limits (refer to the HP General Specification for the Environment at http://www.hp.com/hpinfo/globalcitizenship/environment/pdf/gse.pdf): Asbestos Certain Azo Colorants 					



QuickSpecs

	• Certain Brominated Flame Retardants – may not be used as flame retardants in plastics				
	• Cadmium				
	Chlorinated Hydrocarbons Chlorinated Paraffins Formaldehyde				
	Halogenated Diphenyl Methanes Lead carbonates and sulfates Lead and Lead compounds Marcuric Oxide Patteries				
	 Mercuric Oxide Batteries Nickel – finishes must not be used on the external surface designed to be frequently handled or 				
	carried by the user. • Ozone Depleting Substances • Polybrominated Biphenyls (PBBs) • Polybrominated Biphenyl Ethers (PBBEs)				
	Polybrominated Biphenyl Oxides (PBBOs) Polychlorinated Biphenyl (PCP)				
	Polychlorinated Biphenyl (PCB) Polychlorinated Terphenyls (PCT)				
	 Polychonnaled Terphenyls (PCT) Polyvinyl Chloride (PVC) – except for wires and cables, and certain retail packaging has been 				
	voluntarily removed from most applications.				
	Radioactive Substances				
	• Tributyl Tin (TBT), Triphenyl Tin (TPT), Tributyl Tin Oxide (TBTO)				
Packaging Usage	HP follows these guidelines to decrease the environmental impact of product packaging:				
r ackaging obage					
	• Eliminate the use of heavy metals such as lead, chromium, mercury and cadmium in packaging				
	materials.				
	• Eliminate the use of ozone-depleting substances (ODS) in packaging materials.				
	• Design packaging materials for ease of disassembly.				
	• Maximize the use of post-consumer recycled content materials in packaging materials.				
	• Use readily recyclable packaging materials such as paper and corrugated materials.				
	• Reduce size and weight of packages to improve transportation fuel efficiency.				
	• Plastic packaging materials are marked according to ISO 11469 and DIN 6120 standards.				
End-of-life Management and Recycling	HP Inc. offers end-of-life HP product return and recycling programs in many geographic areas. To recycle your product, please go to: http://www.hp.com/go/reuse-recycle or contact your nearest HP sales office. Products returned to HP will be recycled, recovered or disposed of in a responsible manner.				
	The EU WEEE directive (2002/95/EC) requires manufacturers to provide treatment information for each product type for use by treatment facilities. This information (product disassembly instructions) is posted on the Hewlett Packard web site at: http://www.hp.com/go/recyclers. These instructions may be used by recyclers and other WEEE treatment facilities as well as HP OEM customers who integrate and re-sell HP equipment. Global Citizenship Report				
	http://www.hp.com/hpinfo/globalcitizenship/gcreport/index.html				
	Eco-label certifications				
	http://www8.hp.com/us/en/hp-information/environment/ecolabels.html				
	ISO 14001 certificates:				
	http://www.hp.com/hpinfo/globalcitizenship/environment/pdf/PC_GBU_Product_Design_ISO_14K_ Certificate.pdf				
	and				
	http://www.hp.com/hpinfo/globalcitizenship/environment/pdf/cert.pdf				



SERVICE AND SUPPORT

On-site Warranty¹: Three-year (3-3-3) limited warranty delivers three years of on-site, next business day² service for parts and labor and includes free support 24 x 7³. Three-year onsite and labor are not available in all countries. Service offers terms up to 5 years by choosing an optional HP Care Pack. To choose the right level of service for your HP product, visit HP Care Pack Central: http://www.hp.com/go/cpc.⁴

1. Terms and conditions may vary by country. Certain restrictions and exclusions apply. Other warranty variations may be offered in your region. 2. On-site service may be provided pursuant to a service contract between HP and an authorized HP third-party provider, and is not available in certain

countries. Global service response times are based on commercially reasonable best effort and may vary by country. 3. Technical telephone support applies only to HP-configured and third-party HP qualified hardware and software. Toll-free calling and 24 x 7 support may not be available in some countries.

4. Service levels and response times for HP Care Packs may vary depending on your geographic location. Service starts on date of hardware purchase. Restrictions and limitations apply. For details, visit www.hp.com/go/cpc. HP services are governed by the applicable HP terms and conditions of service provided or indicated to Customer at the time of purchase. Customer may have additional statutory rights according to applicable local laws, and such rights are not in any way affected by the HP terms and conditions of service or the HP Limited Warranty provided with your HP Product.



Technical Specifications - Processors

PROCESSORS

Intel[®] 9th/8th Generation Core[™] Processors

All HP ProDesk & ProOne 600 G5 Business PC models featuring this technology include processors that are part of the Intel[®] Stable Image Platform Program (SIPP) designed to ensure the stability promise inherent in the value proposition of the HP ProDesk and ProOne 600 G5 Business PC.

Intel[®] Advanced Management Technology (AMT) v12¹ – An advanced set of remote management features and functionality which provides network administrators the latest and most effective tools to remotely discover, heal, and protect networked client systems regardless of the system's health or power state. AMT 12 includes the following advanced management functions:

- Support for configuration of Intel AMT 12.0 new capabilities
- No reset after provisioning
- Support changes to BIOS table 130
- Support for Microsoft Windows Server 2012 R2
- Support for New Microsoft SQL Server Versions including Standard and Enterprise editions
- Support for Intel SSD Prop 2500 Series
- Support for Intel Enterprise Digital Fence
- The Platform Discovery Utility can now discover these additional Intel products:
- Intel SSD Pro 2500 Series; Enterprise Digital Fence
- Intel Identity Protection Technology with One Time Password; Public Key Infrastructure; Multi Factor Authentication
- Intel Identity Protection Technology with Intel WiGig
- New Profile Editor and Profile Editor Plugin Interface
- New Required Permissions for Solutions Framework

1. Intel[®] Active Management Technology requires an Intel[®] AMT-enabled chipset, network hardware and software, as well as connection with a power source and a corporate network connection. Setup requires configuration by the purchaser and may require scripting with the management console or further integration into existing security frameworks to enable certain functionality. It may also require modifications of implementation of new business processes.



Technical Specifications – Display Panel Specifications

DISPLAY PANEL SPECIFICATIONS¹

HP ProOne 600 G5 AIO

21.5" diagonal IPS widescreen WLED backlit anti-glare LCD (1920 x 1080)

Non-touch or optional touch

Projected Capacitive Touch supports up to 10 touch-points

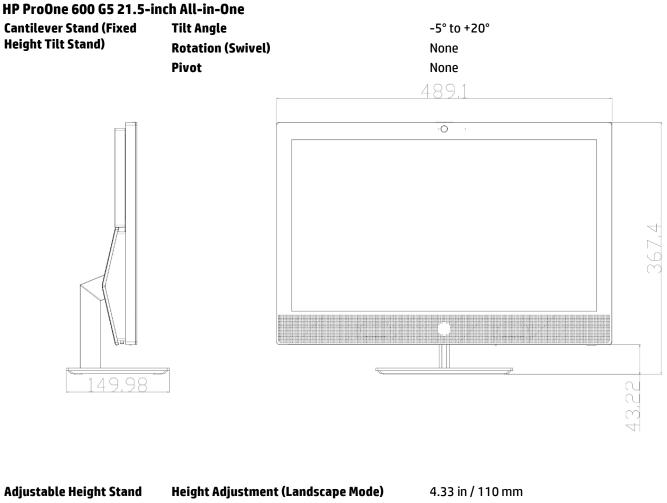
, , , , ,	•
Туре	IPS WLED Backlit LCD
Active area (mm)	476.064 x 267.786
Native Resolution (HxV)	1920 x 1080
Refresh Rate	60 Hz @ 1920 x 1080
Aspect ratio	16:9
Pixel pitch (HxV)(mm)	0.24795 x 0.24795
Contrast ratio (typical)	1000:1
Brightness (typical)	250nits
Viewing angle (typical) (HxV)	178°x 178°
Backlight lamp life (to half brightness)	30,000 hours minimum
Color support	Up to 16.7 million colors with the use of FRC technology
Color gamut (typical)	NTSC 72%
Anti-glare	Yes
Response Time	14ms (Typical)
Default color temperature	Warm (6500K)

1. All specifications represent the typical specifications provided by HP's component manufacturers; actual performance may vary either higher or lower.



Technical Specifications – All-in-One Stand Specifications

ALL-IN-ONE STAND SPECIFICATIONS

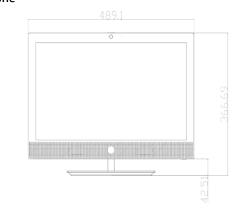


Height Adjustment (Landscape Mode) Height Adjustment (Portrait Mode) Tilt Angle Rotation (Swivel) Pivot





Pivot 489.1





Technical Specifications – Graphics

GRAPHICS

Intel® UHD Graphics (integra	ated)
Graphics Controller	Integrated
DisplayPort™	Multimode capable; supports HDCP, Display Port Audio (2 streams), HBR2 link rates and Multi- Stream Technology for a maximum of 3 displays connected to any output controlled by Intel® Graphics
HDMI	Supports HDMI 2.0a features Supports HDCP 2.2 Supports audio over HDMI
VGA	VGA output
USB-C™ DP Alt Mode	DisplayPort™ over the USB-C™ module
Memory	The actual amount of maximum graphics memory can be >4GB. System memory is allocated for graphics as needed using Intel's Dynamic Video Memory Technology (DVMT), to provide an optimal balance between graphics and system memory use.
Maximum Color Depth	up to 10 bits/color
Graphics/Video API Support	HEVC 10b Enc/Dec HW VP9 10b Dec HW HDR Rec. 2020 DX12
Max. Resolution (VGA)	2048 x 1536@60Hz
Max. Resolution (HDMI)	4096 x 2160@60Hz
Max. Resolution (DP)	4096 x 2160@60Hz

AMD® Radeon™ RX 550X 4 GB PCIe x16

Engine Clock	1183MHz
Memory Clock	6 Gbps
Memory Size(width)	4 GB(128-bit)
Memory Type	GDDR5
Max. Resolution(HDMI)	4096x2160 @ 60Hz
Max. Resolution(DP)	5120x2880 @ 60Hz
Multi Display Support	2 displays
HDCP Compliance	Yes
Rear I/O connectors(bracket)	HDMI, DP
Cooling(active/passive)	Active fan-sink (Active cooling with dynamic speed)
Total power consumption(W)	<50W
PCB form-factor with bracket	LP (low profile) PCB with FH/LP bracket

AMD® Radeon™ RX 580 8GB GDDR5 Graphics Card

Engine Clock	1266 MHz
Memory Clock	4000 MHz
Memory Size(width)	8 GB (256-bit)
Memory Type	256M x 32 GDDR5
Max. Resolution(HDMI)	4096x2160@60Hz
Memory Size(width) Memory Type	8 GB (256-bit) 256M x 32 GDDR5



Technical Specifications – Graphics

Max. Resolution(DP)	5120x3200@60Hz
Multi Display Support	4 displays
HDCP Compliance	Yes
Rear I/O connectors(bracket)	HDMI + DPx3
Cooling(active/passive)	Active fan-sink (Active cooling with dynamic speed)
Total power consumption(W)	<150W
PCB form-factor with bracket	ATX (Full height) PCB with ATX dual slot bracket

AMD® Radeon™ R7 430 2GB VGA+DP 64bit Graphics Card

Engine Clock	780 MHz
Memory Clock	1100 MHz
Memory Size(width)	2 GB(64-bit)
Memory Type	256M x 32 GDDR5
Max. Resolution(HDMI)	2048x1536
Max. Resolution(DP)	4096x2160@60Hz
Multi Display Support	2 displays
HDCP Compliance	Yes
Rear I/O connectors(bracket)	VGA+DP
Cooling(active/passive)	Active fan-sink (Active cooling with dynamic speed)
Total power consumption(W)	<50W
PCB form-factor with bracket	LP PCB with FH/LP bracket

AMD® Radeon™ R7 430 2GB GDDR5 2DP 64 bit Graphics Card

	•
Engine Clock	780 MHz
Memory Clock	1100 MHz
Memory Size(width)	2 GB(64-bit)
Memory Type	256M x 32 GDDR5
Max. Resolution(DP)	4096x2160@60Hz
Multi Display Support	2 displays
HDCP Compliance	yes
Rear I/O connectors(bracket)	DPx2
Cooling(active/passive)	Active fan-sink (Active cooling with dynamic speed)
Total power consumption(W)	<50W
PCB form-factor with bracket	LP PCB with FH/LP bracket

AMD Radeon™ 520 1GB Graphics Card

Engine Clock	780 MHz
Memory Clock	1100 MHz
Memory Size(width)	1 GB (32-bit)
Memory Type	256M x 32 GDDR5
Max. Resolution(DP)	2048x1536@60Hz
Multi Display Support	2 displays
HDCP Compliance	Yes
Rear I/O connectors(bracket)	VGA+DP



Technical Specifications – Graphics

Cooling(active/passive)	Active fan-sink (Active cooling with dynamic speed)
Total power consumption(W)	<50W
PCB form-factor with bracket	LP PCB with FH/LP bracket

AMD Radeon™ 535 with 2 GB GDDR5 Graphics Card

Memory	2 GB 64-bit wide frame buffer operating at 1125MHz.
Controller Clock Speed	AMD Radeon™ 535 GPU operating at 1024 MHz
Architecture	Hybrid Graphics AMD GPU uses Intel graphics controller for display control
Bus Connection	PCIE 3.0 x8
Graphics /API support	DIRECTX 12, Open GL 4.5, Open CL2.0, UVD
Display support	Same as for the Intel integrated graphics solution
Max. Resolution (HDMI)	4096 X 2160@60Hz
Max. Resolution (DP)	4096 X 2160@60Hz

NVIDIA® GeForce® GT 730 2GB DP DVI PCIe x8 Graphics Card

Engine Clock	902 MHz
Memory Clock	1250 MHz
Memory Size(width)	2 GB (64-bit)
Memory Type	256Mx32 GDDR5
Max. Resolution(DVI)	2560 x 1600 x 30 bpp @ 60Hz (Dual Link)
Max. Resolution(DP)	4096 x 2160 x 24 bpp @ 60 Hz (DP1.2)
Multi Display Support	Up to 2 displays
HDCP Compliance	Yes
Rear I/O connectors(bracket)	DL DVI-I + DP
Cooling(active/passive)	Active fan-sink (Active cooling with dynamic speed)
Total power consumption(W)	35 W
PCB form-factor with bracket	2-pin fan connector for fan sink power/speed control
Engine Clock	902 MHz

NVIDIA® GeForce® RTX 2060 6 GB Graphics Card

	· · · • • · · ·
Engine Clock	1680 MHz
Memory Clock	7000 MHz
Memory Size(width)	6 GB(192-bit)
Memory Type	256M x 32 GDDR6
Max. Resolution(DVI)	2560x1600@60Hz
Max. Resolution(HDMI)	4096x2160@60Hz
Max. Resolution(DP)	7680x4320@60Hz
Multi Display Support	3 displays
HDCP Compliance	Yes
Rear I/O connectors(bracket)	DVI+HDMI+DP
Cooling(active/passive)	Active fan-sink (Active cooling with dynamic speed)
Total power consumption(W)	<170W
PCB form-factor with bracket	ATX (Full height) PCB with ATX dual slot bracket



HARD DISK AND SOLID STATE STORAGE

500 GB 7200RPM 3.5in SATA HDD

Capacity	500 GB
Rotational Speed	7,200 rpm
Interface	SATA 6.0 Gb/s
Buffer Size	32 MB
Logical Blocks	976,773,168
Seek Time	11 ms (Average)
Height	1 in/2.54 cm
Width	Media diameter: 3.5 in/8.89 cm Physical size: 4 in/10.2 cm
Operating Temperature	41° to 131° F (5° to 55° C)

NOTE: For hard drives and solid state drives, GB = 1 billion bytes. TB = 1 trillion bytes. Actual formatted capacity is less. Up to 36 GB (for Windows 10) of system disk is reserved for the system recovery software.

1 TB 7200RPM 3.5in SATA HDD

Capacity	1 TB
Rotational Speed	7,200 rpm
Interface	SATA 6 Gb/s
Buffer Size	64 MB
Logical Blocks	1,953,525,168
Seek Time	11 ms (Average)
Height	1 in/2.54 cm
Width (nominal)	Media diameter: 3.5 in/8.89 cm Physical size: 4 in/10.2 cm
Operating Temperature	41° to 131° F (5° to 55° C)

NOTE: For hard drives and solid state drives, GB = 1 billion bytes. TB = 1 trillion bytes. Actual formatted capacity is less. Up to 36 GB (for Windows 10) of system disk is reserved for the system recovery software.

2 TB 7200RPM 3.5in SATA HDD

Capacity	2 TB
Rotational Speed	7,200 rpm
Interface	SATA 6 Gb/s
Buffer Size	64 MB
Logical Blocks	1,953,525,168
Seek Time	11 ms (Average)
Height	1.028 in/26.11 mm
Width (nominal)	4.0 in/101.6 mm
Operating Temperature	41° to 131° F (5° to 55° C)

NOTE: For hard drives and solid state drives, GB = 1 billion bytes. TB = 1 trillion bytes. Actual formatted capacity is less. Up to 36 GB (for Windows 10) of system disk is reserved for the system recovery software.



500 GB 7200RPM 2.5in SATA HDD

Capacity	500 GB
Rotational Speed	7,200 rpm
Interface	SATA 6 Gb/s
Buffer Size	32 MB
Logical Blocks	976,773,168
Seek Time	12 ms (Average)
Height	0.267 in/6.8 mm (nominal)
Width (nominal)	2.75 in/70 mm (nominal)
Operating Temperature	41° to 131° F (5° to 55° C)

NOTE: For hard drives and solid state drives, GB = 1 billion bytes. TB = 1 trillion bytes. Actual formatted capacity is less. Up to 36 GB (for Windows 10) of system disk is reserved for the system recovery software.

1 TB 7200RPM 2.5in SATA HDD

Capacity	1 TB
Rotational Speed	7,200 rpm
Interface	SATA 6 Gb/s
Buffer Size	32 MB
Logical Blocks	1,953,525,168
Seek Time	12 ms (Average)
Height	0.374 in/9.5 mm (nominal)
Width (nominal)	2.75 in/70 mm (nominal)
Operating Temperature	41° to 131° F (5° to 55° C)

NOTE: For hard drives and solid state drives, GB = 1 billion bytes. TB = 1 trillion bytes. Actual formatted capacity is less. Up to 36 GB (for Windows 10) of system disk is reserved for the system recovery software.

2 TB 5400RPM 2.5in SATA HDD

Capacity	2 TB
Rotational Speed	5,400 rpm
Interface	SATA 6 Gb/s
Buffer Size	128 MB
Logical Blocks	3,907,050,336
Seek Time	12 ms (Average)
Height	0.374 in/9.5 mm (nominal)
Width (nominal)	2.75 in/70 mm (nominal)
Operating Temperature	41° to 131° F (5° to 55° C)

NOTE: For hard drives and solid state drives, GB = 1 billion bytes. TB = 1 trillion bytes. Actual formatted capacity is less. Up to 36 GB (for Windows 10) of system disk is reserved for the system recovery software.

500 GB 7200RPM 2.5in Self Encrypted OPAL2 SATA HDD

Capacity



Technical Specifications – Storage

Architecture	Self-Encrypting (SED) Solid State Drive with SATA interface
Interface	SATA 6 Gb/s
Buffer Size	32 MB
Logical Blocks	976,773,168
Seek Time	12 ms (Average)
Height	0.267 in/6.8 mm (nominal)
Width	2.75 in/70 mm (nominal)
Operating Temperature	41° to 131° F (5° to 55° C)

NOTE: For hard drives and solid state drives, GB = 1 billion bytes. TB = 1 trillion bytes. Actual formatted capacity is less. Up to 36 GB (for Windows 10) of system disk is reserved for the system recovery software.

500 GB 7200RPM 2.5in Self Encrypted Federal Information Processing Standard SATA HDD

Capacity	500 GB
Architecture	Self-Encrypting (SED) Solid State Drive with SATA interface
Interface	SATA 6 Gb/s
Buffer Size	32 MB
Logical Blocks	976,773,168
Seek Time	12 ms (Average)
Height	0.267 in/6.8 mm (nominal)
Width	2.75 in/70 mm (nominal)
Operating Temperature	41° to 131° F (5° to 55° C)

NOTE: For hard drives and solid state drives, GB = 1 billion bytes. TB = 1 trillion bytes. Actual formatted capacity is less. Up to 36 GB (for Windows 10) of system disk is reserved for the system recovery software.



Technical Specifications – Storage

256 GB 2.5in SATA Three Layer Cell SSD

Drive Weight	<62g
Capacity	256 GB
Height	7mm
Length	100.45mm
Width	69.85mm
Interface	SATA 3.0 (6Gb/s)
Maximum Sequential Read	Up to 530MB/s
Maximum Sequential Write	Up to 450MB/s
Logical Blocks	500,118,192
Operating Temperature	0° to 70°C (32° to 158°F) [ambient temp]
Features	DIPM; TRIM

NOTE: For hard drives and solid state drives, GB = 1 billion bytes. TB = 1 trillion bytes. Actual formatted capacity is less. Up to 36 GB (for Windows 10) of system disk is reserved for the system recovery software.

512 GB 2.5in SATA Three Layer Cell SSD

Drive Weight	<50g
Capacity	512 GB
Height	7mm
Length	100.45mm
Width	69.85mm
Interface	SATA 3.0 (6Gb/s)
Maximum Sequential Read	Up to 530MB/s
Maximum Sequential Write	Up to 500MB/s
Logical Blocks	1,000,215,216
Operating Temperature	0° to 70°C (32° to 158°F) [ambient temp]
Features	DIPM; TRIM

NOTE: For hard drives and solid state drives, GB = 1 billion bytes. TB = 1 trillion bytes. Actual formatted capacity is less. Up to 36 GB (for Windows 10) of system disk is reserved for the system recovery software.

256 GB 2.5in SATA Self Encrypted OPAL2 Three Layer Cell SSD

Drive Weight	<50g
Capacity	256 GB
Height	7mm
Length	100.45mm
Width	69.85mm
Interface	SATA 3.0 (6Gb/s)
Maximum Sequential Read	Up to 530MB/s
Maximum Sequential Write	Up to 500MB/s
Logical Blocks	500,118,192
Operating Temperature	0° to 70°C (32° to 158°F) [ambient temp]
Features	DIPM; TRIM; TCG-OPAL2.0 security



Technical Specifications – Storage

NOTE: For hard drives and solid state drives, GB = 1 billion bytes. TB = 1 trillion bytes. Actual formatted capacity is less. Up to 36 GB (for Windows 10) of system disk is reserved for the system recovery software.

512 GB 2.5in SATA Self Encrypted OPAL2 Three Layer Cell SSD

Drive Weight	<50g
Capacity	512 GB
Height	7mm
Length	100.45mm
Width	69.85mm
Interface	SATA 3.0 (6Gb/s)
Maximum Sequential Read	Up to 530MB/s
Maximum Sequential Write	Up to 500MB/s
Logical Blocks	1,000,215,216
Operating Temperature	0° to 70°C (32° to 158°F) [ambient temp]
Features	DIPM; TRIM; TCG-OPAL2.0 security

NOTE: For hard drives and solid state drives, GB = 1 billion bytes. TB = 1 trillion bytes. Actual formatted capacity is less. Up to 36 GB (for Windows 10) of system disk is reserved for the system recovery software.

256 GB 2.5in SATA Self Encrypted Federal Information Processing Standard SSD

Drive Weight	<40g
Capacity	256 GB
Height	7mm
Length	100.45mm
Width	69.85mm
Interface	SATA 3.0 (6Gb/s)
Maximum Sequential Read	Up to 530MB/s
Maximum Sequential Write	Up to 500MB/s
Logical Blocks	500,118,192
Operating Temperature	0° to 70°C (32° to 158°F) [ambient temp]
Features	DIPM; TRIM; FIPS 140-2 security

NOTE: For hard drives and solid state drives, GB = 1 billion bytes. TB = 1 trillion bytes. Actual formatted capacity is less. Up to 36 GB (for Windows 10) of system disk is reserved for the system recovery software.

512 GB 2.5in SATA Self Encrypted Federal Information Processing Standard SSD

Drive Weight	<45g
Capacity	512 GB
Height	7mm
Length	100.45mm
Width	69.85mm
Interface	SATA 3.0 (6Gb/s)
Maximum Sequential Read	Up to 530MB/s
Maximum Sequential Write	Up to 500MB/s



Technical Specifications – Storage

Logical Blocks	1,000,215,216
Operating Temperature	0° to 70°C (32° to 158°F) [ambient temp]
Features	DIPM; TRIM; FIPS 140-2 security

NOTE: For hard drives and solid state drives, GB = 1 billion bytes. TB = 1 trillion bytes. Actual formatted capacity is less. Up to 36 GB (for Windows 10) of system disk is reserved for the system recovery software.

256 GB M.2 2280 PCIe NVMe SSD

Drive Weight	< 10g
Capacity	256 GB
Height	2.38mm
Length	80mm
Width	22mm
Interface	PCIE Gen3
Maximum Sequential Read	Up to 1600MB/s
Maximum Sequential Write	Up to 780MB/s
Logical Blocks	500,118,192
Operating Temperature	0° to 70°C (32° to 158°F) [ambient temp]
Features	APST; ASPM L1.2; NVME spec 1.2

NOTE: For hard drives and solid state drives, GB = 1 billion bytes. TB = 1 trillion bytes. Actual formatted capacity is less. Up to 36 GB (for Windows 10) of system disk is reserved for the system recovery software.

512 GB M.2 2280 PCIe NVMe SSD

Drive Weight	< 10g
Capacity	512 GB
Height	2.38mm
Length	80mm
Width	22mm
Interface	PCIE Gen3
Maximum Sequential Read	Up to 1600MB/s
Maximum Sequential Write	Up to 860MB/s
Logical Blocks	1,000,215,216
Operating Temperature	0° to 70°C (32° to 158°F) [ambient temp]
Features	APST; ASPM L1.2; NVME spec 1.2

NOTE: For hard drives and solid state drives, GB = 1 billion bytes. TB = 1 trillion bytes. Actual formatted capacity is less. Up to 36 GB (for Windows 10) of system disk is reserved for the system recovery software.

128 GB M.2 2280 PCIe NVMe Three Layer Cell SSD

Drive Weight	< 10g
Capacity	128 GB
Height	2.38mm
Length	80mm
Width	22mm



Technical Specifications – Storage

Interface	PCIE Gen3x4
Maximum Sequential Read	Up to 2800MB/s
Maximum Sequential Write	Up to 600MB/s
Logical Blocks	250,069,680
Operating Temperature	0° to 70°C (32° to 158°F) [ambient temp]
Features	APST; ASPM L1.2; NVME spec 1.2

NOTE: For hard drives and solid state drives, GB = 1 billion bytes. TB = 1 trillion bytes. Actual formatted capacity is less. Up to 36 GB (for Windows 10) of system disk is reserved for the system recovery software.

256 GB M.2 2280 PCIe NVMe Three Layer Cell SSD

Drive Weight	< 10g
Capacity	256GB
Height	2.38mm
Length	80mm
Width	22mm
Interface	PCIE Gen3x4
Maximum Sequential Read	Up to 2700MB/s
Maximum Sequential Write	Up to 1000MB/s
Logical Blocks	500,118,192
Operating Temperature	0° to 70°C (32° to 158°F) [ambient temp]
Features	APST; ASPM L1.2; NVME spec 1.2

NOTE: For hard drives and solid state drives, GB = 1 billion bytes. TB = 1 trillion bytes. Actual formatted capacity is less. Up to 36 GB (for Windows 10) of system disk is reserved for the system recovery software.

512 GB M.2 2280 PCIe NVMe Three Layer Cell SSD

Drive Weight	< 10g
Capacity	512 GB
Height	2.38mm
Length	80mm
Width	22mm
Interface	PCIE Gen3x4
Maximum Sequential Read	Up to 2900MB/s
Maximum Sequential Write	Up to 1100MB/s
Logical Blocks	1,000,215,216
Operating Temperature	0° to 70°C (32° to 158°F) [ambient temp]
Features	APST; ASPM L1.2; NVME spec 1.2

NOTE: For hard drives and solid state drives, GB = 1 billion bytes. TB = 1 trillion bytes. Actual formatted capacity is less. Up to 36 GB (for Windows 10) of system disk is reserved for the system recovery software.

1 TB M.2 2280 PCIe NVMe Three Layer Cell SSD

Drive Weight	< 10g
Capacity	1 TB



Technical Specifications – Storage

Height	2.38mm
Length	80mm
Width	22mm
Interface	PCIE Gen3x4
Maximum Sequential Read	Up to 3480MB/s
Maximum Sequential Write	Up to 3037MB/s
Logical Blocks	2,000,409,264
Operating Temperature	0° to 70°C (32° to 158°F) [ambient temp]
Features	TRIM; ASPM L1.2

NOTE: For hard drives and solid state drives, GB = 1 billion bytes. TB = 1 trillion bytes. Actual formatted capacity is less. Up to 36 GB (for Windows 10) of system disk is reserved for the system recovery software.

256 GB M.2 2280 PCIe NVMe Self Encrypted OPAL2 Three Layer Cell SSD

Drive Weight	< 10g
Capacity	256 GB
Height	2.38mm
Length	80mm
Width	22mm
Interface	PCIE Gen3x4
Maximum Sequential Read	Up to 2700MB/s
Maximum Sequential Write	Up to 1000MB/s
Logical Blocks	500,118,192
Operating Temperature	0° to 70°C (32° to 158°F) [ambient temp]
Features	APST; ASPM L1.2; NVME spec 1.2; TCG-OPAL2 security

NOTE: For hard drives and solid state drives, GB = 1 billion bytes. TB = 1 trillion bytes. Actual formatted capacity is less. Up to 36 GB (for Windows 10) of system disk is reserved for the system recovery software.

512 GB M.2 2280 PCIe NVMe Self Encrypted OPAL2 Three Layer Cell SSD

Drive Weight	< 10g
Capacity	512 GB
Height	2.38mm
Length	80mm
Width	22mm
Interface	PCIE Gen3x4
Maximum Sequential Read	Up to 2900MB/s
Maximum Sequential Write	Up to 1100MB/s
Logical Blocks	1,000,215,216
Operating Temperature	0° to 70°C (32° to 158°F) [ambient temp]
Features	APST; ASPM L1.2; NVME spec 1.2; TCG-OPAL2 security

NOTE: For hard drives and solid state drives, GB = 1 billion bytes. TB = 1 trillion bytes. Actual formatted capacity is less. Up to 36 GB (for Windows 10) of system disk is reserved for the system recovery software.



256GB Intel® Optane™ Memory H10 with Solid State Storage

Drive Weight	< 10g
Capacity	256 GB
Height	2.38mm
Length	80mm
Width	22mm
Interface	PCIE Gen3
Maximum Sequential Read	Up to 1450MB/s
Maximum Sequential Write	Up to 500MB/s
Logical Blocks	500,118,192
Operating Temperature	0° to 70°C (32° to 158°F) [ambient temp]
Features	TRIM; ASPM L1.2

NOTE: For hard drives and solid state drives, GB = 1 billion bytes. TB = 1 trillion bytes. Actual formatted capacity is less. Up to 36 GB (for Windows 10) of system disk is reserved for the system recovery software.

HP 9.5mm Slim DVD-ROM Drive

Height	9.5 mm height	
Orientation	Either horizontal or vertical	
Interface type	SATA/ATAPI	
Dimensions (W x H x D)	5.04 x 0.37 x 5.0 in (128 x 9.5 x 127 mm) without bezel	
Weight (max)	Up to 0.31 lb (140g) without bezel	
Read Speeds	DVD+R/-R/+RW/ -RW/+R DL /-R DL Up to 8X DVD-ROM Up to 8X CD-ROM, CD-R Up to 24X CD-RW Up to 24X	
Access time		
(typical reads, including settling)	Random: DVD-ROM: 170 ms (typical), CD-ROM: 170 ms (typical) Full stroke: DVD-ROM: 320 ms (typical), CD-ROM: 320 ms (typical)	
Power	Source Slimline SATA DC power receptacle DC Power Requirement 5 VDC ± 5%-100 mV ripple p-p DC Current 5 VDC (< 1000 mA typical, 1600 mA maximum)	
Environmental conditions (operating - non-condensing)	Temperature 41° to 122° F (5° to 50° C) Relative Humidity 10% to 80% Maximum Wet Bulb Temperature 84° F (29° C)	

HP 9.5mm Slim DVD Writer Drive

Height	9.5 mm height	
Orientation	Either horizontal or vertical	
Interface type	SATA/ATAPI	
Disc recording capacity	ty Up to 8.5 GB DL or 4.7 GB standard	
Dimensions (W x H x D)	5.04 x 0.37 x 5.0 in (128 x 9.5 x 127 mm) without bezel	
Weight (max)	0.31 lb (140 g)	
Write Speeds	DVD-R DL - Up to 6X	
	DVD+R - Up to 8X	
	DVD+RW - Up to 8X	



	DVD+R DL - Up to 6X DVD-R - Up to 8X DVD-RW - Up to 6X CD-R - Up to 24X CD-RW - Up to 10X
Read Speeds	DVD-RW, DVD+RW - Up to 8X DVD-R DL, DVD+R DL - Up to 8X DVD+R, DVD-R - Up to 8X DVD-ROM DL, DVD-ROM - Up to 8X CD-ROM, CD-R - Up to 24X CD-RW - Up to 24X
Access time (typical reads, including settling)	Random DVD-ROM: 170 ms (typical), CD-ROM: 170 ms (typical) Full Stroke DVD-ROM: 320 ms (typical), CD-ROM: 320 ms (typical) Stop Time 6 seconds (typical)
Power	Source Slimline SATA DC power receptacle DC Power Requirement 5 VDC ± 5%-100 mV ripple p-p DC Current 5 VDC (< 1000 mA typical, 1600 mA maximum)
Environmental conditions (operating - non-condensing)	Temperature 41° to 122° F (5° to 50° C) Relative Humidity 10% to 80% Maximum Wet Bulb Temperature 84° F (29° C)

HP 9.5mm Slim Blu-Ray Writer Drive

The summation blue kay writer brive		
Height	9.5 mm height	
Orientation	Either horizontal or vertical	
Interface type	SATA/ATAPI	
Disc recording capacity	Up to 128 GB QL, 100 GB TL, 50 GB DL or 25 GB standard SL	
Dimensions (W x H x D)	5.04 x 0.37 x 5.0 in (128 x 9.5 x 127 mm) without bezel	
Weight (max)	0.29 lb (132 g)	
Write Speeds	BD-R SL/DL Up to 6X BD-R TL/QL Up to 4X BD-RE Up to 2X DVD-R Up to 8X DVD-RW Up to 6X DVD+R Up to 8X DVD+RW Up to 8X DVD-RAM Up to 5X CD-R Up to 24X CD-RW Up to 10X	
Read Speeds	BD-ROM Up to 6X BD-R Up to 6X BD-RE SL/DL Up to 6X BD-RE TL Up to 4X DVD-ROM Up to 8X DVD-R Up to 8X DVD-RW Up to 8X DVD+R Up to 8X DVD+RW Up to 8X BDMV (AACS Compliant Disc) Up to 6x/2x (Read/Play) DVD-RAM Up to 5x	



	DVD-Video (CSS Compliant Disc) Up to 8x/4x (Read/Play) CD-R/RW/ROM Up to 24x CD-DA (DAE) Up to 24X/10X (Read/Play)
Access time (typical reads, including settling)	Random BD-ROM: 205 ms (typical), DVD-ROM: 185 ms (typical), CD-ROM: 165 ms (typical) Full Stroke BD-ROM: 350 ms (typical), DVD-ROM: 345 ms (typical), CD-ROM: 340 ms (typical)
Power	Source Slimline SATA DC power receptacle DC Power Requirement 5 VDC ± 5%-100 mV ripple p-p DC Current 5 VDC -1200 mA typical, 2000 mA maximum
Environmental conditions (operating - non-condensing)	Temperature 41° to 122° F (5° to 50° C) Relative Humidity 10% to 80% Maximum Wet Bulb Temperature 84° F (29° C)



NETWORKING AND COMMUNICATIONS

	work Connection (standard)		
Connector	RJ-45		
System Interface	PCI (Intel proprietary) + SMBus		
Data rates supported	10 Mbit/s operation (10BASE-T; IEEE 802.3i; IEEE 802.3 clauses 13-14)		
	100 Mbit/s operation (100BASE-TX; IEEE 802.3u; IEEE 802.3 clauses 21-30)		
	1000 Mbit/s operation (1000BASE-T; IEEE 802.3ab; IEEE 802.3 clauses 40)		
	Auto-Negotiation (Automatic Speed Selection)		
	Full Duplex Operation at all Speeds, Half Duplex operation at 10 and 100 Mbit/s		
IEEE Compliance	IEEE 802.1p QoS (Quality of Service) Support		
	IEEE 802.1q VLAN support		
	IEEE 802.3x Flow Control (IEEE 802.3 clauses 31-32; configurable)		
	IEEE 802.3az EEE (Energy Efficient Ethernet)		
Performance	TCP/IP/UDP Checksum Offload (configurable)		
	Protocol Offload (ARP & NS)		
	Large send offload and Giant send offload		
	Receiving Side Scaling		
	Jumbo Frame 9K		
Power consumption	Cable Disconnection: 25mW		
	100Mbps Full Run: 450mW		
	1000bp Full Run: 1000mW		
	WoL Enable(S3/S4/S5): 50mW		
	WoL Disable(S3/S4/S5): 25mW		
Power	ACPI compliant – multiple power modes		
Management	Situation-sensitive features reduce power consumption		
	Advanced link down power saving for reducing link down power consumption		
Management Interface	Auto MDI/MDIX Crossover cable detection		
IT Manageability	Wake-on-LAN from standby and hibernation (Magic Packet and Microsoft Wake-Up Frame);		
	Wake-on-LAN from off (Magic Packet only)		
	PXE 2.1 Remote Boot		
	Statistics Gathering (SNMP MIB II, Ethernet-like MIB, Ethernet MIB (802.3x, clause 30))		
	Comprehensive diagnostic and configuration software suite		
	Virtual Cable Doctor for Ethernet cable status		
Security & Manageability	Intel [®] vPro™ support with appropriate Intel [®] chipset components		

Intel® I210-T1 PCIe x1 Gigabit Network Interface Card (optional)

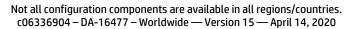
Connector	RJ-45	
System Interface	PCI (Intel proprietary) + SMBus	
Data rates supported	10 Mbit/s operation (10BASE-T; IEEE 802.3i; IEEE 802.3 clauses 13-14)	
	100 Mbit/s operation (100BASE-TX; IEEE 802.3u; IEEE 802.3 clauses 21-30)	
	1000 Mbit/s operation (1000BASE-T; IEEE 802.3ab; IEEE 802.3 clauses 40)	
	Auto-Negotiation (Automatic Speed Selection)	
	Full Duplex Operation at all Speeds, Half Duplex operation at 10 and 100 Mbit/s	
IEEE Compliance	IEEE 802.1p QoS (Quality of Service) Support	
	IEEE 802.1q VLAN support	
	IEEE 802.3x Flow Control (IEEE 802.3 clauses 31-32; configurable)	
	IEEE 802.3az EEE (Energy Efficient Ethernet)	
Performance	TCP/IP/UDP Checksum Offload (configurable)	
	Protocol Offload (ARP & NS)	
	Large send offload and Giant send offload	
	Receiving Side Scaling	
	Jumbo Frame 9K	



(III)

Power consumption Cable Disconnetion: 25mW		
-	100Mbps Full Run: 450mW	
	1000bp Full Run: 1000mW	
	WoL Enable(S3/S4/S5): 50mW	
	WoL Disable(S3/S4/S5): 25mW	
Power	ACPI compliant – multiple power modes	
Management	Situation-sensitive features reduce power consumption	
	Advanced link down power saving for reducing link down power consumption	
Management Interface	Auto MDI/MDIX Crossover cable detection	
IT Manageability	geability Wake-on-LAN from standby and hibernation (Magic Packet and Microsoft Wake-Up Frame)	
	Wake-on-LAN from off (Magic Packet only)	
	PXE 2.1 Remote Boot	
	Statistics Gathering (SNMP MIB II, Ethernet-like MIB, Ethernet MIB (802.3x, clause 30))	
	Comprehensive diagnostic and configuration software suite	
	Virtual Cable Doctor for Ethernet cable status	
Security & Manageability	Intel [®] vPro™ support with appropriate Intel [®] chipset components	

Intel® 9560 802.11ac 2x2 with Bluetooth® M.2 Combo Card vPro™		
Vireless LAN Standards IEEE 802.11a		
	IEEE 802.11b	
	IEEE 802.11g	
	IEEE 802.11n	
	IEEE 802.11ac	
Interoperability	Wi-Fi certified	
Frequency Band	802.11b/g/n	
	• 2.402 – 2.482 GHz	
	802.11a/n	
	• 4.9 – 4.95 GHz (Japan)	
	• 5.15 – 5.25 GHz	
	• 5.25 – 5.35 GHz	
	• 5.47 – 5.725 GHz	
	• 5.825 – 5.850 GHz	
Data Rates	• 802.11b: 1, 2, 5.5, 11 Mbps	
	• 802.11g: 6, 9, 12, 18, 24, 36, 48, 54 Mbps	
	• 802.11a: 6, 9, 12, 18, 24, 36, 48, 54 Mbps	
	• 802.11n: MCS 0 ~ MCS 15, (20MHz, and 40MHz)	
	• 802.11ac : MCS0 ~ MCS9, (1SS, and 2SS) (20MHz, 40MHz, ,80MHz & 160MHz)	
Modulation	Direct Sequence Spread Spectrum	
	BPSK, QPSK, CCK, 16-QAM, 64-QAM, 256-QAM	
Security	 IEEE and WiFi compliant 64 / 128 bit WEP encryption for a/b/g mode only 	
	AES-CCMP: 128 bit in hardware	
	802.1x authentication	
	• WPA, WPA2: 802.1x. WPA-PSK, WPA2-PSK, TKIP, and AES.	
	WPA2 certification	
	• IEEE 802.11i	
	 Cisco Certified Extensions, all versions through CCX4 and CCX Lite 	
	• WAPI	
Network Architecture	Ad-hoc (Peer to Peer)	
Models	Infrastructure (Access Point Required)	
Roaming	IEEE 802.11 compliant roaming between access points	
Output Power	• 802.11b : +18.5dBm minimum	
	• 802.11g : +17.5dBm minimum	
	• 802.11a : +18.5dBm minimum	
	• 802.11n HT20(2.4GHz) : +15.5dBm minimum	



	Selective Suspend 17 mW		
• • • •	Peak (Rx) 230 mW		
Power Consumption	Peak (Tx) 330 mW		
Transmit Power	The Bluetooth® component shall operate as a Class II Bluetooth® device with a maximum transmit power of +4 dBm for BR and EDR.		
Tuonom ¹ t Do	864 kbps symmetr		
	Legacy : Asynchronous Connection Less links 2178.1 kbps/177.1 kbps asymmetric (3-DH5) o		
	Legacy : Synchronous Connection Oriented links up to 3, 64 kbps, voice channels		
BLE : 1 Mbps data rate; throughput up to 0.2 Mbps		ate; throughput up to 0.2 Mbps	
Data Rates and Throughput	Legacy : 3 Mbps da	ta rate; throughput up to 2.17 Mbps	
	BLE : 0~39 (2 MHz/CH)		
Number of Available Channels	Legacy : 0~79 (1 MHz/CH)		
Frequency Band	2402 to 2480 MHz		
Bluetooth [®] Specification	4.0/4.1/4.2/5.0 Compliant		
HP Integrated Module with Blu	etooth [®] 4.0/4.1/4.2	2/5.0 Wireless Technology	
LED Activity		o OFF; LED White – Radio ON	
	Non-operating	0 to 50,000 ft (15,240 m)	
Altitude	Operating	0 to 10,000 ft (3,048 m)	
Humidity	Operating Non-operating	10% to 90% (non-condensing) 5% to 95% (non-condensing)	
	Non-operating	-40° to 176° F (-40° to 80° C)	
Temperature	Operating	14° to 158° F (–10° to 70° C)	
Operating Voltage	3.3v +/- 9%		
Weight	Type 2230 : 2.8g		
Dimensions	Type 2230 : 2.3 x 22.0 x 30.0 mm		
Form Factor	PCI-Express M.2 MiniCard		
	Two embedded dual band 2.4/5 GHz antennas are provided to the card to su MIMO communications and Bluetooth communications		
	Two embedded du	ial hand 2 4/5 GHz antennas are provided to the card to support WI AN	
Antenna type	High efficiency antenna with spatial diversity, mounted in the display enclosure		
• • •		-59dBm maximum	
	,	-84dBm maximum	
		-64dBm maximum	
		-67dBm maximum	
		ps : -72dBm maximum	
		s : -86dBm maximum	
		: -84dBm maximum	
Receiver Sensitivity		-93.5dBm maximum	
Power Management		ess compliant power management power saving mode	
Bower Management		occ compliant power management	
	Radio disabled 8	3 mW	
	 Connected Stand 	•	
	 Idle mode (PSP) 180 mW (WLAN Associated) Idle mode 50 mW (WLAN unassociated) 		
· · · · · · · · · · · · · · · · · · ·	Receive mode 1.6 W		
Power Consumption	• Transmit mode 2.0 W		
	• 802.11ac VHT160(5GHz) : +11.5dBm minimum		
	 802.11n HT40(5GHz) : +14.5dBm minimum 802.11ac VHT80(5GHz) : +11.5dBm minimum 		
	• 802.11n HT20(5GHz) : +15.5dBm minimum		



Bluetooth® Software Supported Link Topology	Microsoft Windows Bluetooth® Software	
Power Management	Microsoft Windows ACPI, and USB Bus Support	
Certifications	FCC (47 CFR) Part 15C, Section 15.247 & 15.249	
	ETS 300 328, ETS 300 826	
	Low Voltage Directive IEC950	
	UL, CSA, and CE Mark	
Bluetooth Profiles Supported	BT4.1-ESR 5/6/7 Compliance	
	LE Link Layer Ping	
	LE Dual Mode	
	LE Link Layer	
	LE Low Duty Cycle Directed Advertising	
	LE L2CAP Connection Oriented Channels	
	Train Nudging & Interlaced Scan	
	BT4.2 ESR08 Compliance	
	LE Secure Connection- Basic/Full	
	LE Privacy 1.2 –Link Layer Privacy	
	LE Privacy 1.2 – Extended Scanner Filter Policies	
	LE Data Packet Length Extension	
	FAX Profile (FAX)	
	Basic Imaging Profile (BIP)2	
	Headset Profile (HSP)	
	Hands Free Profile (HFP)	
	Advanced Audio Distribution Profile (A2DP)	
Security & Manageability	Intel® vPro™ support with appropriate Intel® chipset components	

Intel® 9560 802.11ac 2x2 wi	th Bluetooth® M.2 Combo Card non-vPro™	
Wireless LAN Standards	IEEE 802.11a	
	IEEE 802.11b	
	IEEE 802.11g	
	IEEE 802.11n	
	IEEE 802.11ac	
Interoperability	Wi-Fi certified	
Frequency Band	802.11b/g/n	
	• 2.402 – 2.482 GHz	
	802.11a/n	
	• 4.9 – 4.95 GHz (Japan)	
	• 5.15 – 5.25 GHz	
	• 5.25 – 5.35 GHz	
	• 5.47 – 5.725 GHz	
	• 5.825 – 5.850 GHz	
Data Rates	• 802.11b: 1, 2, 5.5, 11 Mbps	
	• 802.11g: 6, 9, 12, 18, 24, 36, 48, 54 Mbps	
	• 802.11a: 6, 9, 12, 18, 24, 36, 48, 54 Mbps	
	• 802.11n: MCS 0 ~ MCS 15, (20MHz, and 40MHz)	
	• 802.11ac : MCS0 ~ MCS9, (1SS, and 2SS) (20MHz, 40MHz, , 80MHz & 160MHz)	
Modulation	Direct Sequence Spread Spectrum	
	BPSK, QPSK, CCK, 16-QAM, 64-QAM, 256-QAM	
Security	• IEEE and WiFi compliant 64 / 128 bit WEP encryption for a/b/g mode only	
	AES-CCMP: 128 bit in hardware	
	• 802.1x authentication	
	• WPA, WPA2: 802.1x. WPA-PSK, WPA2-PSK, TKIP, and AES.	
	WPA2 certification	



	• IEEE 802.11i		
	Cisco Certified Extensions, all versions through CCX4 and CCX Lite		
	• CISCO Certified Extensions, all versions through CCX4 and CCX Lite • WAPI		
Network Architecture	Ad-hoc (Peer to Peer)		
Models			
Roaming	Infrastructure (Access Point Required)		
Output Power	IEEE 802.11 compliant roaming between access points • 802.11b : +18.5dBm minimum		
output Power	• 802.11g : +17.5dBm minimum		
	• 802.11a : +18.5dBm minimum		
	• 802.11n HT20(2.4GHz) : +15.5dBm minimum		
	• 802.11n H120(2.4GHz) : +15.5dBm minimum		
	• 802.11n H140(2.4GHz) : +14.5dBm minimum • 802.11n HT20(5GHz) : +15.5dBm minimum		
		GHz) : +14.5dBm minimum	
		(5GHz) : +11.5dBm minimum	
		0(5GHz) : +11.5dBm minimum	
Power Consumption	Transmit mode2		
	Receive mode	-	
		180 mW (WLAN Associated)	
		V (WLAN unassociated)	
	 Connected Stand 		
	 Radio disabled 8 		
Power Management	ACPI and PCI Expre	ess compliant power management	
-		power saving mode	
Receiver Sensitivity		-93.5dBm maximum	
	802.11b, 11Mbps	: -84dBm maximum	
	802.11a/g, 6Mbps	: -86dBm maximum	
	802.11a/g, 54Mbp	os : -72dBm maximum	
	802.11n, MCS07 : -67dBm maximum		
	802.11n, MCS15 : -64dBm maximum		
	802.11ac, MCS0 : -84dBm maximum		
	802.11ac, MCS9 : -59dBm maximum		
Antenna type	High efficiency antenna with spatial diversity, mounted in the display enclosure		
		al band 2.4/5 GHz antennas are provided to the card to support WLAN	
	MIMO communications and Bluetooth communications		
Form Factor	PCI-Express M.2 MiniCard		
Dimensions	Type 2230: 2.3 x 22.0 x 30.0 mm		
Weight	Type 2230: 2.8g		
Operating Voltage	3.3v +/- 9%		
Temperature	Operating	14° to 158° F (–10° to 70° C)	
· · · · ·	Non-operating	-40° to 176° F (-40° to 80° C)	
Humidity	Operating	10% to 90% (non-condensing)	
	Non-operating	5% to 95% (non-condensing)	
Altitude	Operating	0 to 10,000 ft (3,048 m)	
	Non-operating 0 to 50,000 ft (15,240 m)		
LED Activity	LED Amber – Radio OFF; LED White – Radio ON		
HP Integrated Module with Blueto	oth [®] 4.0/4.1/4.2/	5.0 Wireless Technology	
Bluetooth [®] Specification	4.0/4.1/4.2/5.0 Compliant		
Frequency Band	2402 to 2480 MHz		
Number of Available Channels	Legacy : 0~79 (1 MHz/CH)		
	BLE : 0~39 (2 MHz/CH)		
Data Rates and Throughput			
Bata Nates and Throughput	Legacy : 3 Mbps data rate; throughput up to 2.17 Mbps		
	BLE : 1 Mbps data rate; throughput up to 0.2 Mbps		
	Legacy : Synchronous Connection Oriented links up to 3, 64 kbps, voice channels		



Not all configuration components are available in all regions/countries. c06336904 – DA-16477 – Worldwide — Version 15 — April 14, 2020

	Legacy : Asynchronous Connection Less links 2178.1 kbps/177.1 kbps asymmetric (3-DH5) or 864 kbps symmetric (3-EV5)	
Transmit Power	The Bluetooth® component shall operate as a Class II Bluetooth® device with a maximum transmit power of +4 dBm for BR and EDR.	
Power Consumption	Peak (Tx) 330 mW Peak (Rx) 230 mW Selective Suspend 17 mW	
Bluetooth® Software Supported Link Topology	Microsoft Windows Bluetooth® Software	
Power Management	Microsoft Windows ACPI, and USB Bus Support	
Certifications	FCC (47 CFR) Part 15C, Section 15.247 & 15.249 ETS 300 328, ETS 300 826 Low Voltage Directive IEC950 UL, CSA, and CE Mark	
Bluetooth Profiles Supported	BT4.1-ESR 5/6/7 Compliance LE Link Layer Ping LE Dual Mode LE Link Layer LE Low Duty Cycle Directed Advertising LE L2CAP Connection Oriented Channels Train Nudging & Interlaced Scan BT4.2 ESR08 Compliance LE Secure Connection- Basic/Full LE Privacy 1.2 –Link Layer Privacy LE Privacy 1.2 –Link Layer Privacy LE Privacy 1.2 –Extended Scanner Filter Policies LE Data Packet Length Extension FAX Profile (FAX) Basic Imaging Profile (BIP)2 Headset Profile (HSP) Hands Free Profile (HFP) Advanced Audio Distribution Profile (A2DP)	

Realtek RTL8822BE 802.11ac 2x2 with Bluetooth® M.2 Combo Card		
Wireless LAN Standards	IEEE 802.11a	
	IEEE 802.11b	
	IEEE 802.11g	
	IEEE 802.11n	
	IEEE 802.11ac	
Interoperability	Wi-Fi certified	
Frequency Band	802.11b/g/n	
	• 2.402 – 2.482 GHz	
	802.11a/n	
	• 4.9 – 4.95 GHz (Japan)	
	• 5.15 – 5.25 GHz	
	• 5.25 – 5.35 GHz	
	• 5.47 – 5.725 GHz	
	• 5.825 – 5.850 GHz	
Data Rates	• 802.11b: 1, 2, 5.5, 11 Mbps	
	• 802.11g: 6, 9, 12, 18, 24, 36, 48, 54 Mbps	
	• 802.11a: 6, 9, 12, 18, 24, 36, 48, 54 Mbps	
	• 802.11n: MCS 0 ~ MCS 15, (20MHz, and 40MHz)	
	• 802.11ac : MCS0 ~ MCS9, (1SS, and 2SS) (20MHz, 40MHz & 80MHz)	
Modulation	Direct Sequence Spread Spectrum	
	BPSK, QPSK, CCK, 16-QAM, 64-QAM, 256-QAM	



Security				
		AES-CCMP: 128 bit in hardware		
	802.1x authentic			
	 WPA, WPA2: 802.1x. WPA-PSK, WPA2-PSK, TKIP, and AES. WPA2 certification 			
		• WPA2 Certification • IEEE 802.11i		
	Cisco Certified Extensions, all versions through CCX4 and CCX Lite			
	• WAPI			
Network Architecture	Ad-hoc (Peer to Pe	•		
Models		cess Point Required)		
Roaming		liant roaming between access points		
Output Power	• 802.11b : +18.5c			
	• 802.11g : +17.5c			
	• 802.11a : +18.5c			
		4GHz) : +15.5dBm minimum		
		4GHz) : +14.5dBm minimum		
		GHz) : +15.5dBm minimum		
		GHz) : +14.5dBm minimum		
		(5GHz) : +11.5dBm minimum		
		O(5GHz) : +11.5dBm minimum		
Power Consumption	 Transmit mode2 			
	Receive mode	-		
		180 mW (WLAN Associated)		
		/ (WLAN unassociated)		
	 Connected Stand 			
	 Radio disabled 8 			
Power Management		ess compliant power management		
	802.11 compliant power saving mode			
Receiver Sensitivity	802.11b, 1Mbps : -93.5dBm maximum 802.11b, 11Mbps : -84dBm maximum 802.11a/g, 6Mbps : -86dBm maximum 802.11a/g, 54Mbps : -72dBm maximum			
	-	802.11n, MCS07 : -67dBm maximum 802.11n, MCS15 : -64dBm maximum 802.11ac, MCS0 : -84dBm maximum		
	-			
	-			
-		802.11ac, MCS9 : -59dBm maximum		
Antenna type	High efficiency antenna with spatial diversity, mounted in the display enclosure			
		al band 2.4/5 GHz antennas are provided to the card to support WLAN		
		ions and Bluetooth communications		
Form Factor	PCI-Express M.2 MiniCard			
Dimensions	Type 2230: 2.3 x 22.0 x 30.0 mm			
Weight	Туре 2230: 2.8g			
Operating Voltage	3.3v +/- 9%			
Temperature	Operating	14° to 158° F (–10° to 70° C)		
	Non-operating	–40° to 176° F (–40° to 80° C)		
Humidity				
	Non-operating	5% to 95% (non-condensing)		
Altitude	Operating 0 to 10,000 ft (3,048 m)			
	Non-operating 0 to 50,000 ft (15,240 m)			
LED Activity	LED Amber – Radi	LED Amber – Radio OFF; LED White – Radio ON		
HP Integrated Module with E	Bluetooth 4.0/4.1/4.2 V	Vireless Technology		
Bluetooth [®] Specification	4.0/4.1/4.2 Compli			
Frequency Band	-			
гі ециенсу вани	2402 to 2480 MHz			



Number of Available Channels	Legacy : 0~79 (1 MHz/CH) BLE : 0~39 (2 MHz/CH)	
Data Rates and Throughput	Legacy : 3 Mbps data rate; throughput up to 2.17 Mbps	
	BLE : 1 Mbps data rate; throughput up to 0.2 Mbps	
	Legacy : Synchronous Connection Oriented links up to 3, 64 kbps, voice channels. Legacy : Asynchronous Connection Less links 2178.1 kbps/177.1 kbps asymmetric (3-DH5) or 864 kbps symmetric (3-EV5)	
Transmit Power	The Bluetooth component shall operate as a Class II Bluetooth device with a maximum transmit power of + 4 dBm for BR and EDR.	
Power Consumption	Peak (Tx) 330 mW Peak (Rx) 230 mW Selective Suspend 17 mW	
Electrical Interface	USB 2.0 compliant	
Bluetooth [®] Software Supported Link Topology	Microsoft Windows Bluetooth® Software	
Power Management	Microsoft Windows ACPI, and USB Bus Support	
Certifications	FCC (47 CFR) Part 15C, Section 15.247 & 15.249 ETS 300 328, ETS 300 826 Low Voltage Directive IEC950 UL, CSA, and CE Mark	
Bluetooth Profiles Supported	BT4.1-ESR 5/6/7 ComplianceLE Link Layer PingLE Dual ModeLE Link LayerLE Low Duty Cycle Directed AdvertisingLE L2CAP Connection Oriented ChannelsTrain Nudging & Interlaced ScanBT4.2 ESR08 ComplianceLE Secure Connection- Basic/FullLE Privacy 1.2 -Link Layer PrivacyLE Data Packet Length ExtensionFAX Profile (FAX)Basic Imaging Profile (BIP)2Headset Profile (HSP)Hands Free Profile (HFP)Advanced Audio Distribution Profile (A2DP)	

Realtek RTL8821CE 802.11ac 1x1 with Bluetooth® M.2 Combo Card		
Wireless LAN Standards	IEEE 802.11a	
	IEEE 802.11b	
	IEEE 802.11g	
	IEEE 802.11n	
	IEEE 802.11ac	
Interoperability	Wi-Fi certified	
Frequency Band	802.11b/g/n	
	• 2.402 – 2.482 GHz	
	802.11a/n	
	• 4.9 – 4.95 GHz (Japan)	
	• 5.15 – 5.25 GHz	
	• 5.25 – 5.35 GHz	
	• 5.47 – 5.725 GHz	
	• 5.825 – 5.850 GHz	
Data Rates	• 802.11b: 1, 2, 5.5, 11 Mbps	
	• 802.11g: 6, 9, 12, 18, 24, 36, 48, 54 Mbps	



LED Activity	LED Amber – Radio OFF; LED White – Radio ON Bluetooth® 4.0/4.1/4.2 Wireless Technology		
	Non-operating 0 to 50,000 ft (15,240 m)		
Altitude	Operating 0 to 10,000 ft (3,048 m)		
	Non-operating 5% to 95% (non-condensing)		
Humidity	Operating 10% to 90% (non-condensing)		
	Non-operating -40° to 176° F (-40° to 80° C)		
Temperature	Operating 14° to 158° F (–10° to 70° C)		
Operating Voltage	3.3v +/- 9%		
Weight	Type 2230 : 2.8g		
Dimensions	Type 2230 : 2.3 x 22.0 x 30.0 mm		
Form Factor	PCI-Express M.2 MiniCard		
P	communications and Bluetooth communications		
	One embedded dual band 2.4/5 GHz antenna is provided to the card to support WLAN		
Antenna type	High efficiency antenna.		
	802.11ac, MCS9 : -59dBm maximum		
	802.11ac, MCS0 : -84dBm maximum		
	802.11n, MCS15 : -64dBm maximum		
	802.11n, MCS07 : -67dBm maximum		
	802.11a/g, 54Mbps : -72dBm maximum		
	802.11a/g, 6Mbps : -86dBm maximum		
	802.11b, 11Mbps : -84dBm maximum		
Receiver Sensitivity	802.11b, 1Mbps : -93.5dBm maximum		
-	802.11 compliant power saving mode		
Power Management	ACPI and PCI Express compliant power management		
	• Radio disabled 8 mW		
	Connected Standby 10mW		
	Idle mode 50 mW (WLAN unassociated)		
	• Idle mode (PSP) 180 mW (WLAN Associated)		
	Receive mode 1.6 W		
Power Consumption	• Transmit mode2.0 W		
	• 802.11ac VHT80(5GHz) : +10dBm minimum		
	• 802.11n HT40(5GHz) : +10dBm minimum		
	• 802.11n HT20(5GHz) : +10dBm minimum		
	• 802.11n HT40(2.4GHz) : +12dBm minimum		
	• 802.11n HT20(2.4GHz) : +12dBm minimum		
	• 802.11a : +12dBm minimum		
output i onci	• 802.11g : +12dBm minimum		
Output Power	• 802.11b : +14dBm minimum		
Roaming	IEEE 802.11 compliant roaming between access points		
Models	Infrastructure (Access Point Required)		
Network Architecture	• WAPI Ad-hoc (Peer to Peer)		
	 Cisco Certified Extensions, all versions through CCX4 and CCX Lite WARL 		
	• IEEE 802.11i		
	WPA2 certification		
	• WPA, WPA2: 802.1x. WPA-PSK, WPA2-PSK, TKIP, and AES.		
	802.1x authentication		
	AES-CCMP: 128 bit in hardware		
Security	 IEEE and WiFi compliant 64 / 128 bit WEP encryption for a/b/g mode only 		
	BPSK, QPSK, CCK, 16-QAM, 64-QAM, 256-QAM		
Modulation	Direct Sequence Spread Spectrum		
	• 802.11ac : MCS0 ~ MCS9, (1SS, and 2SS) (20MHz, 40MHz, and 80MHz)		
	• 802.11n: MCS 0 ~ MCS 15, (20MHz, and 40MHz)		
	• 802.11a: 6, 9, 12, 18, 24, 36, 48, 54 Mbps		



Bluetooth [®] Specification	4.0/4.1/4.2 Compliant	
Frequency Band	2402 to 2480 MHz	
Number of Available Channels	Legacy : 0~79 (1 MHz/CH) BLE : 0~39 (2 MHz/CH)	
Data Rates and Throughput	Legacy : 3 Mbps data rate; throughput up to 2.17 Mbps	
	BLE : 1 Mbps data rate; throughput up to 0.2 Mbps	
	Legacy : Synchronous Connection Oriented links up to 3, 64 kbps, voice channels Legacy : Asynchronous Connection Less links 2178.1 kbps/177.1 kbps asymmetric (3-DH5) or 864 kbps symmetric (3-EV5)	
Transmit Power	The Bluetooth® component shall operate as a Class II Bluetooth® device with a maximum transmit power of +4 dBm for BR and EDR.	
Power Consumption	Peak (Tx) 330 mW	
	Peak (Rx) 230 mW	
	Selective Suspend 17 mW	
Electrical Interface	USB 2.0 compliant	
Bluetooth® Software Supported Link Topology	Microsoft Windows Bluetooth® Software	
Power Management	Microsoft Windows ACPI, and USB Bus Support	
Certifications	ETS 300 328, ETS 300 826	
	Low Voltage Directive IEC950	
	UL, CSA, and CE Mark	
Bluetooth Profiles Supported	BT4.1-ESR 5/6/7 Compliance	
	LE Link Layer Ping	
	LE Dual Mode	
	LE Link Layer	
	LE Low Duty Cycle Directed Advertising	
	LE L2CAP Connection Oriented Channels	
	Train Nudging & Interlaced Scan	
	BT4.2 ESR08 Compliance LE Secure Connection- Basic/Full	
	LE Privacy 1.2 –Link Layer Privacy	
	LE Privacy 1.2 –Etitik Layer Privacy LE Privacy 1.2 –Extended Scanner Filter Policies	
	LE Data Packet Length Extension	
	FAX Profile (FAX)	
	Basic Imaging Profile (BIP)2	
	Headset Profile (HSP)	
	Hands Free Profile (HFP)	
	Advanced Audio Distribution Profile (A2DP)	

Technical Specifications – Input/Output Devices

I/O DEVICES

HP Business Slim Standalone Wired Keyboard			
	Keys	104, 105, 106, 107, 109 layout (depending upon country)	
Physical Characteristics	Dimensions (L x W x H)	171.97 x 68.35 x 8.27 in (436.8± 1.5 x 137.6± 1.0 x 21.0± 1.0 cm)	
	Weight	1.32 lb (0.6± 0.08 kg)	
	Operating voltage	4.4-5.25VDC	
	Power consumption	50-mA maximum (with 5 VDC power supplied and three LEDs ON)	
Electrical	System interface	USB or PS/2	
	ESD	Contact Discharge: 2, 4,6,8KV Air Discharge: 2, 4, 8,10,12.5KV	
	EMI - RFI	Conforms to FCC rules for a Class B computing device	
	Keycaps	Low-profile design	
	Switch actuation	60±12.5g nominal peak force with tactile feedback	
Mechanical	Switch life	10 million keystrokes (Life tester)	
Mechanical	Switch type	Contamination-resistant switch membrane	
	Key-leveling mechanisms	For all double-wide and greater-length keys	
	Cable length	6 ft (1.8 m)	
	Acoustics	43-dBA maximum sound pressure level	
	Operating temperature	50° to 122° F (10° to 50° C)	
	Non-operating temperature	Minus 30 degrees to 60 degrees Celsius	
	Operating humidity	10% to 90% (non-condensing at ambient)	
	Non-operating humidity	20% to 80% (non-condensing at ambient)	
Environmental	Operating shock	40 g, six surfaces	
	Non-operating shock	80 g, six surfaces	
	Operating vibration	2-g peak acceleration	
	Non-operating vibration	4-g peak acceleration	
	Drop (out of box)	26 in (66 cm) on carpet, six-drop sequence	
	Drop (in box)	30 in (76.2 cm) on concrete, 16-drop sequence	
Approvals	UL, FCC, CE Mark, TUV GS, VCCI	UL, FCC, CE Mark, TUV GS, VCCI, BSMI, C-Tick, KC	
Ergonomic compliance	ANSI HFS 100, ISO 9241-4, and	1 TUVGS	

HP USB Business Slim Wire	ed SmartCard CCID Keyboard	
Physical Characteristics	Keys	104, 105, 109 layout (depending upon country)
	Dimensions (L x W x H)	17.34 x 5.68 x 0.78in (440.6 x 144.5 x 1.98 cm)
	Weight	1.32 lb (598g)
	Operating voltage	5 VDC, +/-5%
	Power consumption	100mA (All LED on)
Electrical	System interface	USB Type A plug connector
	ESD	Contact Discharge: 8 KV Air Discharge: 12.5 KV
	EMI - RFI	Conforms to FCC rules for a Class B computing device
	Keycaps	Low-profile design
	Switch actuation	60±10g nominal peak force with tactile feedback
Mechanical	Switch life	10 million keystrokes (Life tester)
riechanical	Switch type	Contamination-resistant switch membrane
	Key-leveling mechanisms	For all double-wide and greater-length keys
	Cable length	6 ft (1.8 m)
	Acoustics	43-dBA maximum sound pressure level
	Operating temperature	50° to 122° F (10° to 50° C)
	Non-operating temperature	-22° to 140° F (-30° to 60° C)
	Operating humidity	10% to 90% (non-condensing at ambient)
	Non-operating humidity	20% to 80% (non-condensing at ambient)
Environmental	Operating shock	40 g, six surfaces
	Non-operating shock	80 g, six surfaces
	Operating vibration	2-g peak acceleration
	Non-operating vibration	4-g peak acceleration
	Drop (out of box)	26 in (66 cm) on carpet, six-drop sequence
	Drop (in box)	30 in (76.2 cm) on concrete, 16-drop sequence
Approvals	CE Marking, TUV, EAC, FCC, cULus/CSAus, ICES, RCM, VCCI, KCC, BSMI, KCC, EAC, ICES, RCM	
Ergonomic compliance	ISO 9241-4, TUVGS	

HP USB & PS/2 Washable S	tandalone Wired Keyboard	
Physical Characteristics	Keys	104, 105 layout (depending upon country)
	Dimensions (L x W x H)	17.68 x 6.68 x 1.22 in (449.18 x 169.66 x31.2 mm)
	Weight	1.57 lb (710g)
	Operating voltage	5V +- 5%
	Power consumption	50mA
Electrical	System interface	USB Type A plug connector
	ESD	Contact Discharge: 8 KV Air Discharge: 15 KV
	EMI - RFI	Conforms to FCC rules for a Class B computing device
	Кеусарѕ	Low-profile design
	Switch actuation	55±10g nominal peak force with tactile feedback
Mechanical	Switch life	20 million keystrokes (Life tester)
methanitat	Switch type	Contamination-resistant switch membrane
	Key-leveling mechanisms	For all double-wide and greater-length keys
	Cable length	7.2 ft (2.2 m)
	Acoustics	43-dBA maximum sound pressure level
	Operating temperature	50° to 122° F (10° to 50° C)
	Non-operating temperature	-4° to 149° F (-20° to 65° C)
	Operating humidity	10% to 95% (non-condensing at ambient)
	Non-operating humidity	0% to 95% (non-condensing at ambient)
Environmental	Operating shock	40 g, six surfaces
	Non-operating shock	80 g, six surfaces
	Operating vibration	2-g peak acceleration
	Non-operating vibration	4-g peak acceleration
	Drop (out of box)	26 in (66 cm) on carpet, six-drop sequence
	Drop (in box)	30 in (76.2 cm) on concrete, 16-drop sequence
Approvals	UL, cUL, FCC, CE, TUV GS, VCCI, BSMI, C-Tick, KCC, USB-IF, WHQL, EN/IEC 60601-1, IP66/NEMA4X	
Ergonomic compliance	ANSI HFS 100, ISO 9241-4, and TUVGS	

HP Premium Standalone W	/ireless Keyboard		
Physical Characteristics	Keys	104, 105 layout (depending upon country)	
	Dimensions (L x W x H)	17.04 x 5.55 x 0.52 in (433 x 141 x13.2 mm)	
	Weight	1.54 lb (698g)	
	Operating voltage	5 VDC, +/-5%	
	Power consumption	35mA (All LED on)	
Electrical	System interface	USB Type A plug connector	
	ESD	Contact Discharge: 8 KV Air Discharge: 15 KV	
	EMI - RFI	Conforms to FCC rules for a Class B computing device	
	Keycaps	Low-profile design	
	Switch actuation	60±10g nominal peak force with tactile feedback	
Mechanical	Switch life	10 million keystrokes (Life tester)	
Mechanical	Switch type	Contamination-resistant switch membrane	
	Key-leveling mechanisms	For all double-wide and greater-length keys	
	Cable length	6 ft (1.8 m)	
	Acoustics	43-dBA maximum sound pressure level	
	Operating temperature	50° to 122° F (10° to 50° C)	
	Non-operating temperature	-22° to 140° F (-30° to 60° C)	
	Operating humidity	10% to 90% (non-condensing at ambient)	
	Non-operating humidity	20% to 80% (non-condensing at ambient)	
Environmental	Operating shock	40 g, six surfaces	
	Non-operating shock	80 g, six surfaces	
	Operating vibration	2-g peak acceleration	
	Non-operating vibration	4-g peak acceleration	
	Drop (out of box)	26 in (66 cm) on carpet, six-drop sequence	
	Drop (in box)	30 in (76.2 cm) on concrete, 16-drop sequence	
Approvals	UL, FCC, CE Mark, TUV GS, VCCI, BSMI, C-Tick, KC		
Ergonomic compliance	TUVGS	TUVGS	

HP USB Premium Wired Keyboard			
Physical Characteristics	Keys	104, 105 layout (depending upon country)	
	Dimensions (L x W x H)	17.04 x 5.55 x 0.52 in (433 x 141 x13.2 mm)	
	Weight	1.54 lb (698g)	
	Operating voltage	5 VDC, +/-5%	
	Power consumption	35mA (All LED on)	
Electrical	System interface	USB Type A plug connector	
	ESD	Contact Discharge: 8 KV Air Discharge: 15 KV	
	EMI - RFI	Conforms to FCC rules for a Class B computing device	
	Кеусарѕ	Low-profile design	
	Switch actuation	60±10g nominal peak force with tactile feedback	
Mechanical	Switch life	10 million keystrokes (Life tester)	
mechanical	Switch type	Contamination-resistant switch membrane	
	Key-leveling mechanisms	For all double-wide and greater-length keys	
	Cable length	6 ft (1.8 m)	
	Acoustics	43-dBA maximum sound pressure level	
	Operating temperature	50° to 122° F (10° to 50° C)	
	Non-operating temperature	-22° to 140° F (-30° to 60° C)	
	Operating humidity	10% to 90% (non-condensing at ambient)	
	Non-operating humidity	20% to 80% (non-condensing at ambient)	
Environmental	Operating shock	40 g, six surfaces	
	Non-operating shock	80 g, six surfaces	
	Operating vibration	2-g peak acceleration	
	Non-operating vibration	4-g peak acceleration	
	Drop (out of box)	26 in (66 cm) on carpet, six-drop sequence	
	Drop (in box)	30 in (76.2 cm) on concrete, 16-drop sequence	
Approvals	UL, FCC, CE Mark, TUV GS, VCCI	UL, FCC, CE Mark, TUV GS, VCCI, BSMI, C-Tick, KC	
Ergonomic compliance	TUVGS	TUVGS	

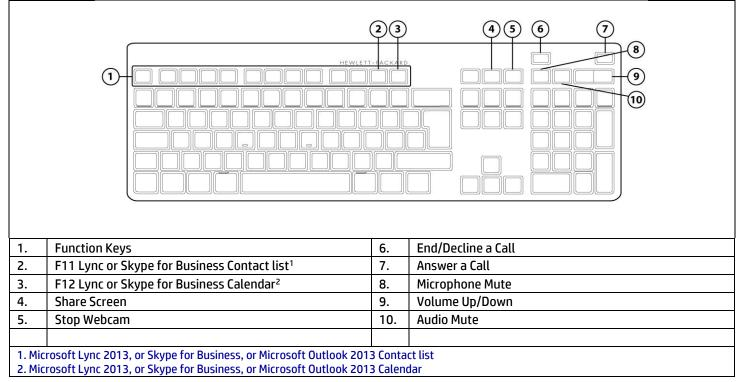


HP Collaboration Wireless	Keyboard	
Physical Characteristics	Keys	109,110 layout (depending upon country)
	Dimensions (L x W x H)	17.04 x 5.55 x 0.52 in (433 x 141 x13.2 mm)
	Weight	1.54lb (700g)
	Operating voltage	4.2VDC, +/-5%
	Power consumption	70mA (All LED on)
Electrical	System interface	USB Type A plug connector
	ESD	Contact Discharge: 8 KV Air Discharge: 15 KV
	EMI - RFI	Conforms to FCC rules for a Class B computing device
	Кеусарѕ	Low-profile design
	Switch actuation	60±10g nominal peak force with tactile feedback
Mechanical	Switch life	10 million keystrokes (Life tester)
riccitaticat	Switch type	Contamination-resistant switch membrane
	Key-leveling mechanisms	For all double-wide and greater-length keys
	Cable length	6 ft (1.8 m)
	Acoustics	43-dBA maximum sound pressure level
	Operating temperature	50° to 122° F (10° to 50° C)
	Non-operating temperature	-22° to 140° F (-30° to 60° C)
	Operating humidity	10% to 85% (non-condensing at ambient)
	Non-operating humidity	20% to 80% (non-condensing at ambient)
Environmental	Operating shock	40 g, six surfaces
	Non-operating shock	80 g, six surfaces
	Operating vibration	2-g peak acceleration
	Non-operating vibration	4-g peak acceleration
	Drop (out of box)	26 in (66 cm) on carpet, six-drop sequence
	Drop (in box)	30 in (76.2 cm) on concrete, 16-drop sequence
Approvals	UL, FCC, CE Mark, VCCI, BSMI, KCC, EAC, ICES, RCM, EMC	
Ergonomic compliance	TUVGS	



HP USB Collaboration Wire	ed Keyboard		
Physical Characteristics	Keys	109,110 layout (depending upon country)	
	Dimensions (L x W x H)	17.04 x 5.55 x 0.52 in (433 x 141 x13.2 mm)	
	Weight	1.48 lb (670g)	
	Operating voltage	5 VDC, +/-5%	
	Power consumption	70mA (All LED on)	
Electrical	System interface	USB Type A plug connector	
	ESD	Contact Discharge: 8 KV Air Discharge: 15 KV	
	EMI - RFI	Conforms to FCC rules for a Class B computing device	
	Keycaps	Low-profile design	
	Switch actuation	60±10g nominal peak force with tactile feedback	
Mechanical	Switch life	10 million keystrokes (Life tester)	
mechanical	Switch type	Contamination-resistant switch membrane	
	Key-leveling mechanisms	For all double-wide and greater-length keys	
	Cable length	6 ft (1.8 m)	
	Acoustics	43-dBA maximum sound pressure level	
	Operating temperature	50° to 122° F (10° to 50° C)	
	Non-operating temperature	-22° to 140° F (-30° to 60° C)	
	Operating humidity	10% to 85% (non-condensing at ambient)	
	Non-operating humidity	20% to 80% (non-condensing at ambient)	
Environmental	Operating shock	40 g, six surfaces	
	Non-operating shock	80 g, six surfaces	
	Operating vibration	2-g peak acceleration	
	Non-operating vibration	4-g peak acceleration	
	Drop (out of box)	26 in (66 cm) on carpet, six-drop sequence	
	Drop (in box)	30 in (76.2 cm) on concrete, 16-drop sequence	
Approvals	UL, FCC, CE Mark, VCCI, BSMI, K	UL, FCC, CE Mark, VCCI, BSMI, KCC, EAC, ICES, RCM, EMC	
Ergonomic compliance	TUVGS	TUVGS	

HP USB Conferencing Wired Keyboard



HP USB Wired Keyboard		
Physical Characteristics	Keys	104, 105, 106, 108, 109 layouts
	Dimensions (L x W x H)	18.12 x 6.47 x 1.10 in (460.28 x 164.31 x 27.88 mm)
	Weight	1.98 lb (900g) min
	Operating voltage	5 VDC, +/-5%
	Power consumption	50mA Max (All LED on)
Electrical	System interface	USB Type A plug connector
	ESD	Contact Discharge: 8 KV Air Discharge: 15 KV
	EMI - RFI	Conforms to FCC rules for a Class B computing device
	Keycaps	Low-profile design
	Switch actuation	60±14g nominal peak force with tactile feedback
Mechanical	Switch life	20 million keystrokes (Life tester)
riechanicat	Switch type	Contamination-resistant switch membrane
	Key-leveling mechanisms	For all double-wide and greater-length keys
	Cable length	6 ft (1.8 m)
Environmental	Acoustics	43-dBA maximum sound pressure level
	Operating temperature	50° to 122° F (10° to 50° C)
	Non-operating temperature	-22° to 140° F (-30° to 60° C)

Ergonomic compliance	TUVGS	TUVGS	
Approvals	CUL, FCC, CE Mark, TUV GS, VCCI, BSMI, RCM, KCC, EAC		
	Drop (in box)	30 in (76.2 cm) on concrete, 16-drop sequence	
	Drop (out of box)	26 in (66 cm) on carpet, six-drop sequence	
	Non-operating vibration	4-g peak acceleration	
	Operating vibration	2-g peak acceleration	
	Non-operating shock	80 g, six surfaces	
	Operating shock	40 g, six surfaces	
	Non-operating humidity	20% to 80% (non-condensing at ambient)	
	Operating humidity	10% to 90% (non-condensing at ambient)	

HP USB Value Keyboard

Physical CharacteristicsKeys104, 105 layout (depending upon country)Dimensions (L × W × H)Bints × 6.02 × 1.08 in (461 × 153 × 27.4 mm)Weight1.32 lb (600g) minDerating voltage5 VDC, +/-5%Power consumptionS0mA Max (All LED on)System interfaceUSB Type A plug connectorESDContact Discharge: 8 KV Air Discharge: 15 KVEMI - RFIConforms to FCC rules for a Class B computing deviceKeycapsMid-profile designSwitch actuation60±10g nominal peak force with tactile feedbackSwitch life10 million keystrokes (Life tester)Switch typeContamination-resistant switch membraneKey-leveling mechanismsFor all double-wide and greater-length keysCable length6 ft (1.8 m)Acoustics43-dBA maximum sound pressure levelOperating temperature50° to 122° F (10° to 50° C)Non-operating temperature-22° to 140° F (-30° to 60° C)Operating humidity10% to 90% (non-condensing at ambient)Operating shock40 g, six surfacesNon-operating shock80 g, six surfacesOperating vibration2-g peak acceleration	HP USB Value Keyboard		
Physical Lharacteristics(L × W × H)Weight1.32 lb (600g) minDeparting voltage5 VDC, +/-5%Power consumption50mA Max (All LED on)ElectricalSystem interfaceUSB Type A plug connectorESDContact Discharge: 8 KV Air Discharge: 15 KVEMI - RFIConforms to FCC rules for a Class B computing deviceKeycapsMid-profile designSwitch actuation60±10g nominal peak force with tactile feedbackSwitch life10 million keystrokes (Life tester)Switch typeContamination-resistant switch membraneKey-leveling mechanismsFor all double-wide and greater-length keysCable length6 ft (1.8 m)Acoustics43-dBA maximum sound pressure levelOperating temperature50° to 122° F (10° to 50° C)Non-operating temperature50° to 80% (non-condensing at ambient)Operating shock40 g, six surfacesNon-operating shock80 g, six surfaces	Physical Characteristics	Keys	104, 105 layout (depending upon country)
Derating voltage5 VDC, +/-5%Power consumption50mA Max (All LED on)System interfaceUSB Type A plug connectorESDContact Discharge: 8 KV Air Discharge: 15 KVEMI - RFIConforms to FCC rules for a Class B computing deviceKeycapsMid-profile designSwitch actuation60±10g nominal peak force with tactile feedbackSwitch life10 million keystrokes (Life tester)Switch typeContamination-resistant switch membraneKey-leveling mechanismsFor all double-wide and greater-length keysCable length6 ft (1.8 m)Acoustics43-dBA maximum sound pressure levelOperating temperature50° to 122° F (10° to 50° C)Non-operating humidity10% to 90% (non-condensing at ambient)Operating shock40 g, six surfacesNon-operating shock80 g, six surfaces			18.15 x 6.02 x 1.08 in (461 x 153 x 27.4 mm)
Power consumption50mA Max (All LED on)System interfaceUSB Type A plug connectorESDContact Discharge: 8 KV Air Discharge: 15 KVEMI - RFIConforms to FCC rules for a Class B computing deviceKeycapsMid-profile designSwitch actuation60±10g nominal peak force with tactile feedbackSwitch life10 million keystrokes (Life tester)Switch typeContamination-resistant switch membraneKey-leveling mechanismsFor all double-wide and greater-length keysCable length6 ft (1.8 m)Acoustics43-dBA maximum sound pressure levelOperating temperature50° to 122° F (10° to 50° C)Non-operating temperature-22° to 140° F (-30° to 60° C)Operating humidity10% to 90% (non-condensing at ambient)Operating shock40 g, six surfacesNon-operating shock80 g, six surfaces		Weight	1.32 lb (600g) min
ElectricalSystem interfaceUSB Type A plug connectorESDContact Discharge: 8 KV Air Discharge: 15 KVEMI - RFIConforms to FCC rules for a Class B computing deviceKeycapsMid-profile designSwitch actuation60±10g nominal peak force with tactile feedbackSwitch life10 million keystrokes (Life tester)Switch typeContamination-resistant switch membraneKey-leveling mechanismsFor all double-wide and greater-length keysCable length6 ft (1.8 m)Acoustics43-dBA maximum sound pressure levelOperating temperature50° to 122° F (10° to 50° C)Non-operating temperature-22° to 140° F (-30° to 60° C)Operating humidity10% to 80% (non-condensing at ambient)Operating shock40 g, six surfacesNon-operating shock80 g, six surfaces		Operating voltage	5 VDC, +/-5%
ESDContact Discharge: 8 KV Air Discharge: 15 KVEMI - RFIConforms to FCC rules for a Class B computing deviceKeycapsMid-profile designSwitch actuation60±10g nominal peak force with tactile feedbackSwitch life10 million keystrokes (Life tester)Switch typeContamination-resistant switch membraneKey-leveling mechanismsFor all double-wide and greater-length keysCable length6 ft (1.8 m)Acoustics43-dBA maximum sound pressure levelOperating temperature50° to 122° F (10° to 50° C)Non-operating temperature-22° to 140° F (-30° to 60° C)Operating humidity10% to 90% (non-condensing at ambient)Operating shock40 g, six surfaces		Power consumption	50mA Max (All LED on)
EMI - RFIConforms to FCC rules for a Class B computing deviceKeycapsMid-profile designSwitch actuation60±10g nominal peak force with tactile feedbackSwitch life10 million keystrokes (Life tester)Switch typeContamination-resistant switch membraneKey-leveling mechanismsFor all double-wide and greater-length keysCable length6 ft (1.8 m)Acoustics43-dBA maximum sound pressure levelOperating temperature50° to 122° F (10° to 50° C)Non-operating temperature-22° to 140° F (-30° to 60° C)Operating humidity10% to 90% (non-condensing at ambient)Non-operating shock40 g, six surfacesNon-operating shock80 g, six surfaces	Electrical	System interface	USB Type A plug connector
Keycaps Mid-profile design Switch actuation 60±10g nominal peak force with tactile feedback Switch life 10 million keystrokes (Life tester) Switch type Contamination-resistant switch membrane Key-leveling mechanisms For all double-wide and greater-length keys Cable length 6 ft (1.8 m) Acoustics 43-dBA maximum sound pressure level Operating temperature 50° to 122° F (10° to 50° C) Non-operating temperature -22° to 140° F (-30° to 60° C) Operating humidity 10% to 90% (non-condensing at ambient) Non-operating shock 40 g, six surfaces Non-operating shock 80 g, six surfaces		ESD	Contact Discharge: 8 KV Air Discharge: 15 KV
MechanicalSwitch actuation60±10g nominal peak force with tactile feedbackSwitch life10 million keystrokes (Life tester)Switch typeContamination-resistant switch membraneKey-leveling mechanismsFor all double-wide and greater-length keysCable length6 ft (1.8 m)Acoustics43-dBA maximum sound pressure levelOperating temperature50° to 122° F (10° to 50° C)Non-operating temperature-22° to 140° F (-30° to 60° C)Operating humidity10% to 90% (non-condensing at ambient)Non-operating humidity20% to 80% (non-condensing at ambient)Operating shock40 g, six surfacesNon-operating shock80 g, six surfaces		EMI - RFI	Conforms to FCC rules for a Class B computing device
Mechanical Switch life 10 million keystrokes (Life tester) Switch type Contamination-resistant switch membrane Key-leveling mechanisms For all double-wide and greater-length keys Cable length 6 ft (1.8 m) Acoustics 43-dBA maximum sound pressure level Operating temperature 50° to 122° F (10° to 50° C) Non-operating temperature -22° to 140° F (-30° to 60° C) Operating humidity 10% to 90% (non-condensing at ambient) Non-operating humidity 20% to 80% (non-condensing at ambient) Operating shock 40 g, six surfaces Non-operating shock 80 g, six surfaces		Keycaps	Mid-profile design
MechanicalSwitch typeContamination-resistant switch membraneSwitch typeContamination-resistant switch membraneKey-leveling mechanismsFor all double-wide and greater-length keysCable length6 ft (1.8 m)Acoustics43-dBA maximum sound pressure levelOperating temperature50° to 122° F (10° to 50° C)Non-operating temperature-22° to 140° F (-30° to 60° C)Operating humidity10% to 90% (non-condensing at ambient)Operating shock40 g, six surfacesNon-operating shock80 g, six surfaces		Switch actuation	60±10g nominal peak force with tactile feedback
Switch typeContamination-resistant switch membraneKey-leveling mechanismsFor all double-wide and greater-length keysCable length6 ft (1.8 m)Acoustics43-dBA maximum sound pressure levelOperating temperature50° to 122° F (10° to 50° C)Non-operating temperature-22° to 140° F (-30° to 60° C)Operating humidity10% to 90% (non-condensing at ambient)Non-operating humidity20% to 80% (non-condensing at ambient)Operating shock40 g, six surfacesNon-operating shock80 g, six surfaces	Machanical	Switch life	10 million keystrokes (Life tester)
Cable length6 ft (1.8 m)Acoustics43-dBA maximum sound pressure levelOperating temperature50° to 122° F (10° to 50° C)Non-operating temperature-22° to 140° F (-30° to 60° C)Operating humidity10% to 90% (non-condensing at ambient)Non-operating humidity20% to 80% (non-condensing at ambient)Operating shock40 g, six surfacesNon-operating shock80 g, six surfaces	mechanical	Switch type	Contamination-resistant switch membrane
Acoustics43-dBA maximum sound pressure levelOperating temperature50° to 122° F (10° to 50° C)Non-operating temperature-22° to 140° F (-30° to 60° C)Operating humidity10% to 90% (non-condensing at ambient)Non-operating humidity20% to 80% (non-condensing at ambient)Operating shock40 g, six surfacesNon-operating shock80 g, six surfaces		Key-leveling mechanisms	For all double-wide and greater-length keys
Operating temperature50° to 122° F (10° to 50° C)Non-operating temperature-22° to 140° F (-30° to 60° C)Operating humidity10% to 90% (non-condensing at ambient)Non-operating humidity20% to 80% (non-condensing at ambient)Operating shock40 g, six surfacesNon-operating shock80 g, six surfaces		Cable length	6 ft (1.8 m)
EnvironmentalNon-operating temperature-22° to 140° F (-30° to 60° C)Operating humidity10% to 90% (non-condensing at ambient)Non-operating humidity20% to 80% (non-condensing at ambient)Operating shock40 g, six surfacesNon-operating shock80 g, six surfaces		Acoustics	43-dBA maximum sound pressure level
Environmental Operating humidity 10% to 90% (non-condensing at ambient) Non-operating humidity 20% to 80% (non-condensing at ambient) Operating shock 40 g, six surfaces Non-operating shock 80 g, six surfaces		Operating temperature	50° to 122° F (10° to 50° C)
Environmental Non-operating humidity 20% to 80% (non-condensing at ambient) Operating shock 40 g, six surfaces Non-operating shock 80 g, six surfaces		Non-operating temperature	-22° to 140° F (-30° to 60° C)
Operating shock40 g, six surfacesNon-operating shock80 g, six surfaces	Environmental	Operating humidity	10% to 90% (non-condensing at ambient)
Non-operating shock 80 g, six surfaces		Non-operating humidity	20% to 80% (non-condensing at ambient)
		Operating shock	40 g, six surfaces
Operating vibration 2-g peak acceleration		Non-operating shock	80 g, six surfaces
		Operating vibration	2-g peak acceleration
Non-operating vibration 4-g peak acceleration		Non-operating vibration	4-g peak acceleration



Technical Specifications – Input/Output Devices

	Drop (out of box)	26 in (66 cm) on carpet, six-drop sequence
	Drop (in box)	30 in (76.2 cm) on concrete, 16-drop sequence
Approvals	UL, FCC, CE Mark, TUV GS, VCCI, BSMI, RCM, KCC, EAC	
Ergonomic compliance	TUVGS	

HP USB Keyboard Healtho	are Edition	
	Keys	98 (US Layout), 99(EU Layout)
Physical Characteristics	Dimensions (L x W x H)	13.6x4.5x1.0 in (345x115x25 mm) (L x W x H)
	Weight	0.7 lbs (307 g)
	Operating voltage	4.75 to 5.25VDC
	Power consumption	100-mA maximum
Electrical	System interface	USB Type A plug connector
	ESD	Contact Discharge: ±4 KV Air Discharge: ±8KV
	EMI - RFI	Conforms to FCC rules for a Class B computing device
	Кеусарѕ	Low-profile design
	Switch actuation	55±10g nominal peak force with tactile feedback
	Switch life	8 million keystrokes (Life tester)
Mechanical	Switch type	Membrane switch
	Key-leveling mechanisms	N/A
	Cable length	1820+30/-20mm 6 ft (1.8 m)
	Acoustics	<40-dBA maximum sound pressure level
	Operating temperature	32° to 122° F (0° to 50° C)
	Non-operating temperature	23° to 131° F (-5° to 55° C)
	Operating humidity	10% to 90% (non-condensing at ambient)
	Non-operating humidity	20% to 90% (non-condensing at ambient)
Environmental	Operating shock	NA
	Non-operating shock	NA
	Operating vibration	NA
	Non-operating vibration	NA
	Drop (out of box)	30 in (76 cm) on carpet, six-drop sequence
	Drop (in box)	30 in (76 cm) on steel, 10-drop sequence
Approvals	FCC, CE Mark, C-Tick, ICES-003	and IP65.
Ergonomic compliance	N/A	



Technical Specifications – Input/Output Devices

HP USB Universal Wired Mouse	ΗP	USB	Universal	Wired	Mouse
------------------------------	----	-----	-----------	-------	-------

nr usb universat wheu	rivuse	
Dimensions (H x L x W)	4.53 x 2.50 x 1.40 in (115 x 63.46 x 35.48 mmm)	
Weight	0.18lb (80g)	
Environmental	Operating temperature	50° to 122° F (10° to 50° C)
	Non-operating temperature	-22° to 140° F (-30° to 60° C)
	Operating humidity	10% to 90% (non-condensing at ambient)
	Non-operating humidity	20% to 80% (non-condensing at ambient)
	Operating shock	40 g, six surfaces
	Non-operating shock	80 g, six surfaces
	Operating vibration	2-g peak acceleration
	Non-operating vibration	4-g peak acceleration
Electrical	Operating voltage	5 VDC, +/-5%
	Power consumption (typical)	50mA Max
	Resolution	1,000 DPI
	Sensor	Pixart PAN3606DL
	Tracking speed	30 inch/sec (max)
	Tracking acceleration	9G(max), 1G=9.8m/s2
Mechanical	Connector	USB 2.0
	Cable length	6 ft (1.8 m)
	Color	Jack Black
Regulatory approvals	Compliant	UL, FCC, CE Mark, TUV GS, VCCI, BSMI, RCM, KCC, EAC

HP Optical Mouse		
Dimensions (H x L x W)	4.53 x 2.48 x1.46 in (115.2x 63 x37 mm)	
Weight	0.22lb (101.6g)	
Environmental	Operating temperature	41° to 122° F (5° to 50° C)
	Non-operating temperature	(-4° to 140° F)(-20° to 60° C)
	Operating humidity	10% to 85% (non-condensing at ambient)
	Non-operating humidity	5% to 95% (non-condensing at ambient)
	Operating shock	40 g, six surfaces
	Non-operating shock	80 g, six surfaces
	Operating vibration	2-g peak acceleration
	Non-operating vibration	4-g peak acceleration
Electrical	Tracking speed	30 inch/sec (max)
	Tracking acceleration	8G(max), 1G=9.8m/s2
	System interface	USB or PS/2
Mechanical	Switch actuation	60±15g nominal peak force with tactile feedback
	Switch life	3 million keystrokes (Life tester)
	Switch type	Contamination-resistant switch membrane



Technical Specifications – Input/Output Devices

	Key-leveling mechanisms	For all double-wide and greater-length keys
	Cable length	6 ft (1.8 m)
	Color	Jack Black
Regulatory approvals	Compliant	UL, FCC, CE Mark, TUV GS, VCCI, BSMI, C-Tick, KC

HP USB 1000dpi Laser M	ouse	
Dimensions (H x L x W)	115 * 62.9 * 37 mm (L * W * H)	
Weight	0.22lb (101.6g)	
Environmental	Operating temperature	50° to 122° F (10° to 50° C)
	Non-operating temperature	-22° to 140° F (-30° to 60° C)
	Operating humidity	10% to 90% (non-condensing at ambient)
	Non-operating humidity	20% to 80% (non-condensing at ambient)
	Operating shock	40 g, six surfaces
	Non-operating shock	80 g, six surfaces
	Operating vibration	2-g peak acceleration
	Non-operating vibration	4-g peak acceleration
Electrical	Operating voltage	5 VDC, +/-5%
	Power consumption (typical)	100mA
	Resolution	1,000 DPI
	Sensor	PixArt vendor Laser USB mouse sensor
	Tracking speed	30 inch/sec (max)
	Tracking acceleration	8G(max), 1G=9.8m/s2
Mechanical	Connector	USB 2.0
	Cable length	6 ft (1.8 m)
	Color	Jack Black
Regulatory approvals	Compliant	UL, FCC, CE Mark, TUV GS, VCCI, BSMI, RCM, KCC, EAC

HP USB Premium Wired Mouse

Dimensions (H x L x W)	4.21 x 2.64 x 1.52 in (107 x 67 x 38.7 mmm)	
Weight	0.19lb (90g)	
Environmental	Operating temperature	50° to 122°F (10° to 50° C)
	Non-operating temperature	-22° to 140°F (-30° to 60° C)
	Operating humidity	10% to 90% (non-condensing at ambient)
	Non-operating humidity	20% to 80% (non-condensing at ambient)
	Operating shock	50 g, 6 surfaces
	Non-operating shock	80 g, 6 surfaces
	Operating vibration	2 g peak acceleration
	Non-operating vibration	4 g peak acceleration
Electrical	Operating voltage	5 VDC, +/-5%



Technical Specifications – Input/Output Devices

	Power consumption (typical)	12mA
	Resolution	800, 1200, 1600 DPI
	Sensor	Pixart PAN3606DL
	Tracking speed	30 inch/sec (max)
	Tracking acceleration	8G(max), 1G=9.8m/s2
Mechanical	Connector	USB 2.0
	Cable length	6 ft (1.8 m)
	Color	Jack Black
Regulatory approvals	Compliant	UL, FCC, CE Mark, TUV GS, VCCI, BSMI, C-Tick, KC

HP USB Finger Printer Mo	Duse	
Dimensions (H × L × W)	107 x 67 x 38.7 mm	
Weight	85 g	
Environmental	Operating temperature	50° to 122° F (10° to 50° C)
	Non-operating temperature	-22° to 140° F (-30° to 60° C)
	Operating humidity	10% to 90% (non-condensing at ambient)
	Non-operating humidity	20% to 80% (non-condensing at ambient)
	Operating shock	40 g, six surfaces
	Non-operating shock	80 g, six surfaces
	Operating vibration	2-g peak acceleration
	Non-operating vibration	4-g peak acceleration
Electrical	Operating voltage	5 VDC, +/-5%
	Power consumption (typical)	130mA
	Resolution	1,200 DPI
	Sensor	PixArt vendor Laser USB mouse sensor
	Tracking speed	30 inch/sec (max)
	Tracking acceleration	8G(max), 1G=9.8m/s2
Mechanical	Connector	USB 2.0
	Cable length	6 ft (1.8 m)
	Color	Jack Black
Regulatory approvals	Compliant	UL, FCC, CE Mark, TUV GS, VCCI, BSMI, RCM, KCC, EAC



Technical Specifications – Audio/Multimedia

AUDIO/MULTIMEDIA

HP ProDesk 600 G5 Desktop Mini Business PC

Туре	Integrated
HD Stereo Codec	Conexant CX20632
Audio I/O Ports	Front: 1 - Headset connector supports a CTIA style headset and is re-taskable as a Line-in, Line- out, Microphone-in or Headphone-out port 1 - Headphone port All ports are 3.5mm and support stereo
Internal Speaker Amplifier	2W class D mono amplifier for the internal speaker only. External speakers must be powered
Multi-streaming Capable	Playback multi-streaming can be enabled in the audio control panel to allow independent audio streams to be sent to/from the front and rear jacks or integrated speaker.
Sampling	Independent sampling rates for DAC's and ADC's; supports resolutions from 16 to 24-bit; 44.1 kHz to 192 kHz for DAC and 44.1 kHz to 96 kHz for ADC
Wavetable Syntheses	Yes - Uses OS soft wavetable
Analog Audio	Yes
# of Channels on Line-Out	Stereo (Left & Right channels)
Internal Speaker	Yes

HP ProDesk 600 G5 Small Form Factor Business PC

Туре	Integrated
HD Stereo Codec	Conexant CX20632
Audio I/O Ports	Front: 1 - Headset connector supports a CTIA style headset and is re-taskable as a Line-in, Line- out, Microphone-in or Headphone-out port 1 - Headphone port Rear: Line-out Line-in All ports are 3.5mm and support stereo
Internal Speaker Amplifier	2W class D mono amplifier for the internal speaker only. External speakers must be powered
Multi-streaming Capable	Playback multi-streaming can be enabled in the audio control panel to allow independent audio streams to be sent to/from the front and rear jacks or integrated speaker
Sampling	Independent sampling rates for DAC's and ADC's; supports resolutions from 16 to 24-bit; 44.1 kHz to 192 kHz for DAC and 44.1 kHz to 96 kHz for ADC
Wavetable Syntheses	Yes - Uses OS soft wavetable
Analog Audio	Yes
# of Channels on Line-Out	Stereo (Left & Right channels)
Internal Speaker	Yes

Technical Specifications – Audio/Multimedia

HP ProDesk 600 G5 Microtower Business PC

Туре	Integrated
HD Stereo Codec	Conexant CX20632
Audio I/O Ports	Front: 1 - Headset connector supports a CTIA style headset and is re-taskable as a Line-in, Line- out, Microphone-in or Headphone-out port Rear: Line-Out Line-in which is retaskable as a Microphone Input All ports are 3.5mm and support stereo
Internal Speaker Amplifier	2W class D mono amplifier for the internal speaker only. External speakers must be powered
Multi-streaming Capable	Playback multi-streaming allows independent audio streams to be sent to/from the front and rear jacks or integrated speaker.
Sampling	Independent sampling rates for DAC's and ADC's; supports resolutions from 16 to 24-bit; 44.1 kHz to 192 kHz for DAC and 44.1 kHz to 96 kHz for ADC
Wavetable Syntheses	Yes - Uses OS soft wavetable
Analog Audio	Yes
# of Channels on Line-Out	Stereo (Left & Right channels)
Internal Speaker	Yes
HP ProOne 600 G5 AIO PC	
Туре	Integrated
HD Stereo Codec	Conexant CX3601
Audio I/O Ports	Side 3.5mm headset connector supports an OMTP or CTIA style headset and is re-taskable as a Line-in, Line-out, Microphone-in or Headphone-out port
Internal Speaker Amplifier	2W per channel class D stereo amplifier for the internal speakers only
Multi-streaming Capable	
i latti sti canning capabie	Playback multi-streaming allows independent audio streams to be sent to/from the side jack and integrated speakers.
Sampling	
5 .	integrated speakers. Independent sampling rates for DAC's and ADC's; supports resolutions from 16 to 24-bit; 44.1 kHz
Sampling	integrated speakers. Independent sampling rates for DAC's and ADC's; supports resolutions from 16 to 24-bit; 44.1 kHz to 192 kHz for DAC and 44.1 kHz to 96 kHz for ADC
Sampling Wavetable Syntheses	integrated speakers. Independent sampling rates for DAC's and ADC's; supports resolutions from 16 to 24-bit; 44.1 kHz to 192 kHz for DAC and 44.1 kHz to 96 kHz for ADC Yes - Uses OS soft wavetable
Sampling Wavetable Syntheses Analog Audio	integrated speakers. Independent sampling rates for DAC's and ADC's; supports resolutions from 16 to 24-bit; 44.1 kHz to 192 kHz for DAC and 44.1 kHz to 96 kHz for ADC Yes - Uses OS soft wavetable Yes



Technical Specifications – Integrated Webcam and Microphone

INTEGRATED WEBCAM AND MICROPHONE

Optional integrated 1 MP HD RGB webcam & microphone; maximum resolution of 1280 x 720 Optional integrated 2 MP Full HD RGB webcam & microphone; maximum resolution of 1920 x 1080 Optional integrated 2 MP Full HD RGB webcam with IR sensor & microphone; maximum resolution of 1920 x 1080

Technical Specifications – Power

POWER

HP ProDesk 600 G5 Desktop Mini Business PC UNIT ENVIRONMENT AND OPERATING CONDITIONS

General Unit Operating Guidelines

- Keep the computer away from excessive moisture, direct moisture and the extremes of heat and cold, to ensure that unit is operated within the specified operating range.
- Leave a 10.2 cm (4 in) clearance on all vented sides of the computer to permit the required airflow.
- Never restrict airflow into the computer by blocking any vents or air intakes.
- Do not stack computers on top of each other or place computers so near each other that they are subject to each other's re-circulated or preheated air.
- Occasionally clean the air vents on the front, back, and any other vented side of the computer. Lint, dust and other foreign
 matter can block the vents and limit the airflow.
- If the computer is to be operated within a separate enclosure, intake and exhaust ventilation must be provided on the
 enclosure, and the same operating guidelines listed above will still apply.

Temperature Range	Operating: 5°C ~35°C Non-Operating: -40°C ~66°C
Relative Humidity	Operating 5% to 90% relative humidity at max inlet temperature Non Operating 5% to 90% relative humidity at max inlet temperature
Maximum Altitude (unpressurized)	Operating: 5000m Non-operating: 50000ft (15240 m)

HP ProDesk 600 G5 Small Form Factor Business PC

Unit Environment and Operating Conditions

General Unit Operating Guidelines

- Keep the computer away from excessive moisture, direct moisture and the extremes of heat and cold, to ensure that unit is operated within the specified operating range.
- Leave a 10.2 cm (4 in) clearance on all vented sides of the computer to permit the required airflow.
- Never restrict airflow into the computer by blocking any vents or air intakes.
- Do not stack computers on top of each other or place computers so near each other that they are subject to each other's re-circulated or preheated air.
- Occasionally clean the air vents on the front, back, and any other vented side of the computer. Lint, dust and other foreign
 matter can block the vents and limit the airflow.
- If the computer is to be operated within a separate enclosure, intake and exhaust ventilation must be provided on the
 enclosure, and the same operating guidelines listed above will still apply.

Temperature Range	Operating : 5°C ~35°C Non-Operating : -40°C ~66°C
Relative Humidity	Operating 5% to 90% relative humidity at max inlet temperature Non Operating 5% to 90% relative humidity at max inlet temperature
Maximum Altitude (unpressurized)	Operating: 5000m Non-operating: 50,000 ft (15240 m)



Technical Specifications – Power

HP ProDesk 600 G5 Microtower Business PC UNIT ENVIRONMENT AND OPERATING CONDITIONS

General Unit Operating Guidelines

- Keep the computer away from excessive moisture, direct moisture and the extremes of heat and cold, to ensure that unit is operated within the specified operating range.
- Leave a 10.2 cm (4 in) clearance on all vented sides of the computer to permit the required airflow.
- Never restrict airflow into the computer by blocking any vents or air intakes.
- Do not stack computers on top of each other or place computers so near each other that they are subject to each other's re-circulated or preheated air.
- Occasionally clean the air vents on the front, back, and any other vented side of the computer. Lint, dust and other foreign
 matter can block the vents and limit the airflow.
- If the computer is to be operated within a separate enclosure, intake and exhaust ventilation must be provided on the enclosure, and the same operating guidelines listed above will still apply.

Temperature Range	Operating: 5°C ~35°C Non-Operating: -40°C ~66°C
Relative Humidity	Operating 5% to 90% relative humidity at max inlet temperature Non Operating 5% to 90% relative humidity at max inlet temperature
Maximum Altitude (unpressurized)	Operating: 5000m Non-operating: 50,000 ft (15240 m)

HP ProOne 600 G5 AIO PC UNIT ENVIRONMENT AND OPERATING CONDITIONS

General Unit Operating Guidelines

- Keep the computer away from excessive moisture, direct moisture and the extremes of heat and cold, to ensure that unit is operated within the specified operating range.
- Leave a 10.2 cm (4 in) clearance on all vented sides of the computer to permit the required airflow.
- Never restrict airflow into the computer by blocking any vents or air intakes.
- Do not stack computers on top of each other or place computers so near each other that they are subject to each other's re-circulated or preheated air.
- Occasionally clean the air vents on the front, back, and any other vented side of the computer. Lint, dust and other foreign matter can block the vents and limit the airflow.
- If the computer is to be operated within a separate enclosure, intake and exhaust ventilation must be provided on the enclosure, and the same operating guidelines listed above will still apply.

Temperature Range	Operating: 5°C ~35°C Non-Operating: -40°C ~66°C
Relative Humidity	Operating 5% to 90% relative humidity at max inlet temperature Non Operating 5% to 90% relative humidity at max inlet temperature
Maximum Altitude (unpressurized)	Operating: 5000m Non-operating: 50,000 ft (15240 m)



Technical Specifications – Power

	DM	<u>SFF</u>	<u>MT</u>	<u>Ai0</u>
External Power Supplies	65W EPS, 88% average efficiency at 115V & 89% at 230Vac	N/A	N/A	90W EPS, active PFC, 88% efficiency in 115Vac / 89% efficiency in 230Vac 120W EPS, active PFC, 88% efficiency in 115Vac / 89% efficiency in 230Vac
80 PLUS Platinum	N/A	180W active PFC 90/92/89% efficient at 20/50/100% load (115V) 91/93/90% efficient at 20/50/100% load (230V)	250W active PFC / 80 PLUS Platinum 400W active PFC / 80 PLUS Platinum 90/92/89% efficient at 20/50/100% load (115V) 91/93/90% efficient at 20/50/100% load (230V)	N/A
Operating Voltage Range	90Vac~264Vac	90Vac~264Vac	90Vac~264Vac	90Vac~264Vac
Rated Voltage Range	100Vac~240Vac	100Vac~240Vac	100Vac~240Vac	100Vac~240Vac
Rated Line Frequency	50HZ~60HZ	50HZ~60HZ	50HZ~60HZ	50HZ~60HZ
Operating Line Frequency	47HZ~63HZ	47HZ~63HZ	47HZ~63HZ	47HZ~63HZ
Rated Input Current	≦1.6A	≦2.3A	250W≦3A 400W≦5.2A	90W≦1.2A 120W≦2.2A
Rated Input Current with Energy Efficient* Power Supply	≦1.6A	≦2.3A	250W≦3A 400W≦5.2A	90W≦1.2A 120W≦2.2A
DC Output	+19.5V	+12V	+12V	+19.5V



Technical Specifications – Power

	DM	<u>SFF</u>	<u>MT</u>	<u>Ai0</u>
99: 2102)	Less than 500 microamps of leakage current at 264 Vac with the ground wire disconnected, as required for Non-patient Electrical Appliances and Equipment used in a patient care facility or that contact patients in normal use. Per section 10.3.5.1. Less than 100 microamps of leakage current at 264 Vac with the ground wire intact with normal polarity, as required for Non-patient Electrical Appliances and Equipment used in a patient care facility or that contact patients in normal use. Per section 10.3.5.1.	microamps of leakage current at 264 Vac with the ground wire disconnected, as required for Non- patient Electrical Appliances and Equipment used in a patient care facility or that contact patients in normal use. Per section 10.3.5.1. Less than 100 microamps of leakage current at 264 Vac with the ground wire intact with normal polarity, as required for Non- patient Electrical Appliances and Equipment used in a patient care facility or	Less than 500 microamps of leakage current at 264 Vac with the ground wire disconnected, as required for Non- patient Electrical Appliances and Equipment used in a patient care facility or that contact patients in normal use. Per section 10.3.5.1. Less than 100 microamps of leakage current at 264 Vac with the ground wire intact with normal polarity, as required for Non- patient Electrical Appliances and Equipment used in a patient care facility or that contact patients in normal use. Per section 10.3.5.1.	Less than 500 microamps of leakage current at 264 Vac with the ground wire disconnected, as required for Non-patient Electrical Appliances and Equipment used in a patient care facility or that contact patients in normal use. Per section 10.3.5.1. Less than 100 microamps of leakage current at 264 Vac with the ground wire intact with normal polarity, as required for Non-patient Electrical Appliances and Equipment used in a patient care facility or that contact patients in normal use. Per section 10.3.5.1.
Power Supply Fan	N/A	50 mm variable speed	70 mm variable speed	N/A
Power cord length	6.0 ft. (1.83 m)	6.0 ft. (1.83 m)	6.0 ft. (1.83 m)	6.0 ft. (1.83 m)
Dimensions	102 x 55 x 30 mm	200 x 85 x 53 mm	165 x 95 x 73 mm	90W : 127 x 50 x 30 mm 120W : 148 x 75.5 x 25.4 mm

The harmonic input current requirements must be met under the following operating conditions:

Load Requirements: 50% and 100%

Input Voltage: 230Vac/50Hz.

For active power factor correction the power factor at 50% &100% loads shall be greater than 0.9 over the entire nominal input voltage range (100-127VAC and 200-240VAC).

Condition	Standard Efficiency	82/85/82%	85/88/85%	87/90/87%	90/92/89%	Input Voltage
10% of Rated Load	-	75%	81%	84%	84%	115Vac/60HZ
20% of Rated Load	-	82%	85%	87%	90%	115Vac/60HZ
50% of Rated Load	-	85%	88%	90%	92%	115Vac/60HZ
	PF>0.9	PF>0.9	PF>0.9	PF>0.9	PF>0.95	
100% of Rated Load	70%	82%	85%	87%	89%	115Vac/60HZ
	PF>0.9	PF>0.9	PF>0.9	PF>0.9	PF>0.9	230Vac/50HZ



Technical Specifications – Weights and Dimensions

WEIGHTS & DIMENSIONS¹

DM	<u>SFF</u>	<u>MT</u>	
6.97 x 6.89 x 1.35 in 177 x 175 x 34.2 mm	10.6 x 11.7 x 3.74 in 270 x 296 x 95 mm	6.69 x 10.79 x 13.3 in 170 x 274 x 338 mm	
64 cu in 1.05 L	463 cu in 7.6 L	960 cu in 15.74 L	
2.74 lbs 1.25 kg	9.98 lbs 4.54 kg	15.77 lbs 7.14 kg	
N/A	77 lb 35 kg	77 lb 35 kg	
19.57 x 5.04 x 8.78 in (497 x 128 x 223 mm)	15.71 x 9.06 x 19.65 in (399 x 230 x 499 mm)	15.35 x 11.73 x 19.65 in (390 x 298 x 499 mm)	
MPP: 19.61 x 9.25 x 5.20 in (498 x 235 x 132 mm)	MPP: 15.71 x 9.06 x 19.65 in (399 x 230 x 499 mm)	MPP: 15.35 x 11.73 x 19.65 in (390 x 298 x 499 mm)	
6.52 lbs (2.97 kg)	15.59 lbs (7.08 kg)	20.26 lbs (9.2 kg)	
MPP : 7.50 lbs (3.40 kg)	MPP : 16.09 lbs (7.30 kg)	MPP : 20.77 lbs (9.42 kg)	
18-units per layer 5 or 6 layers max depending on details of air freight 90 or 108 units per pallet depending on details of air freight 45.354 x 39.13 x 57.80 in, 1152 x 994 x 1468 mm (include pallet)	6-units per layer 10 layer max 60 per pallet 47.24 x 39.37 x 95.95 in, 1200 x 1000 x 2438 mm (including pallet)	6-units per layer 7 layer max 42 per pallet 47.24 x 39.37 x 87.79 in, 1200 x 1000 x 2230 mm (including pallet)	
10 to 19 layers max depending on details of freight		6-units per layer 7 layer max 42 per pallet 47.24 x 39.37 x 87.79 in, 1200 x 1000 x 2230 mm (including pallet)	
	6.97 x 6.89 x 1.35 in 177 x 175 x 34.2 mm 64 cu in 1.05 L 2.74 lbs 1.25 kg N/A 19.57 x 5.04 x 8.78 in (497 x 128 x 223 mm) MPP: 19.61 x 9.25 x 5.20 in (497 x 128 x 223 mm) 6.52 lbs (2.97 kg) MPP: 7.50 lbs (3.40 kg) 18-units per layer 5 or 6 layers max depending on details of air freight 90 or 108 units per pallet depending on details of air freight 90 or 108 units per pallet depending on details of air freight 10-units per layer 10 to 19 layers max depending on details of freight 100 or 190 units per pallet depending on details of freight 100 or 190 units per pallet depending on details of freight 100 or 190 units per pallet depending on details of freight 100 or 190 units per pallet depending on details of freigh	LL $6.97 \times 6.89 \times 1.35$ in $177 \times 175 \times 34.2$ mm $10.6 \times 11.7 \times 3.74$ in $270 \times 296 \times 95$ mm 64 cu in $1.05 L$ 463 cu in $7.6 L$ 2.74 lbs 1.25 kg 9.98 lbs 4.54 kg N/A 77 lb 35 kg $19.57 \times 5.04 \times 8.78$ in $(497 \times 128 \times 223 \text{ mm})$ $15.71 \times 9.06 \times 19.65$ in $(399 \times 230 \times 499 \text{ mm})$ MPP : 19.61 $\times 9.25 \times 5.20$ in $(498 \times 235 \times 132 \text{ mm})$ MPP : $15.71 \times 9.06 \times 19.65$ in $(399 \times 230 \times 499 \text{ mm})$ 6.52 lbs (2.97 kg) 15.59 lbs (7.08 kg) MPP : 7.50 lbs (3.40 kg) MPP : 16.09 lbs (7.30 kg) MPP : 7.50 lbs (3.40 kg) MPP : 10.09 lbs (7.30 kg) 18 -units per layer 5 or 6 layers max depending on details of air freight $45.354 \times 39.13 \times 57.80$ in, $1152 \times 994 \times 1468$ mm (include pallet) 10 -units per layer $10 \text{ to } 19$ layers max depending on details of freight $46.26 \times 39.21 \times 103.74$ in, 100×2438 mm (including pallet)	



Technical Specifications – Weights and Dimensions

All in One Dimensions

Weight	
21.5 Non-Touch Product Weight (Unboxed)	Without Stand: 8.61 ~ 10.36 lbs, 3.91 ~ 4.7 kg Cantilever Stand: 10.93 ~ 12.68 lbs, 4.96 ~ 5.75 lbs Height Adjustable Stand: 12.74 ~ 14.48 lbs, 5.78 ~ 6.57 kg
21.5 Touch Product Weight (Unboxed)	Without Stand: 8.64 ~ 10.19 lbs, 3.92 ~ 4.62 kg Cantilever Stand: 10.96 ~ 12.5 lbs, 4.97 ~ 5.67 kg Height Adjustable Stand: 12.76 ~ 14.31 lbs, 5.79 ~ 6.49 kg
21.5 Shipping Weight (Boxed)	Without Stand: 16.17 ~ 20.0 lbs, 7.34 ~ 9.08 kg Cantilever Stand: 18.85 ~ 22.69 lbs, 8.55 ~ 10.29 kg Height Adjustable Stand: 20.66 ~ 24.67 lbs, 9.37 ~ 11.19 kg
21.5 Shipping Weight (Pallet) - Ai Ship Container	r Without Stand: 485.2 ~ 605.44 lbs, 220.08 ~ 274.62kg Cantilever Stand: 452.5 ~ 548.69 lbs, 205.25 ~ 248.88 kg Height Adjustable Stand: 495.49 ~ 591.61 lbs, 224.93 ~ 268.56
Dimensions (W x D x H)	
21.5 System Dimensions (including Touch, Non-Touch)	Without Stand: 19.26 x 2.04 x 12.64 in, 489.1 x 51.9 x 321 mm Cantilever Stand: 19.26 x 5.9 x 14.35 in, 489.1 x 149.97 x 364.4 mm Height Adjustable Stand: 19.26 x 8.21 x 14.32 in, 489.1 x 208.47 x 363.69 mm
21.5 Shipping Dimensions (Boxed)	Without Stand: 24.88 x 7.17 x 18.31 in, 632 x 182 x 465 mm Cantilever Stand: 23.46 x 9.69 x 18.43 in, 596 x 246 x 468 mm Height Adjustable Stand: 23.46 x 9.69 x 18.43 in, 596 x 246 x 468 mm
21.5 Shipping Dimensions (Pallet) - Air Ship Container	Without Stand: 47.24 x 39.37 x 60.59 in, 1200 x 1000 x 1539 mm Cantilever Stand: 47.24 x 39.37 x 60.94 in, 1200 x 1000 x 1548 mm Height Adjustable Stand: 47.24 x 39.37 x 60.94 in, 1200 x 1000 x 1548 mm
21.5 Pallet Quantity (including Touch, Non-Touch)	Without Stand: 30 Cantilever Stand: 24 Height Adjustable Stand: 24



Technical Specifications – Miscellaneous Features

MISCELLANEOUS FEATURES

Management Features

- Advanced Configuration and Power Management Interface (ACPI). Allows the system to wake from a low power mode. Controls system power consumption, making it possible to place individual cards and peripherals in a low-power or powered-off state without affecting other elements of the system.
- Intel[®] Wired for Management support; industry wide initiative to make Intel[®] architecture based PCs, servers and mobile computers more inherently manageable out-of-the-box and over the network
- Dual State Power Button; acts as both an on/off button and a suspend-to-sleep button

Serviceability Features

- Dual colored power LED on front of computer to indicate either normal or fault condition
- Diagnostic LED Explanation Table:
 - Power LED will blink red 2 to 5 times, then blink white 2 or more times, then repeat (with beep tones for each blink initially):
 - 2 red + 2 white User must provide file for BIOS recovery (USB storage typically)
 - 2 red + 3 white User must enter a key sequence to proceed with recovery by policy
 - 2 red + 4 white BIOS recovery is in progress
 - 3 red + 2 white Memory could not be initialized
 - 3 red + 3 white Graphics adaptor could not be found
 - 3 red + 4 white Power supply failure / not connected
 - 3 red + 5 white Processor not installed
 - 3 red + 6 white Current processor does not support an enabled feature
 - 4 red + 2 white Processor has exceeded its temperature threshold / system thermal shutdown
 - 4 red + 3 white System internal temperature has exceeded its threshold
 - 5 red + 2 white System controller firmware is not valid
 - 5 red + 3 white System controller detected BIOS is not executing
 - 5 red + 4 white BIOS could not complete initialization / PCA failure
 - 5 red + 5 white System controller rebooted the system after a health or recovery timer triggered
- HP PC Hardware Diagnostics UEFI:
 - This utility enables hardware level testing outside the operating system on many components. The diagnostics can be invoked by pressing F2 at POST, and is available as a download from HP Support
- System/Emergency ROM
- Flash ROM
- CMOS Battery Holder for easy replacement
- Flash Recovery with Video Configuration Record Software5
- 5 Aux Power LED on System PCA
- Processor ZIF Socket for easy Upgrade
- Over-Temp Warning on Screen (Requires IM Agents)
- Clear Password Jumper
- DIMM Connectors for easy Upgrade
- Clear CMOS Button
- NIC LEDs (integrated) (Green & Amber)
- Dual Color Power and HD LED To Indicate Normal Operations and Fault Conditions
- Color coordinated cables and connectors
- Tool-less Hood Removal
- Front power switch
- System memory can be upgraded without removing the system board or any internal components
- Tool-less Hard Drive, CD & Diskette Removal (For MT, SFF, and DM only)
- Green Pull Tabs, and Quick Release Latches for easy Identification



Technical Specifications – Miscellaneous Features

Additional Features

Tower Orientation	Product can be oriented as either a desktop (horizontal) or a tower (vertical) for MT, SFF, and DM only
Drive Protection System	DPS Access through F10 Setup during Boot
	A diagnostic hard drive self- test. It scans critical physical components and every sector of the hard drive for physical faults and then reports any faults to the user
	Running independently of the operating system, it can be accessed through a Windows-based diagnostics utility or through the computer's setup procedure. It produces an evaluation on whether the hard drive is the source of the problem and needs to be replaced
	The system expands on the Self-Monitoring, Analysis, and Reporting Technology (SMART), a continuously running systems diagnostic that alerts the user to certain types of failures
SMART Technology (Self-Monitoring, Analysis and Reporting Technology)	Allows hard drives to monitor their own health and to raise flags if imminent failures were predicted
SMART I - Drive Failure Prediction	Predicts failures before they occur. Tracks fault prediction and failure indication parameters such as re-allocated sector count, spin retry count, calibration retry count
SMART II - Off-Line Data Collection	By avoiding actual hard drive failures, SMART hard drives act as "insurance" against unplanned user downtime and potential data loss from hard drive failure
SMART III - Off-Line Read Scanning with Defect Reallocation	IOEDC: I/O Error Detection Circuitry
SMART IV - End-to-End CRC for hard drives	Detects errors in Read/Write buffers on HDD cache RAM



After Market Options

AFTER MARKET OPTIONS

Graphics Solutions	DM	<u>SFF</u>	<u>MT</u>	<u>Ai0</u>	Part Number
AMD Radeon RX 550X 4GB Display Card		X			5LH79AA
AMD Radeon R7 430 2GB 2DP Card		X	X		5JW82AA
AMD Radeon R7 430 2GB DP+VGA Card		X	X		5JW81AA
NVIDIA® GeForce® GT 730 2GB DP DVI Card		X	X		Z9H51AA
HP DisplayPort To HDMI True 4k Adapter	X	X	X	Х	2JA63AA
HP DVI Cable Kit	X	X	X	Х	DC198A
HP HDMI Standard Cable Kit	X	X	X	Х	T6F94AA
HP DisplayPort Cable Kit	Х	X	X	Х	VN567AA
HP DisplayPort To VGA Adapter	X	X	X	Х	AS615AA
HP DisplayPort To DVI-D Adapter	X	X	X	Х	FH973AA
Desktop Mini Accessories	DM	<u>SFF</u>	<u>MT</u>	<u>Ai0</u>	Part Number
HP Desktop Mini G3 Port Cover Kit	X				1ZE52AA
HP G4 Mini 2.5-inch SATA Drive Bay Kit	X				3TK91AA
HP Desktop Mini LockBox V2	Х				3EJ57AA
HP Desktop Mini DVD-Writer ODD Expansion Module	V (Fither and)				K9Q83AA
HP Desktop Mini I/O Expansion Module	X (Either one)				K9Q84AA
HP Desktop Mini Security/Dual VESA Sleeve v2	X				2JA32AA
HP Desktop Mini Security/Dual VESA Sleeve v2 with Power Supply Holder	X				7DB36AA
HP B300 PC Mounting Bracket with Power Supply Holder	X				7DB37AA
HP Desktop Mini Vertical Chassis Stand	X				G1K23AA
HP DM VESA Power Supply Holder Kit v2	X				7DB38AA
Data Storage Drives	DM	<u>SFF</u>	<u>MT</u>	<u>Ai0</u>	Part Number
HP 256GB SATA TLC Non-SED Solid State Drive	X	X	X	X	P1N68AA
HP PCIe NVME TLC 256GB SSD M.2 Drive	X	X	X	X	1CA51AA
HP PCIe NVME TLC 512GB SSD M.2 Drive	X	X	X	X	X8U75AA
HP PCIe NVME TLC 512GB SSD PCIe Drive		X	X		Z4L70AA
HP 500GB 7200PRM SATA 6.0Gb/s 3.5" Hard Drive		X	X		QK554AA
HP 1TB 7200rpm SATA 6Gb/s 3.5" Hard Drive		X	X		QK555AA
HP SATA JB Drive			X		QS208AA
HP 9.5mm Slim Removable SATA 500GB		X	X		T7G14AA
HP 9.5mm G3 8/6/4 SFF G4 400 SFF/MT DVD Writer		X			1CA53AA
HP 9.5mm G3 800/600 Tower DVD-Writer			X		1CA52AA

After Market Options

Input Devices	<u>DM</u>	<u>SFF</u>	MT	<u>Ai0</u>	Part Number
HP USB Grey SmartCard CCID Keyboard (EMEA Only)		X	X		J7H70AA
HP USB Antimicrobial Business Slim Keyboard and Mouse (China Only)	X	X	X	X	Z9H50AA
HP USB Business Slim CCID SmartCard Keyboard	X	X	X	X	Z9H48AA
HP USB Business Slim (Grey) Keyboard (EMEA Only)	Х	X	X	X	Z9H49AA
HP USB Business Slim Keyboard	Х	Х	X	X	N3R87AA
HP USB Business Slim Keyboard and Mouse and Mousepad		X	X	X	T4E63AA
HP USB Collaboration Keyboard		X	X		Z9N38AA
HP USB Conferencing Keyboard	Х	X	X	X	K8P74AA
HP USB Keyboard	Х	X	X	X	QY776AA
HP USB Keyboard and Mouse Healthcare Edition	Х	X	X	X	1VD81AA
HP USB Premium Keyboard	Х	Х	X		Z9N40AA
HP USB PS/2 Washable Keyboard & Mouse	Х	X	X	X	BU207AA
HP Wireless Business Slim Keyboard and Mouse	Х	X	X	X	N3R88AA
HP Wireless Collaboration Keyboard		X	X		Z9N39AA
HP Wireless Premium Keyboard		X	X		Z9N41AA
HP PS/2 Business Slim Keyboard		X	X		N3R86AA
HP USB Grey v2 Mouse (EMEA only)	X	X	X	X	Z9H74AA
HP USB Premium Mouse	Х	X	X	X	1JR32AA
HP PS/2 Mouse		X	X		QY775AA
HP USB 1000dpi Laser Mouse	Х	Х	X	X	QY778AA
HP USB Mouse	Х	X	X	X	QY777AA
Communication Devices	<u>DM</u>	<u>SFF</u>	MT	<u>Ai0</u>	<u>Part Number</u>
Intel 9260 802.11ac non-vPro™ PCIe x1 Card		X	X		3TK89AA
Realtek 8822BE 802.11ac PCIe x1 Card		X	X		3TK90AA
System Memory	<u>DM</u>	<u>SFF</u>	<u>MT</u>	<u>Ai0</u>	Part Number
HP 4GB DDR4-2666 DIMM		X	X		3TK85AA
HP 8GB DDR4-2666 DIMM		X	X		3TK87AA
HP 16GB DDR4-2666 DIMM		X	X		3TK83AA
HP 4GB DDR4-2666 SODIMM	Х			X	3TK86AA
HP 8GB DDR4-2666 SODIMM	Х			X	3TK88AA
HP 16GB DDR4-2666 SODIMM	Х			X	3TK84AA



After Market Options

Multimedia Devices	DM	SFF	MT	<u>Ai0</u>	Part Number
HP Business Headset v2	X	X	X	X	T4E61AA
HP USB Business Speakers v2	X	X	X		N3R89AA
HP S101 Speaker Bar	X	X	X		5UU40AA
Г <u></u>		<u> </u>	1	1	
Security Devices	DM	<u>SFF</u>	<u>MT</u>	<u>AiO</u>	Part Number
HP Business PC Security Lock v3 Kit		X	X		3XJ17AA
HP Dual Head Keyed Cable Lock	X	X	X		T1A64AA
HP Keyed Cable Lock 10mm	Х	X	X	X	T1A62AA
HP Master Keyed Cable Lock 10mm	X	X	X	X	T1A63AA
Stands and Accessories	DM	CEE	мт	A:0	Part Number
	<u>DM</u>	<u>SFF</u>	<u>MT</u>	<u>AiO</u>	
HP B300 PC Mounting Bracket	X]	1]	2DW53AA
HP B500 PC Mounting Bracket	X		1	<u> </u>	2DW52AA
HP Quick Release Bracket 2	X			X	6KD15AA
HP Single Monitor Arm	<u> </u>			X	BT861AA
HP ProOne 600/400 G4 VESA Plate				X	4CX33AA
HP ProOne G4 Height Adjustable Stand				X	4CX34AA
I/O Devices	<u>DM</u>	<u>SFF</u>	<u>MT</u>	<u>AiO</u>	Part Number
HP DisplayPort Port Flex IO	X	X	X		3TK72AA
HP HDMI Port Flex IO (400/600/800)	X	X	X		3TK74AA
HP Type-C USB 3.1 Gen2 Port Flex IO	X	X	X		3TK78AA
HP Type C USB 3.1 Gen2 Port Flex IO with 100W PD	X				6VF54AA
HP VGA Port Flex IO	X	X	X		3TK80AA
HP Serial Port Flex IO					3TK76AA
HP Internal Serial Port (600/705/800)		X	X		3TK82AA
HP PCIe x1 Parallel Port Card		X	X		N1M40AA

NOTE: For more detail on HP I/O Devices please refer to the HP FLEX IO Option Cards QuickSpecs. URL is: http://h20195.www2.hp.com/v2/GetDocument.aspx?docname=c06042607

Intel Optane Memory	DM	<u>SFF</u>	<u>MT</u>	<u>Ai0</u>	<u>Part Number</u>
Intel Optane Memory 16GB (Cache)	X	X	X	X	1WV97AA

Change Log

© Copyright 2020 HP Development Company, L.P. All rights reserved.

The information contained herein is subject to change without notice. The only warranties for HP products are set forth in the express limited warranty statements accompanying such products. Nothing herein should be construed as constituting an additional warranty. HP shall not be liable for technical or editorial errors or omissions contained herein. Microsoft and Windows are registered trademarks or trademarks of Microsoft Corporation in the U.S. and/or other countries. Intel, Celeron, Core, Pentium are registered trademarks of Intel Corporation or its subsidiaries in the U.S. and/or other countries. Bluetooth[®] is a trademark of its proprietor, used by HP, Inc. under license. USB Type-C[™] and USB-C[™] are trademarks of USB Implementers Forum. NVIDIA, GeForce and NVS are trademarks and/or registered trademarks of NVIDIA Corporation in the U.S. and other countries. AMD and Radeon are trademarks of Advanced Micro Devices, Inc. ENERGY STAR is a registered trademark owned by the U.S. Environmental Protection Agency. DisplayPort[™] and the DisplayPort[™] logo are trademarks owned by the Video Electronics Standards Association (VESA[®]) in the United States and other countries.

Date	Version History	Action	Description of Change
July 11, 2019	From v1 to v2	Update	Environmental tables for AiO/DM/MT update
July 17, 2019	From v2 to v3	Update	Intel® Core™ i5-9500 Processor removed from DM
July 30, 2019	From v3 to v4	Update	Trusted Platform Module (TPM) reference updated @ Security section
August 16, 2019	From v4 to v5	Update	Cable lock slot updated to Standard cable losck slot @ Call outs images Note added in AMO @ I/O devices section
August 19, 2019	From v5 to v6	Update	Bays specs, and references updated Disclaimer added to SFF call outs back image
September 4, 2019	From v6 to v7	Update	Intel® Core™ i5-8500T Processor added to DM
September 9, 2019	From v7 to v8	Update	Radeon 530 updated to Radeon 535 @ Graphics
October 25, 2019	From v8 to v9	Update	EPEAT references updated and RX 550X checked for 600 MT
November 5, 2019	From v9 to v10	Update	Power Factor added to Power supply section.
November 20, 2019	From v10 to v11	Update	HP S101 speaker added to AMO and AMD Radeon 520 1GB DP/VGA added to Graphics / 256 GB M.2 2280 PCIe NVMe SSD added to Storage
November 26, 2019	From v11 to v12	Update	AMD Radeon RX 550X 4GB Display Card set for SFF only in AMo
February 19, 2020	From v12 to v13	Update	Drivelock note and disclaimer added
March 3, 2020	From v13 to v14	Update	Core i5-9400, Core i5-9400T, Core i5-8400, Core i5-8400T processors, and "Removable" in Storage section added.
April 14, 2020	From v14 to v15	Update	Chassis dimensions format corrected.