SAMSUNG Galaxy Watch3

Package content

- · Galaxy Watch3
- Wireless charger
- · Quick start guide
- · Terms and Conditions

Get to know your product

Visit Samsung.com/us/support or download the Samsung Members app

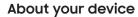
Play Store Members

Contact us

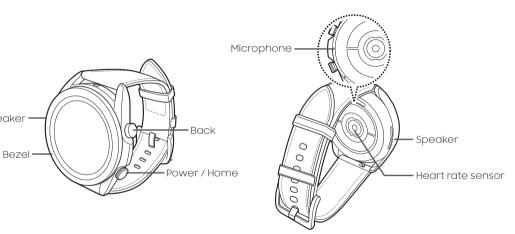
Get Support

Call 1.800.SAMSUNG

Service locations Samsung.com/us/support/service/ locations



Speaker





Quick

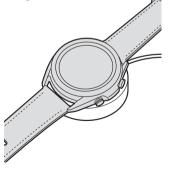
Guide

Start

Charging the battery

Before using the Galaxy Watch3 for the first time, you must charge the battery.

To charge, place the Galaxy Watch3 on the wireless charger.



Connect

Visit Galaxy Apps, Google Play Store or the App Store to install the Galaxy Wearable app to connect your watch and smartphone.

Activate

The Galaxy Watch3 (R845 and R855) are 4G LTE-enabled. Get texts, alerts, make and receive calls, even when you leave your phone behind.

Consult your service provider for more information about activation.

Navigate

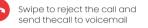
Swipe the screen to:

- View notifications and widgets
- View the Quick Panel
- Navigate screens
- View additional apps
- Drag the touch bezel around the edge of the display to scroll



Tap to make a call

Swipe to answer



Swipe up to open Send messages to send the call to voicemail and respond with a preloaded or customized message

4G LTE standalone connectivity is only available on Samsung Galaxy Watch LTE versions. Standalone voice calling on LTE version requires initial pairing with eligible smartphone and separate qualifying wireless plan. Your carrier may not support standalone voice calling, or support may be available in certain areas. Please check with your carrier for more information. Standalone functionality limited if paired phone is not powered on or connected to a wireless network. If connected to anetwork and in Stand-alone mode, the signal strength will display.

Customize

Touch and hold the watch face and select a preloaded watch face or download a new one.

Tap **Customize** to create custom watch face or download additional watch faces by swiping to the last screen and tapping Galaxy Store.

©2020 Samsung Electronics America, Inc. Samsung and Samsung Galaxy Watch are trademarks of Samsung Electronics Co., Ltd. Google Play Store is a trademark of Google LLC. Other company names, product names and marks are the property of their respective owners. Screen images simulated. Appearance of devices may vary.