SAMSUNG Galaxy S20 5G w **xfinity** môbile

Quick Reference Guide

Getting started

This guide provides you with the information you need to get started.

 Before turning on your phone, visit xfinitymobile.com/activate. Log in to start the activation process.

Access account information

- The Xfinity Mobile app (a) is preloaded on your phone. Consider it your control center to track your usage, manage your account and more.
- From the Home screen swipe up to access apps, tap Search phone, and enter Xfinity Mobile to find the Xfinity Mobile app (6).

Access voicemail

 Tap Voicemail and follow the on-screen instructions to setup your voice mailbox.

Samsung Care

Samsung Premium Care

Pick the time and place and a team member will meet you to set up, troubleshoot, repair, or replace your product.

Visit Samsung.com/us/support/premium-care to enroll.

Get to know your product

Visit Samsung.com/us/support or download the **Samsung Members** app







Contact us

Questions?

Visit us.community.samsung.com

Get Support

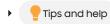
Call 1.800.SAMSUNG

Service locations

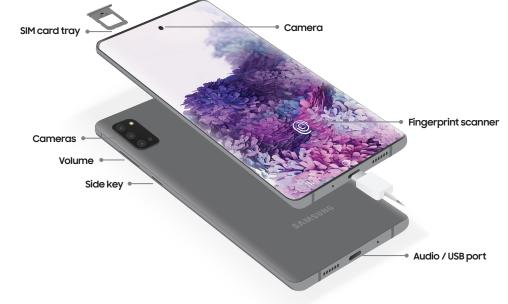
Find a service location near you at Samsung.com/us/support/service/locations

Learn more





About your phone



Samsung account

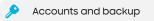
Get the most out of your phone, by setting up your Samsung account.

You can sign in to an existing Samsung account, create an account, or sign up with an existing Google account.

Once your account is setup, you can

- Use Samsung Pay
- Set up repairs
- Back up your phone
- Restore your phone and more















Samsung account

For more information Samsung.com/us/support/account

Switching made simple

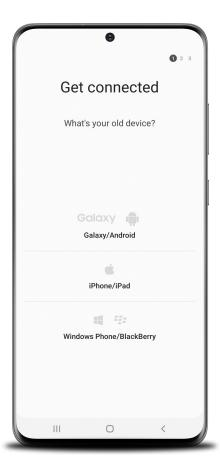
Whether you are coming from an iOS or Android platform, you can easily transfer your data with Smart Switch.

Back up your old phone

Backup your old phone using your favorite back up app.

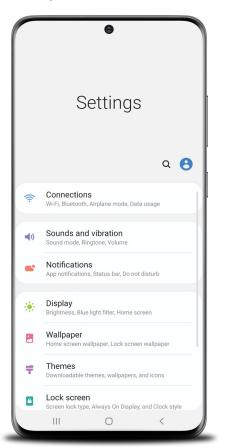
Samsung Smart Switch

- From your new Galaxy device, tap Settings > Accounts and backup > Smart Switch.
- 2. Tap Receive data.
- 3. Select your old device type.
- Tap Cable (Android) or Wireless (Android and iOS) and follow the prompts to connect your phones.



Customize

Tap Settings to personalize your phone.



Essential apps

Samsung Pay

Introducing a better way to pay.

Samsung Pass

Say goodbye to forgotten passwords.

Google Duo

Simple, high quality video calling for smartphones, tablets, computers and smart displays.

Google Photos

Store and back up your photos and videos automatically to your Google Account with Google Photos™.

▲ Google Drive

Store, share and access your files from any device.

For more information

Google Duo: duo.google.com Google Photos: support.google.com/photos Google Drive: support.google.com/drive



Need Help?
Visit xfinitymobile.com/support

©2020 Samsung Electronics Company, Ltd.
Samsung, Galaxy S and Samsung Pay, are
trademarks of Samsung Electronics Co., Ltd.
Google, Android, Google Play and other marks
are trademarks of Google LLC. Screen images
simulated. Appearance of device may vary.
Images shown are for reference only.

@2020 Comcast. All rights reserved. The Xfinity Mobile logo and ("O") logo are trademarks of Comcast Corporation or its subsidiaries.

For more information
Samsung.com/us/smart-switch