# SAMSUNG Galaxy A51 A71 5G w

# Quick Reference Guide

# Manage your account



# My Verizon Mobile app

Manage your account, track your usage, edit account information, pay your bill and more.



#### International travel

For features and rates when outside the US, visit:

Verizonwireless.com/solutions-andservices/international-travel/



#### Customer service

Call 800.922.0204

Twitter @VZWSupport



Download a User Guide from Verizonwireless.com/support

# Samsung Care

## Samsung Premium Care

Pick the time and place and a team member will meet you to set up, troubleshoot, repair, or replace your product.

Visit Samsung.com/us/support/premium-care to enroll.

### Get to know your product

Visit Samsung.com/us/support or download the Samsung Members app







#### Contact us

Questions?

Visit us.community.samsung.com

Get Support

Call 1.800.SAMSUNG

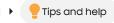
Service locations

Find a service location near you at Samsung.com/us/support/service/locations

#### Learn more



Settings



# **About your phone**





A71 5G

# Samsung account

Get the most out of your phone, by setting up your Samsung account.

You can sign in to an existing Samsung account, create an account, or sign up with an existing Google account.

Once your account is setup, you can

- Use Samsung Pay
- Schedule repairs
- Back up your phone
- Restore your phone and more



Accounts and backup



Add account

Samsung account

# Switching made simple

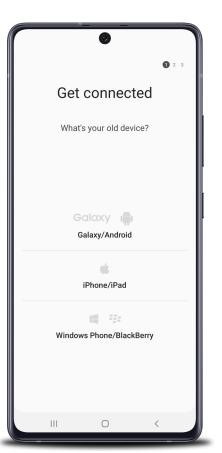
Whether you are coming from an iOS or Android platform, you can easily transfer your data with Smart Switch.

### Back up your old phone

Back up your old phone using your favorite back up app.

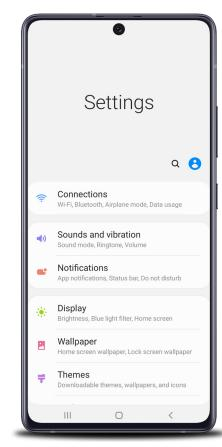
#### Samsung Smart Switch

- 1. From your new Galaxy device, tap Settings > Accounts and backup > Smart Switch.
- 2. Tap Receive data
- 3. Select your old device type.
- 4. Tap Cable (Android) or Wireless (Android and iOS) and follow the prompts to connect your phones.

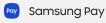


## Customize

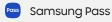
Tap Settings to personalize your phone.



# **Essential apps**



Introducing a better way to pay.



Say goodbye to forgotten passwords.



Simple, high quality video calling for smartphones, tablets, computers and smart displays.

## Google Photos

Store and back up your photos and videos automatically to your Google Account with Google Photos™.

## Google Drive

Store, share and access your files from any device.

#### For more information

Google Duo: duo.google.com Google Photos: support.google.com/photos Google Drive: support.google.com/drive

# Additional information

## Your wireless device and third-party services

Verizon Wireless is the mobile carrier associated with this wireless device, but many services and features offered through this device are provided by or in conjunction with third parties. Verizon Wireless is not responsible for your use of this device or any non-Verizon Wireless applications, services and products, including any personal information you choose to use, submit or share with others. Specific third-party terms and conditions, terms of use and privacy policies apply. Please review carefully all applicable terms, conditions and policies prior to using this wireless device and any associated application, product or service.

#### Hearing aid compatibility information

This phone has been tested and rated for use with hearing aids for some of the wireless technologies that it uses. However, there may be some newer technologies that have not been tested yet for use with hearing aids. It is important to try the different features of this phone thoroughly and in different locations, using your hearing aid or cochlear implant, to determine if you hear any interfering noise. Ask your service provider or the manufacturer of this phone for information on hearing aid compatibility. If you have questions about return or exchange policies, ask your service provider or phone retailer.

©2020 Samsuna Electronics America, Inc. Samsuna and Galaxy A are both trademarks of Samsuna Electronics Co., Ltd. Android, Google, Google Play, and other marks are trademarks of Google LLC. Other company and product names mentioned herein may be trademarks of their respective owners. Screen images simulated. Appearance of phone may vary. Images shown are for reference only.

#### For more information

Samsung.com/us/support/account

#### For more information

Samsung.com/us/smart-switch